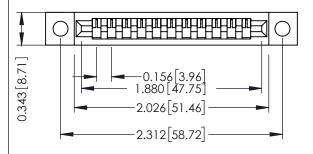
Mounting Option
.128 (3.25) Dia. Mounting Holes

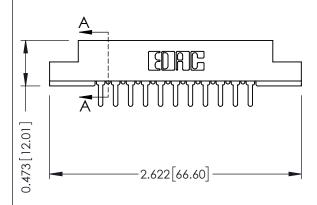
**Contact Detail** 

PC Tail .046x.013(1.17x0.33) - Tail LG=.213(5.41) .156 [3.96] Contact Spacing x .200 [5.08] Row Spacing THIS IS A C.A.D. GENERATED DRAWING DO NOT MAKE MANUAL REVISIONS TO MASTER.



ORIGINAL (1

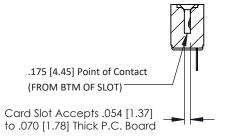




## **See Accompanying Pages for:**

- Contact Bend Details
- Mounting Options

## SECTION A-A



307 / 357 Card Edge Connector			
Part Number: 307-011-425-102			
	EDAC INC	THESE DRAWINGS AND SPECIFICATIONS	
	TORONTO, ONTARIO	ARE THE PROPERTY OF EDAC INC.,AND SHALL NOT BE REPRODUCED,OR COPIED	
	CANADA	OR USED AS THE BASIS FOR THE MANUFACTURE OR SALE OF APPARATUS	
YOUR CONNECTION TO QUALITY & SERVICE		WITHOUT WRITTEN PERMISSION.	

ACAD REFERENCE NO.	307 ENG MASTER
DRAWN: J.LEE	DATE: AUG. 11/09
CHECKED:	DATE:
SCALE: NTS	SHEET 1 OF 3
DRAWING NUMBER	ISSUE
307 Assembly	1



