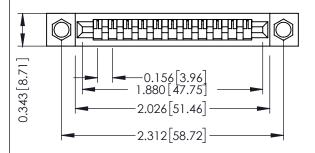
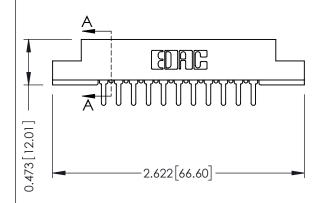
Mounting Option .156 (3.96) Dia. Mounting Holes **Contact Detail**

PC Tail .046x.013(1.17x0.33) - Tail LG=.213(5.41) .156 [3.96] Contact Spacing x .200 [5.08] Row Spacing THIS IS A C.A.D. GENERATED DRAWING DO NOT MAKE MANUAL REVISIONS TO MASTER.

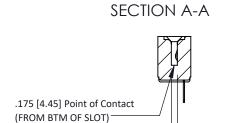
ISSUE NUMBER ORIGINAL





See Accompanying Pages for:

- **Contact Bend Details**
- **Mounting Options**



Card Slot Accepts .054 [1.37] to .070 [1.78] Thick P.C. Board

307 / 357 Card Edge Connector Part Number: 357-011-425-104



EDAC INC TORONTO, ONTARIO CANADA

THESE DRAWINGS AND SPECIFICATIONS ARE THE PROPERTY OF EDAC INC.,AND SHALL NOT BE REPRODUCED, OR COPIED OR USED AS THE BASIS FOR THE MANUFACTURE OR SALE OF APPARATUS WITHOUT WRITTEN PERMISSION.

ACAD REFERENCE NO. 307 ENG MASTER DRAWN: J.LEE DATE: AUG. 11/09 CHECKED: DATE: OF 3 SCALE: NTS SHEET DRAWING NUMBER **ISSUE** 307 Assembly



