	A Product Line Diodes Incorporat	of R	PERICOM			
SPECIFICATI	ION FOF	? A	PPROVAL			
CUSTOMER						
NOMINAL FREQUENCY		25.000000 MHz				
PRODUCT TYPE	TYPE FL 3.	TYPE FL 3.2x2.5 SEAM SEALED CRYSTAL				
SPEC. NO. (P/N)		FL2500028				
CUSTOMER P/N						
ISSUE DATE		February 6, 2018				
VERSION		F				
APPROVED	PREPARED)	QA			
Brenda	kell.	1	Dony Yang			
Diodes Incorporated No.2, Ziqiang 5th Rd., Zhongli Indust Zhongli Dist., Taoyuan City 32063, Ta TEL: 886-3-451-8888 FAX: 886-3-461-3865 https://www.diodes.com		*HF-H	ree S Compliant Halogen Free CH Compliant			

FL2500028

VER. F 6-Feb-18

VERSION HISTORY

Version No.	Version Date	Description	Notes
А	Jan.8,2008	Initial Release	
В	Sep.12,2008	Revise Format	
С	Feb.23,2009	Update format	
D	Jul.5,2010	Change Logo	
E	Feb.14,2011	Revised format	
F	Feb.6,2018	Updated logo	



FL2500028

VER. F 6-Feb-18

ELECTRICAL SPECIFICATIONS

Item	Symbol	Specifications	Units	Notes
Nominal Frequency	Fn	25.000000	MHz	
Mode of Oscillation	MO	AT Cut-Fundamental		
Calibration Load Capacitance	CL	20	pF	
Calibration Tolerance	FL	±30	ppm	at 25℃±3℃
Operating Temperature Range	TR	-20 to +70	C	
Frequency Stability (Frequency Deviation over the Operating Temperature Range)	F/T	±30	ppm	Reference to the Frequency at 25℃
Operating Drive Level		10	μW	
Equivalent Series Resistance	ESR	50	Ω	Max
Shunt Capacitance	C0	5	pF	Max
Aging at 25℃		±3	ppm	Max, 1st year
Storage Temperature		-55 to +125	C	
Insulation Resistance		500	MΩ	Min

₩ This product doesn't include harmful substance that stipulated by SONY SS-00259 Level 1 and S-AT2-001 Level 1 standard. RoHS Compliant (Pb - Free).



FL2500028

VER. F 6-Feb-18

Time

60~120 Sec 60~150 Sec

10 Sec

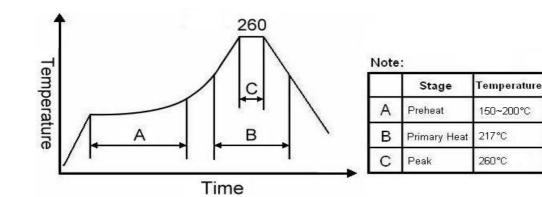
RELIABILITY SPECIFICATIONS

MECHANICAL AND ENVIRONMENTAL RATINGS:

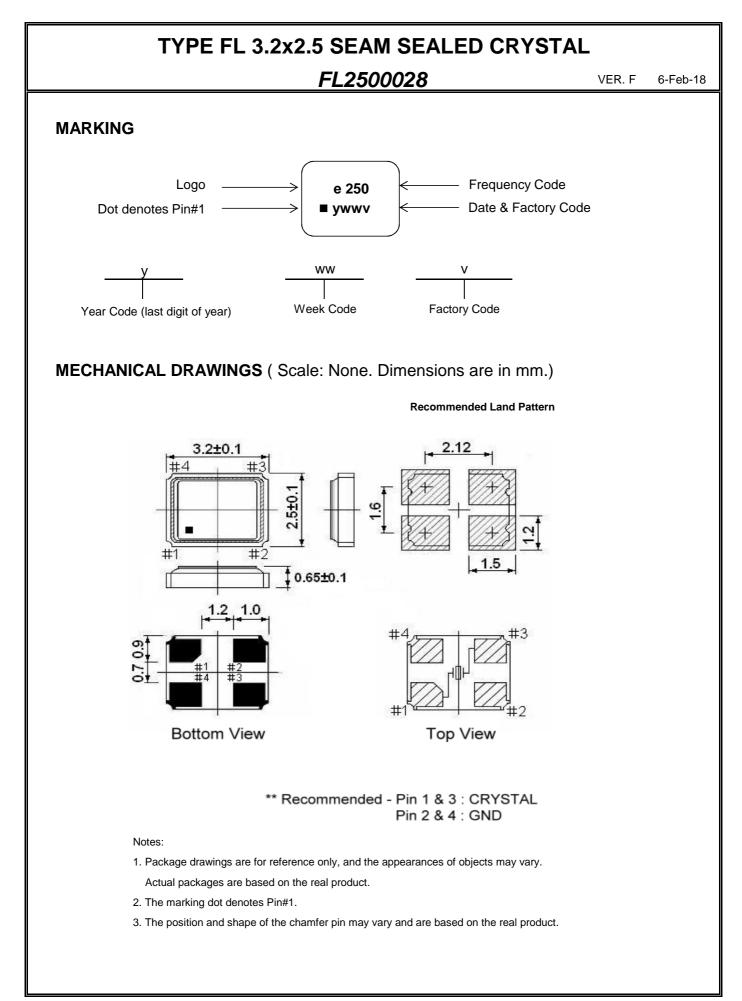
- a) FINE LEAK TEST: JESD22-A109 (Condition 1A)
- b) GROSS LEAK TEST: JESD22-A109 (Condition C)
- c) MOISTURE RESISTANCE: JESD22-A113
- d) SHOCK: JESD22-B104 (Condition B)
- e) SOLDERABILITY : (RoHS version): J-STD-002
- f) VIBRATION: JESD22-B103
- g) SOLVENT RESISTANCE: JESD22-B107
- h) RESISTANCE TO SOLDERING HEAT (RoHS version): J-STD-020D Table 5.2 Pb free devices (3 cycles max)

SUGGESTED IR REFLOW PROFILE

*As per IPC-JEDEC J-STD-020D





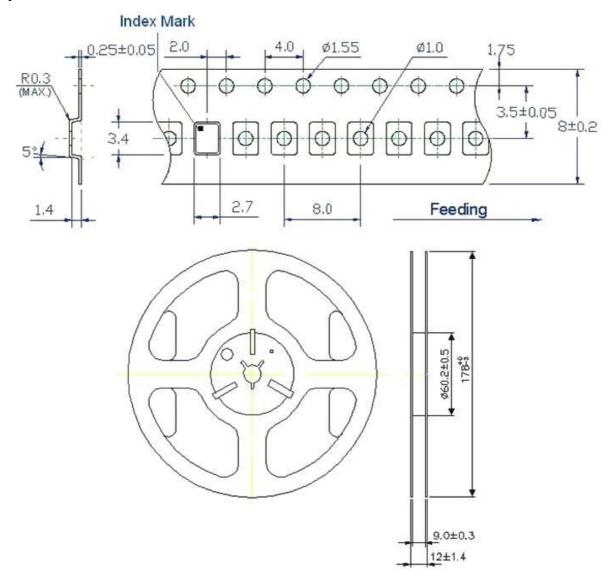




FL2500028

VER. F 6-Feb-18

Tape & Reel



- 1. 230mm minimum leafer which consist of carrier and/or tape followed by a minimum of 160mm of empty carrier tape sealed with cover tape.
- 2. 160mm minimum trailer of empty carrier tape sealed with cover tape.



