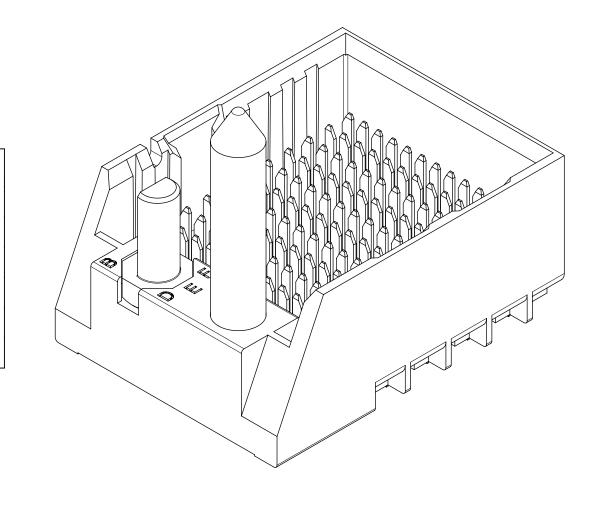


12 11 10

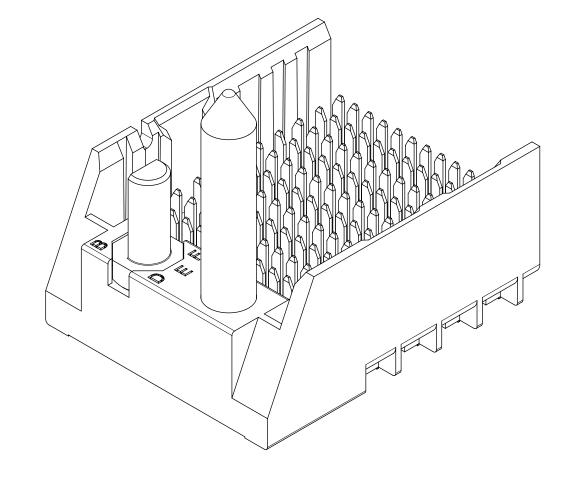
PART NUMBER CHART

MATERIAL NUMBER	# OF COLUMNS	# OF DIFF PAIR	DIM "A"	DIM "B"	
170335-73**	6	24	19.3	9.50	
170335-78**	8	32	23.1	13.30	GUIDE LEFT
170335-71**	10	40	26.9	17.10	END WALL
170335-72**	12	48	30.7	20.90	OPTION
170335-74**	14	56	34.5	24.70	
170335-76**	16	64	38.3	28.50	



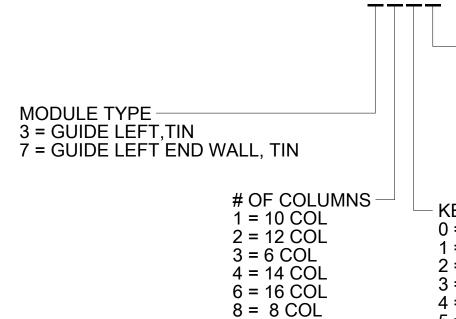
GUIDE LEFT END WALL OPTION

MATERIAL NUM	BER # OF COLUMNS	# OF DIFF PAIR	DIM "A"	DIM "B"	
170335-33**	6	24	17.9	9.50	
170335-38**	8	32	21.7	13.30	GUIDE LEFT
170335-31**	10	40	25.5	17.10	OPEN WALL
170335-32**	12	48	29.3	20.90	OPTION
170335-34**	14	56	33.1	24.70	
170335-36**	16	64	36.9	28.50	



GUIDE LEFT OPEN WALL OPTION

PART NUMBER LOGIC 170335-****

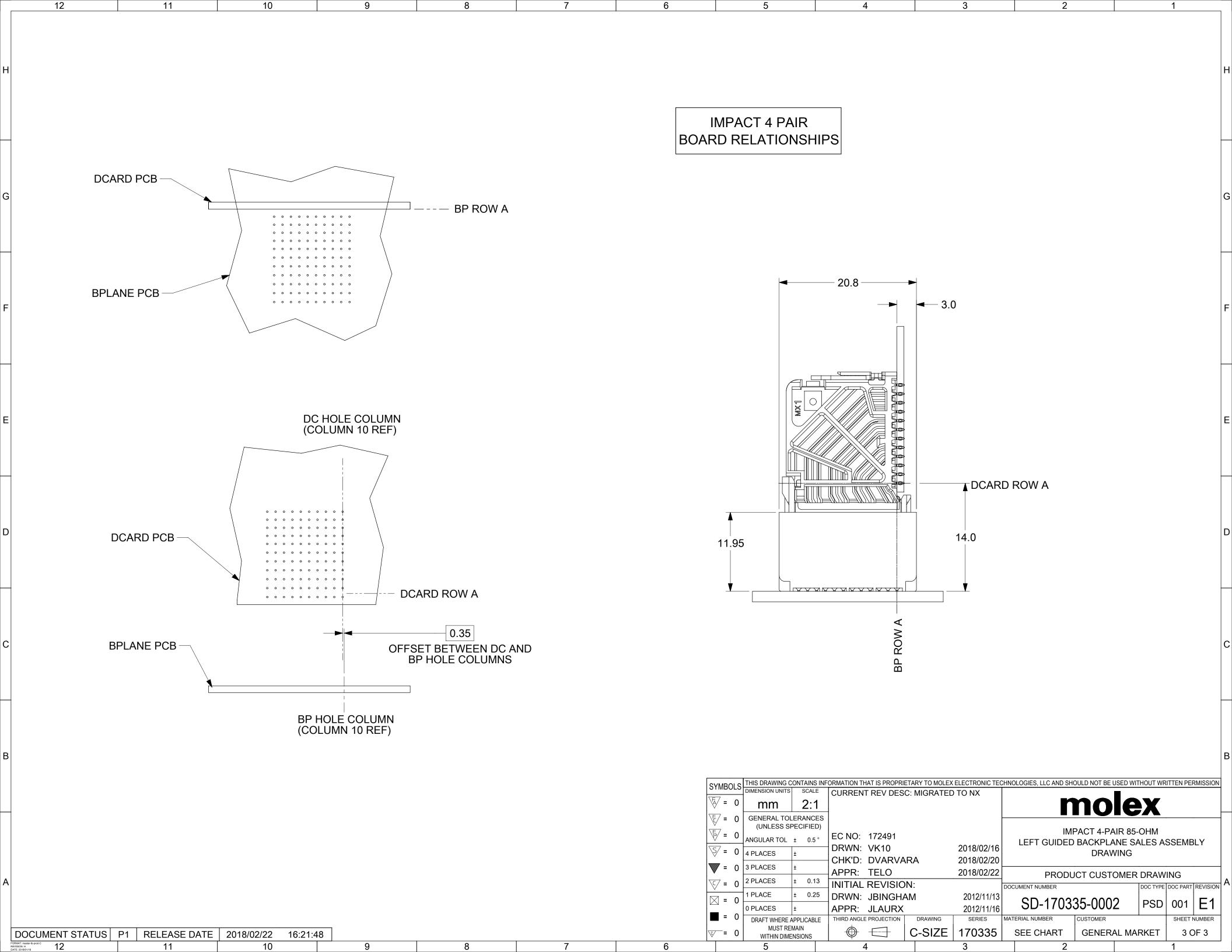



10

| DOCUMENT STATUS | P1 | RELEASE DATE | 2018/02/22 16:21:48

PIN LENGTH (P) 3 = 4.50 (SHORT COMPLIANT, 0.46±0.05 PTH) 4 = 4.90 (SHORT COMPLIANT, 0.46±0.05 PTH) 5 = 5.50 (SHORT COMPLIANT, 0.46±0.05 PTH) 6 = 4.50 (MICRO COMPLIANT, 0.39 ± 0.05 PTH) 7 = 4.90 (MICRO COMPLIANT, 0.39±0.05 PTH) 8 = 5.50 (MICRO COMPLIANT, 0.39±0.05 PTH) KEY ORIENTATION 0 = NO KEY1 = A2 = B3 = C4 = D5 = E 6 = F7 = G8 = H

SYMBOLS	DIMENSION UNITS	SCALE	CURREN	T REV DESC	C: MIGRATED	O TO NX							
= 0	mm	4:1						n	no	le	X		
E 0	GENERAL TOI (UNLESS SI		;						;				
₹ = 0	ANGULAR TOL	,	EC NO:					IMI LEFT GUIDED	PACT 4-PA BACKPLA		_	SSEMB	LY
<u></u> = 0	4 PLACES	±		DRWN: VK10 2018/02/16 CHK'D: DVARVARA 2018/02/20				DRAWING					
= 0	3 PLACES	±	ļ -	APPR: TELO 2018/02/22				PRODUCT CUSTOMER DRAWING				ING	
	2 PLACES	± 0.13	INITIAL	REVISIO	N:	,			DOC TYPE		REVISIO		
× = 0	1 PLACE	± 0.25	DRWN:	JBINGHA	Μ	2012/11/13							
_	0 PLACES	±	APPR:	JLAURX		2012/11/16		2D-1103	3 3- 000	_	PSD	001	E1
= 0	DRAFT WHERE	APPLICABLE	THIRD ANGL	THIRD ANGLE PROJECTION DRAWING		SERIES	MATE	MATERIAL NUMBER CUSTOMER		_	SHEET		NUMBER
= 0	MUST RE WITHIN DIME				C-SIZE	170335	S	SEE CHART	Γ GENERAL MARKET		2 C)F 3	
	5			1		2		2				4	





PTH Ø	DIM "B"	DIM "A" MAX	# OF DIFF PAIR	# OF COLUMNS	MATERIAL NUMBER
	9.50	19.00	24	6	170340-3*06
	13.30	22.80	32	8	170340-3*08
0.46	17.10	26.60	40	10	170340-3*10
±0.05	20.90	30.40	48	12	170340-3*12
	24.70	34.20	56	14	170340-3*14
	28.50	38.00	64	16	170340-3*16
	9.50	19.00	24	6	170340-3*36
	13.30	22.80	32	8	170340-3*38
0.39	17.10	26.60	40	10	170340-3*20
±0.05	20.90	30.40	48	12	170340-3*22
	24.70	34.20	56	14	170340-3*24
	28.50	38.00	64	16	170340-3*26

9

8

7

6

5

12

11

 DOCUMENT STATUS
 P1
 RELEASE DATE
 2019/02/20
 10:38:01

 FORMAT: master-tb-prod-C RCVISION: HI
 12
 11
 10

10

170340-****

3

2

1

4

OF COLUMNS MODULE AND TAIL PLATING TYPE -06 = 6 COL 0.46 PTH 3 = LEFT GUIDED LEAD-FREE 08 = 8 COL 0.46 PTH 10 = 10 COL 0.46 PTH 12 = 12 COL 0.46 PTH 14 = 14 COL 0.46 PTH POLARIZATION KEY ORIENTATION -16 = 16 COL 0.46 PTH 0 = NO KEY 20 = 10 COL 0.39 PTH 1 = A 5 = E 22 = 12 COL 0.39 PTH 2 = B6 = F 24 = 14 COL 0.39 PTH 3 = C7 = G 26 = 16 COL 0.39 PTH 4 = D 8 = H 36 = 6 COL 0.39 PTH 38 = 8 COL 0.39 PTH

	THIS DRAWING CONTA	INS INF	ORMATION T	HAT IS PROPRI	ETARY TO MOLEX	ELECTRONIC TEC	CHNOL	OGIES, LLC AND SHO	OULD NOT BE U	JSED WIT	HOUT WR	ITTEN PEF	RMISSION
		TS	CURREN	IT REV DES	C: MIGRATED	TO NX		n	no	le	X		
	GENERAL TOLERAI (UNLESS SPECIF ANGULAR TOL ±	EC NO: 612222 DRWN: AAPPARAOTHAK 2018/11/08					IMPACT 4-PAIR 85-OHM DAUGHTERCARD SIGNAL GUIDE LEET SALES						
	4 PLACES ± 3 PLACES ±		ł	TMARRI BOKOK	AOTIAR	DRAWING PRODUCT CUSTOMER DRAWING							
	1 PLACE ±	0.13	DRWN:	INITIAL REVISION: DRWN: TELO 2010/05/12				DOCUMENT NUMBER SD-170340-0002			DOC TYPE PSD	DOC PART	REVISION B5
			APPR: THIRD ANGL	TELO E PROJECTION	DRAWING C-SIZE	2011/01/25 SERIES 170340	MATE	RIAL NUMBER SEE CHART	CUSTOMER GENERA			SHEET N	NUMBER OF 2
_	5			4		3		2				1	