Mounting Option 01-No Mounting Lugs

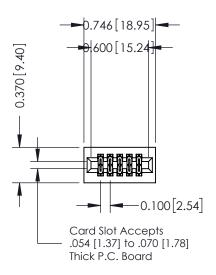
Contact Detail

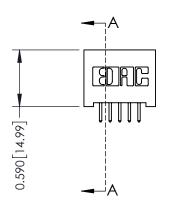
521-P.C. Tail .025 Sq.(0.64 Sq.) - Tail LG=.160(4.06) .100 [2.54] Contact Spacing x .200 [5.08] Row Spacing THIS IS A C.A.D. GENERATED DRAWING DO NOT MAKE MANUAL REVISIONS TO MASTER.

ER.

ISSUE NUMBER

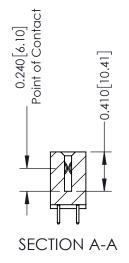
ORIGINAL





See Accompanying Pages for:

- Contact Bend Details
- Mounting Options



| 342 / 392 Card Edge Connector Part Number: 342-010-521-201 | | ACAD REFERENCE NO. 342 ENG MASTER | | | | |
|---|---|-----------------------------------|--------------|---------|-----------|--|
| | | DRAWN: | J.LEE | DATE: O | CT. 06/09 | |
| | | CHECKE | D: | DATE: | | |
| EDAC INC | THESE DRAWINGS AND SPECIFICATIONS | SCALE: | NTS | SHEET | 1 OF 3 | |
| I | ARE THE PROPERTY OF EDAC INC.,AND SHALL NOT BE REPRODUCED,OR COPIED OR USED AS THE BASIS FOR THE MANUFACTURE OR SALE OF APPARATUS WITHOUT WRITTEN PERMISSION. | DRAWING | NUMBER | | ISSUE | |
| | | 3 | 342 Assembly | | 1 | |

THIS IS A C.A.D. GENERATED DRAWING DO NOT MAKE MANUAL REVISIONS TO MASTER. ISSUE NUMBER

ORIGINAL

1



| 342 / 392 Series Card Edge Connector Contact Bend Detail | | ACAD REFERENCE NO. 342 ENG MASTER | | | | |
|---|---|-----------------------------------|-------------|------------------|--------|--|
| | | DRAWN: | J.LEE | DATE: OCT. 06/09 | | |
| | | CHECKED: | | DATE: | | |
| TORONTO, ONTARIO | THESE DRAWINGS AND SPECIFICATIONS ARE THE PROPERTY OF EDAC INC.,AND SHALL NOT BE REPRODUCED,OR COPIED OR USED AS THE BASIS FOR THE MANUFACTURE OR SALE OF APPARATUS WITHOUT WRITTEN PERMISSION. | SCALE: | NTS | SHEET : | 2 OF 3 | |
| | | DRAWING | NUMBER | | ISSUE | |
| YOUR CONNECTION TO QUALITY & SERVICE | | 3 | 42 Assembly | | 1 | |

THIS IS A C.A.D. GENERATED DRAWING DO NOT MAKE MANUAL REVISIONS TO MASTER



ISSUE NUMBER

ORIGINAL

1



| 342 / 392 Card Edge Connector Mounting Options | | ACAD REFERENCE NO. 342 ENG MASTER | | | | |
|---|---|-----------------------------------|-------------------------|--------|--|--|
| | | DRAWN: J.LEE | DATE: OCT. 06/09 | | | |
| | | CHECKED: | DATE: | | | |
| | THESE DRAWINGS AND SPECIFICATIONS ARE THE PROPERTY OF EDAC INC.,AND SHALL NOT BE REPRODUCED,OR COPIED OR USED AS THE BASIS FOR THE MANUFACTURE OR SALE OF APPARATUS WITHOUT WRITTEN PERMISSION. | SCALE: NTS | SHEET : | 3 OF 3 | | |
| | | DRAWING NUMBER | • | ISSUE | | |
| | | 342 Assembly | | 1 | | |