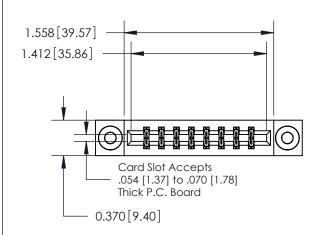
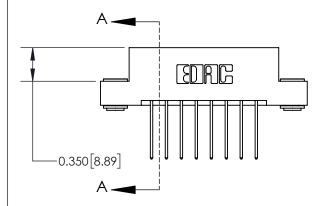
**Mounting Option** 

03-.116 (2.95) I.D. Floating Eyelets

## **Contact Detail**

540-Wire Wrap .025 Sq.(0.64 Sq.) - Tail LG=.560(14.22) .156 [3.96] Contact Spacing x .200 [5.08] Row Spacing





**See Accompanying Page for:** 

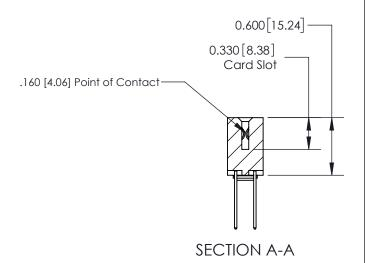
**Contact Bend Details** 

THIS IS A C.A.D. GENERATED DRAWING DO NOT MAKE MANUAL REVISIONS TO MASTER.



ISSUE NUMBER ORIGINAL

1



837/887 Series High Temp Card Edge Connector
Part Number: 837-016-540-203



**EDAC INC** TORONTO, ONTARIO CANADA

THESE DRAWINGS AND SPECIFICATIONS ARE THE PROPERTY OF EDAC INC., AND SHALL NOT BE REPRODUCED, OR COPIED OR USED AS THE BASIS FOR THE MANUFACTURE OR SALE OF APPARATUS WITHOUT WRITTEN PERMISSION.

ACAD REFERENCE NO. 837 ENG MASTER			
DRAWN: J.LEE	DATE: OCT. 06/09		
CHECKED:	DATE:		
SCALE: NTS	SHEET 1 OF 2		
DRAWING NUMBER	ISSUE		
837 Assembly	1		



ISSUE NUMBER

ORIGINAL

1



837/887 Series High Temp Card Edge Connector Contact Bend Detail		ACAD REFERENCE NO.	837 ENG MASTER	
		DRAWN: J.LEE	DATE: OCT. 06/09	
		CHECKED:	DATE:	
EDAC INC	THESE DRAWINGS AND SPECIFICATIONS ARE THE PROPERTY OF EDAC INC.,AND SHALL NOT BE REPRODUCED, OR COPIED OR USED AS THE BASIS FOR THE	SCALE: NTS	SHEET	2 <b>OF</b> 2
TORONTO, ONTARIO CANADA		DRAWING NUMBER	•	ISSUE
MANUFACTURE OR S	MANUFACTURE OR SALE OF APPARATUS WITHOUT WRITTEN PERMISSION.	837 Assembly		1