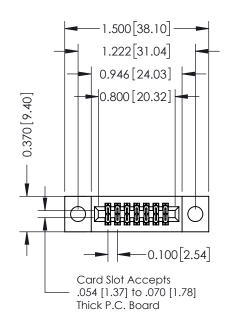
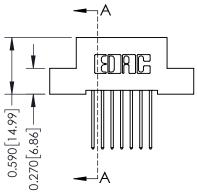
## **Mounting Option**

04-.156 (3.96) Dia. Mounting Holes





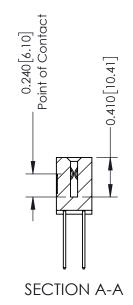
## **See Accompanying Pages for:**

- **Contact Bend Details**
- **Mounting Options**

## **Contact Detail**

540-Wire Wrap .025 Sq.(0.64 Sq.) - Tail LG=.570(14.48) .100 [2.54] Contact Spacing x .200 [5.08] Row Spacing





J.LEE

342 ENG MASTER

DATE: OCT. 06/09

SHEET 1 OF 3

| Part Number: 342-014-540-204   |   |            | J.LEE    |  |  |  |
|--------------------------------|---|------------|----------|--|--|--|
| CHECKED:                       |   |            |          |  |  |  |
|                                | THESE DRAWINGS AND SPECIFICATIONS ARE THE PROPERTY OF EDAC INCAND | SCALE: NT  | S        |  |  |  |
| TORONTO, ONTARIO               | SHALL NOT BE REPRODUCED, OR COPIED OR USED AS THE BASIS FOR THE   | DRAWING NU | JMBER    |  |  |  |
| ONNECTION TO QUALITY & SERVICE | MANUFACTURE OR SALE OF APPARATUS WITHOUT WRITTEN PERMISSION.      | 342        | Assembly |  |  |  |

342 / 392 Card Edge Connector

THIS IS A C.A.D. GENERATED DRAWING DO NOT MAKE MANUAL REVISIONS TO MASTER. ISSUE NUMBER

ORIGINAL

1



| 342 / 392 Series Card Edge Connector<br>Contact Bend Detail |  | ACAD REFERENCE NO. 342 ENG MASTER |             |                  |        |
|---|--|-----------------------------------|-------------|------------------|--------|
|   |  | DRAWN:                            | J.LEE       | DATE: OCT. 06/09 |        |
|   |  | CHECKED:                          |             | DATE:            |        |
| EDAC INC  | ARE THE PROPERTY OF EDAC INC.,AND —<br>SHALL NOT BE REPRODUCED,OR COPIED<br>OR USED AS THE BASIS FOR THE<br>MANUFACTURE OR SALE OF APPARATUS | SCALE:                            | NTS         | SHEET :          | 2 OF 3 |
| TORONTO, ONTARIO  |  | DRAWING                           | NUMBER      |                  | ISSUE  |
| YOUR CONNECTION TO QUALITY & SERVICE                        |  | 3                                 | 42 Assembly |                  | 1      |

THIS IS A C.A.D. GENERATED DRAWING DO NOT MAKE MANUAL REVISIONS TO MASTER



ISSUE NUMBER

ORIGINAL

1



| 342 / 392 Card Edge Connector<br>Mounting Options |  | ACAD REFERENCE NO. 342 ENG MASTER |         |                         |  |
|---|--|-----------------------------------|---------|-------------------------|--|
|   |  | DRAWN: J.LEE                      | DATE: O | DATE: <b>OCT. 06/09</b> |  |
|   |  | CHECKED:                          | DATE:   |                         |  |
| EDAC INC  | THE DIVINITION THE DI LOTTIONS   | SCALE: NTS                        | SHEET : | 3 OF 3                  |  |
| TORONTO, ONTARIO                                  | ARE THE PROPERTY OF EDAC INC.,AND<br>SHALL NOT BE REPRODUCED,OR COPIED<br>OR USED AS THE BASIS FOR THE | DRAWING NUMBER                    | •       | ISSUE                   |  |
| YOUR CONNECTION TO QUALITY & SERVICE              | MANUFACTURE OR SALE OF APPARATUS   | 342 Assembly                      |         | 1                       |  |