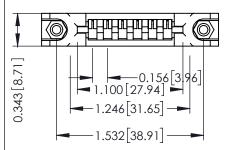
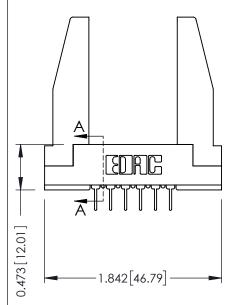
Mounting Option In-Line Card Guides **Contact Detail**

PC Tail .023x.013(0.58x0.33) - Tail LG=.213(5.41) .156 [3.96] Contact Spacing x .200 [5.08] Row Spacing

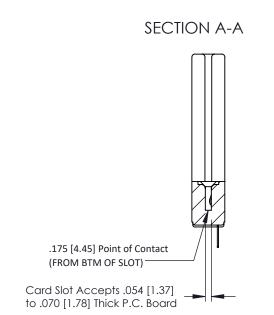
1





See Accompanying Pages for:

- **Contact Bend Details**
- **Mounting Options**



	307 / 357 Card Edge Connector Part Number: 357-006-531-178		
	EDAC INC. TUESE BBA		

YOUR CONNECTION TO QUALITY & SERVICE

ACAD REFERENCE NO	. 307 ENG MASTER
DRAWN: J.LEE	DATE: AUG. 11/09
CHECKED:	DATE:
SCALE: NTS	SHEET 1 OF 3
DRAWING NUMBER	ISSUE
307 Assembly	1



