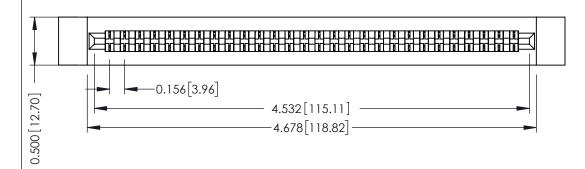
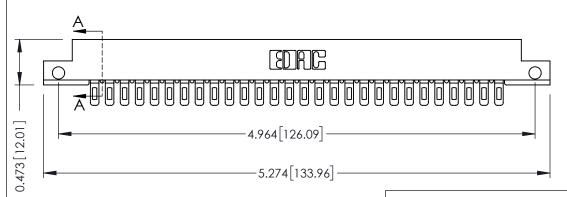
Mounting Option Contact Detail

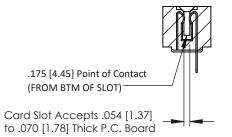
.128 (3.25) Dia. Side Mounting Holes Wire Hole .089x.014(2.29x0.36) - Tail LG=.213(5.41) .156 [3.96] Contact Spacing x .200 [5.08] Row Spacing





SECTION A-A

307 ENG MASTER



307 / 357 Card Edge Connector Part Number: 357-028-501-112

YOUR CONNECTION TO QUALITY & SERVICE

DATE: AUG. 11/09 J.LEE SHEET 1 OF 3 307 Assembly

- **See Accompanying Pages for: Contact Bend Details**
- **Mounting Options**



