

# CRB.M10.GLL.C92GZ

## **SUMMARY**

#### # Wires

Low voltage 10



Image is for illustrative purpose only

Series 2P

**Termination type** Female solder

IP rating 50

AWG wire size 30.00 - 22.00 Cable Ø 7.30 - 9.20 mm

Status active

#### **Download**

Request a quote

Catalog

## **TECHNICAL DETAILS**

#### Mechanics

Shell Style/Model CR\*: Free receptacle with cable collet and nut for fitting a bend relief

**Keying** 3 keys (alpha=0, gamma=60; Plug: male contacts; Receptacle: female contacts)

Housing Material PSU (Polysulfone), gray

**Weight** 11.39 g

#### **Performance**

Configuration 2P.M10: 10 Low V.

Insulator L: PEEK for solder contacts

Rated Current 8 Amps

### **Specifications**

Contact Type: Solder

Contact Dia.: 0.9 mm (0.035in) Bucket Dia.: 0.8 mm (0.031in)

Test voltage (kV rms) Contact-contact: 1.45

Air clerance min.: 0.7 mm Creepage distance min.: 0.7 mm

## Others

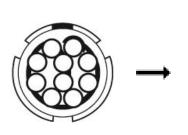
LEMO products and services are provided "as is". LEMO makes no warranties or representations with regard to LEMO product & services or use of them, express, implied or statutory, including for accuracy, completeness, or security. The user is fully responsible for his products and applications using LEMO components.

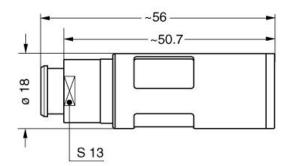
Endurance (Shell): >1000 mating cycles

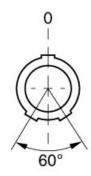
F ret (min): 150 N F ret (max): 250 N

Steam sterilization: 20 times

## **DRAWINGS**







### **Dimensions**

	А	L
mm.	18	56
in.	0,71	2,20

# **RECOMMENDED BY LEMO**

#### **Tools**

### **Cables**

110220	PVC	Black	
--------	-----	-------	--

LEMO products and services are provided "as is". LEMO makes no warranties or representations with regard to LEMO product & services or use of them, express, implied or statutory, including for accuracy, completeness, or security. The user is fully responsible for his products and applications using LEMO components.