Mounting Option
M3-0.5 Metric Threaded Inserts

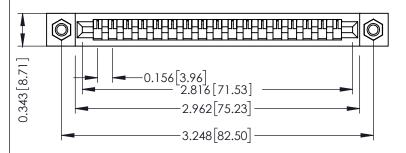
**Contact Detail** 

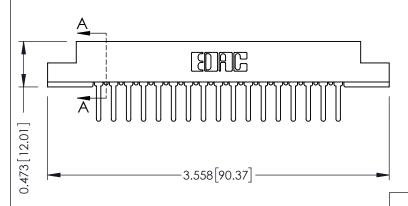
PC Tail .046x.013(1.17x0.33) - Tail LG=.358(9.09) .156 [3.96] Contact Spacing x .200 [5.08] Row Spacing THIS IS A C.A.D. GENERATED DRAWING DO NOT MAKE MANUAL REVISIONS TO MAS

ER.

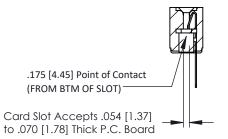
1330E NUMBER

ORIGINAL





## **SECTION A-A**



307 / 357 Card Edge Connector Part Number: 357-017-527-107

EDNG

EDAC INC TORONTO, ONTARIO CANADA THESE DRAWINGS AND SPECIFICATIONS ARE THE PROPERTY OF EDAC INC.,AND SHALL NOT BE REPRODUCED,OR COPELOR USED AS THE BASIS FOR THE MANUFACTURE OR SALE OF APPARATUS WITHOUT WRITTEN PERMISSION.

DRAWN: J.LEE DATE: AUG. 11/09

CHECKED: DATE:

SCALE: NTS SHEET 1 OF 3

DRAWING NUMBER ISSUE

307 Assembly 1

307 ENG MASTER

YOUR CONNECTION TO QUALITY & SERVICE WITHOUT

Mounting Options

See Accompanying Pages for:
Contact Bend Details



