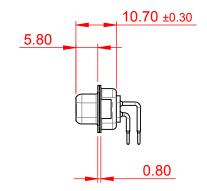
			30.80	
	6.25	12.50	16.30	
,				-
3.10 -0.30				
			10°	
(1)			≠ Ø 0.65	

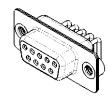
	TOLERANCE UNLESS OTHERWISE SPECIFIED			
	X	±0.25		
.Χ	ίX	±0.13		
.X	XX	±0.10		

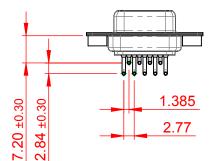
THIS IS A C.A.D. GENERATED DRAWING DO NOT MAKE MANUAL REVISIONS TO MASTER.



ORIGINAL (1)







NOTES:

MATERIAL:

HOUSING: PA6T, UL94V-0

 ${\sf SHELL:} \quad {\sf STEEL}, \, {\sf Sn} \, \, {\sf or} \, \, {\sf Ni} \, \, {\sf PLATED}$

CONTACT: PRECISION MACHINED COPPER ALLOY SEE ORDERING GUIDE FOR CONTACT PLATING

OPERATING TEMPERATURE: -55°C ~ 125°C

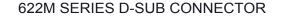
CURRENT RATING: 5A PER CONTACT CONTACT RESISTANCE: $10m\Omega$ MAX. INSULATOR RESISTANCE: $5000M\Omega$ min.

DIELECTRIC

WITHSTANDING VOLTAGE: 1000V AC rms

F#HS COMPLIANT

THIS SERIES FULLY CONFORMS TO THE EUROPEAN UNION DIRECTIVES 2011/65/EU FOR RoHS COMPLIANCY.





THESE DRAWINGS AND SPECIFICATIONS
ARE THE PROPERTY OF EDAC INC.,AND
SHALL NOT BE REPRODUCED, OR COPIED
OR USED AS THE BASIS FOR THE
MANUFACTURE OR SALE OF APPARATUS
WITHOUT WRITTEN PERMISSION.

SW REFERENCE NO.: 622	M ASSEMBLY
DRAWN: C.B	DATE: AUG. 01/2018
CHECKED:	DATE:
SCALE: 1:1	SHEET 1 OF 1
DRAMINO NUMBER COO MO	0.000 M/T0

 DRAWING NUMBER:
 622-M09-260-WT2
 ISSUE

 PART NUMBER:
 622-M09-260-WT2
 1