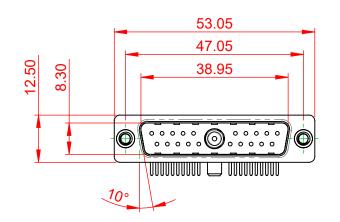
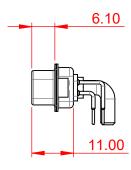


THIS IS A C.A.D. GENERATED DRAWING DO NOT MAKE MANUAL REVISIONS TO MASTER.



| ISSUE NUMBER | |
|--------------|-----|
| ORIGINAL | (1) |



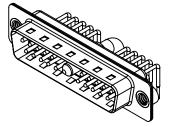


NOTES:

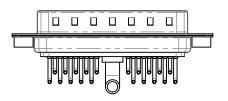
MATERIAL: HOUSING: THERMOPLASTIC POLYESTER, UL94V-0 SHELL: STEEL, Sn or Ni PLATED CONTACT: COPPER ALLOY SEE ORDERING GUIDE FOR PLATING

OPERATING TEMPERATURE: -55°C ~ 125°C

SIGNAL CONTACT CURRENT RATING: 5A PER CONTACT SIGNAL CONTACT RESISTANCE: 10mQ MAX. INSULATOR RESISTANCE: 5000MΩ min. DIELECTRIC WITHSTANDING VOLTAGE: 1000V AC rms



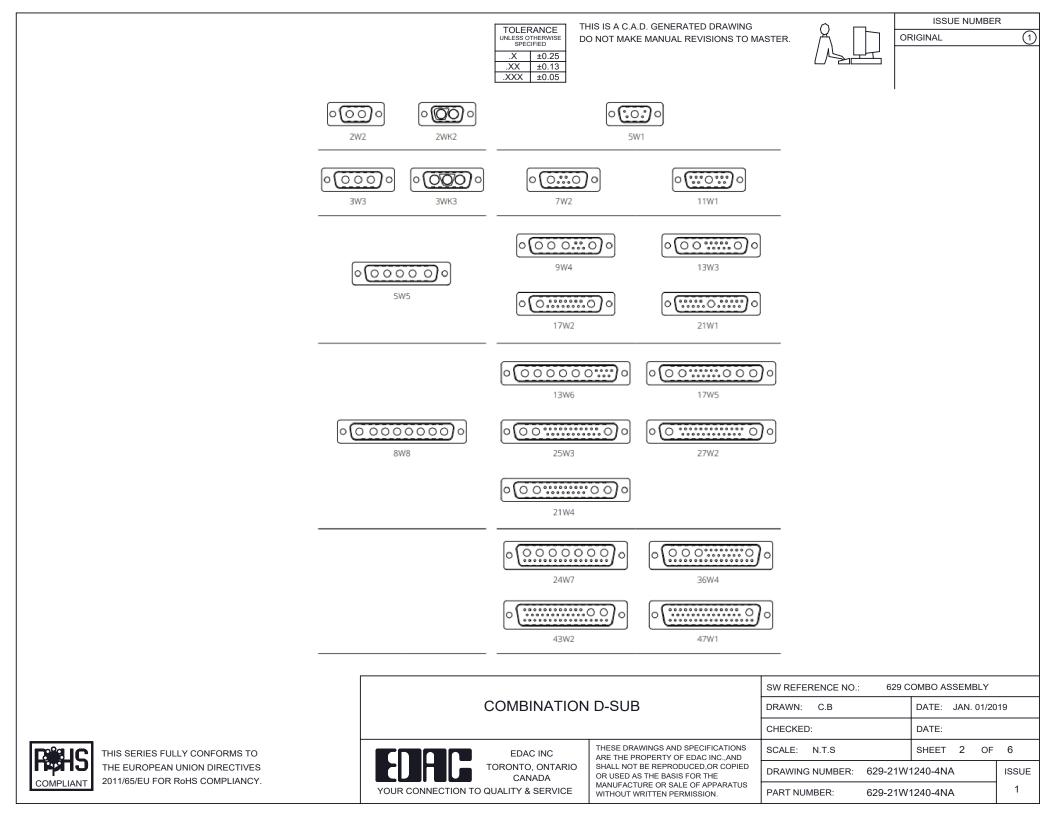
| | | | SW REFERENCE NO.: 629 COMBO ASSEMBLY | | | | |
|--------------------------------------|----------------------------|--|--------------------------------------|-----------|--------------------|----|-------|
| | | | DRAWN: C.B | | DATE: JAN. 01/2019 | | 9 |
| | | CHECKED: | | DATE: | | | |
| | EDAC INC | ARE THE PROPERTY OF EDAC INC.,AND SHALL NOT BE REPRODUCED,OR COPIED OR USED AS THE BASIS FOR THE MANUFACTURE OR SALE OF APPARATUS | SCALE: (IN C.A | A.D. 1:1) | SHEET 1 | OF | 4 |
| YOUR CONNECTION TO QUALITY & SERVICE | TORONTO, ONTARIO CANADA | | DRAWING NUMBER: 629-21W | | /1240-4NA | | ISSUE |
| | QUALITY & SERVICE | | PART NUMBER: | 629-21W | 1240-4NA | | 1 |





THIS SERIES FULLY CONFORMS TO THE EUROPEAN UNION DIRECTIVES 2011/65/EU FOR RoHS COMPLIANCY.







THIS IS A C.A.D. GENERATED DRAWING DO NOT MAKE MANUAL REVISIONS TO MASTER.



ISSUE NUMBER ORIGINAL

(1)

2W2 / 2WK2

3W3 / 3WK3

5W1 Male/Female

7W2 Male/Female





5W5 Male



PCB EDGE

8W8 Male



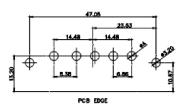
PCB EDGE



PCB EDGE

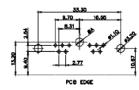


5W5 Female



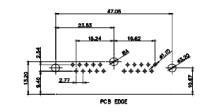
8W8 Female





17W2 Male/Female





PCB EDGE

SW REFERENCE NO. 629 COMBO ASSEMBLY COMBINATION D-SUB C.B DATE: JAN. 01/2019 DRAWN: CHECKED: DATE: THESE DRAWINGS AND SPECIFICATIONS 3 OF 4 SCALE: N.T.S SHEET EDAC INC ARE THE PROPERTY OF EDAC INC..AND TORONTO, ONTARIO SHALL NOT BE REPRODUCED, OR COPIED 629-21W1240-4NA DRAWING NUMBER: ISSUE OR USED AS THE BASIS FOR THE CANADA MANUFACTURE OR SALE OF APPARATUS 1 YOUR CONNECTION TO QUALITY & SERVICE PART NUMBER: 629-21W1240-4NA WITHOUT WRITTEN PERMISSION.

PCB EDGE

CURRENT RATING / ØA 10A / 2.2 20A / 3.3 30A / 3.7 40A / 4.2



THIS SERIES FULLY CONFORMS TO THE EUROPEAN UNION DIRECTIVES 2011/65/EU FOR RoHS COMPLIANCY.





21W4 Male/Female

PCB EDGE

22.70

27W2 Male/Female


TOLERANCE UNLESS OTHERWISE SPECIFIED DAWING DO NOT MAKE MANUAL REVISIONS TO MASTER.











25W3 Female



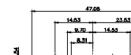
13W3 Male





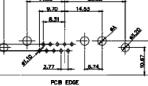
25W3 Male





24.77

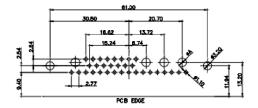
23.36



31.75

21.9

36W4 Female



13W6 Male





0.50

2.77

22,16

20.78

20.70

13.72

13W6 Female

13W3 Female

.X ±0.25 .XX ±0.13 .XXX ±0.05

9W4 Female

43W2 Female



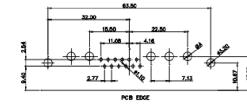
17W5 Male

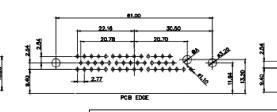
COMPLIANT



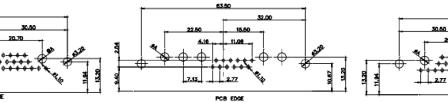




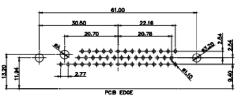




PCB EDGE



PCB EDGE



| | | | | | SW REFERENCE NO.: 629 COMBO ASSEMBLY | | | | |
|----|--|--------------------|----------------------------|--|--------------------------------------|------------|---------|----|-------|
| | | - | | DRAWN: C.B | | DATE: JAN. |)1/2019 |) | |
| | | | | CHECKED: | | DATE: | | | |
| | THIS SERIES FULLY CONFORMS TO | | EDAC INC | THESE DRAWINGS AND SPECIFICATIONS ARE THE PROPERTY OF EDAC INC.,AND | SCALE: N.T.S | | SHEET 4 | OF | 4 |
| כ | THE EUROPEAN UNION DIRECTIVES 2011/65/EU FOR R₀HS COMPLIANCY. | | TORONTO, ONTARIO CANADA | OR USED AS THE BASIS FOR THE | DRAWING NUMBER: 62 | 29-21W1 | 240-4NA | 1 | ISSUE |
| NI | | YOUR CONNECTION TO | QUALITY & SERVICE | MANUFACTURE OR SALE OF APPARATUS WITHOUT WRITTEN PERMISSION. | PART NUMBER: 62 | 29-21W1 | 240-4NA | | 1 |