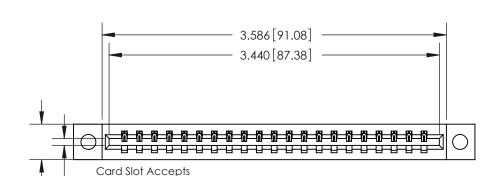
Mounting Option Contact Detail

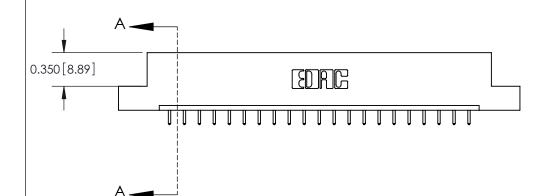
04-.156 (3.96) Dia. Mounting Holes

521-P.C. Tail .025 Sq.(0.64 Sq.) - Tail LG=.150(3.81) .156 [3.96] Contact Spacing x .200 [5.08] Row Spacing

> - .054 [1.37] to .070 [1.78] Thick P.C. Board

0.370 [9.40]



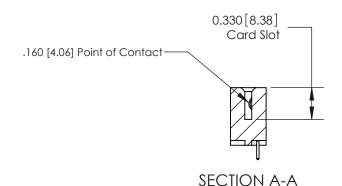


THIS IS A C.A.D. GENERATED DRAWING DO NOT MAKE MANUAL REVISIONS TO MASTER.



ISSUE NUMBER

ORIGINAL



837/887 Series High Temp Card Edge Connector Part Number: 887-021-521-104

YOUR CONNECTION TO QUALITY & SERVICE

EDAC INC TORONTO, ONTARIO CANADA

THESE DRAWINGS AND SPECIFICATIONS ARE THE PROPERTY OF EDAC INC.,AND SHALL NOT BE REPRODUCED, OR COPIED OR USED AS THE BASIS FOR THE MANUFACTURE OR SALE OF APPARATUS WITHOUT WRITTEN PERMISSION.

| ACAD REFERENCE NO. | 837 ENG MASTER | | | |
|--------------------|------------------|--|--|--|
| DRAWN: J.LEE | DATE: OCT. 06/09 | | | |
| CHECKED: | DATE: | | | |
| SCALE: NTS | SHEET 1 OF 2 | | | |
| DRAWING NUMBER | ISSUE | | | |
| 837 Assembly | 1 1 | | | |

See Accompanying Pages for:

Contact Bend Details



ISSUE NUMBER

ORIGINAL

1



| | 837/887 Series High Temp Card Edge Connector Contact Bend Detail | | ACAD REFERENCE | NO. 837 EN | 837 ENG MASTER | |
|-----|---|---|----------------|------------|------------------|--|
| | | | DRAWN: J.LEE | DATE: OC | DATE: OCT. 06/09 | |
| | | | CHECKED: | DATE: | | |
| YOU | TORONTO, ONTARIO SHALL NOT B CANADA ARE THE PRO SHALL NOT B OR USED AS MANUFACTUI | THESE DRAWINGS AND SPECIFICATIONS | SCALE: NTS | SHEET | 2 OF 2 | |
| | | ARE THE PROPERTY OF EDAC INC.,AND SHALL NOT BE REPRODUCED,OR COPIED OR USED AS THE BASIS FOR THE MANUFACTURE OR SALE OF APPARATUS WITHOUT WRITTEN PERMISSION. | DRAWING NUMBER | • | ISSUE | |
| | | | 837 Assembly | | 1 | |