### Compensated High Inductance Choke, 1-phase



#### See below:

## **Approvals and Compliances**

### **Description**

- Current compensated choke
- 1-phase choke
- THT-terminals
- Flange for mounting onto printed circuit board
- Fully potted resign

### **Applications**

- Placed in front of frequency converter
- Stepper motor drives
- UPS-systems
- Inverter

#### References

This type is Phase-out without alternate type Last order date: 15.12.2018

#### Weblinks

pdf data sheet, html datasheet, General Product Information, Distributor-Stock-Check, Detailed request for product

#### **Technical Data**

Rated voltage	up to 540 VAC				
	up to 760 VDC				
Rated Current	4 - 7 A @ Ta 40 °C				
Rated inductance	14 - 60 mH, Tol30% +50%				
Power Operating Frequency	50 - 400 Hz				
Terminal Type	THT				
Weight	145 - 505 g				
Material: Housing	UL 94V-0				
Sealing Compound	UL 94V-0				

Test Voltage	2.5 kV, 50 Hz, 2 sec, winding to winding			
Isolation Voltage	2.5 kV eff., 50 Hz, 2 sec, winding to			
	ambient			
Climatic Category	25/100/21 acc. to IEC 60068-1			
Allowable Operation Temp.	-25°C to 100°C			

## **Approvals and Compliances**

Detailed information on product approvals, code requirements, usage instructions and detailed test conditions can be looked up in Details about Approvals

SCHURTER products are designed for use in industrial environments. They have approvals from independent testing bodies according to national and international standards. Products with specific characteristics and requirements such as required in the automotive sector according to IATF 16949, medical technology according to ISO 13485 or in the aerospace industry can be offered exclusively with customer-specific, individual agreements by SCHURTER.

### **Approvals**

The approval mark is used by the testing authorities to certify compliance with the safety requirements placed on electronic products. Approval Reference Type: DKLL

Approval Logo Certificates **Certification Body** Description **UL Approvals** UL UL File Number: 211

# **Application standards**

Application standards where the product can be used

Organization	Design	Standard	Description		
IEC.	Designed for applications acc.	IEC/UL 60950	IEC 60950-1 includes the basic requirements for the safety of information technology equipment.		

## Compliances

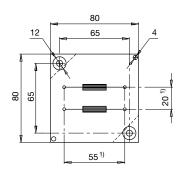
The product complies with following Guide Lines

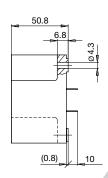
Identification	Details	Initiator	Description
C€	CE declaration of conformity	SCHURTER AG	The CE marking declares that the product complies with the applicable requirements laid down in the harmonisation of Community legislation on its affixing in accordance with EU Regulation 765/2008.
ROHS	RoHS	SCHURTER AG	Directive RoHS 2011/65/EU, Amendment (EU) 2015/836
<b>©</b>	China RoHS	SCHURTER AG	The law SJ / T 11363-2006 (China RoHS) has been in force since 1 March 2007. It is similar to the EU directive RoHS.
REACH	REACH	SCHURTER AG	On 1 June 2007, Regulation (EC) No 1907/2006 on the Registration, Evaluation, Authorization and Restriction of Chemicals 1 (abbreviated as "REACH") entered into force.

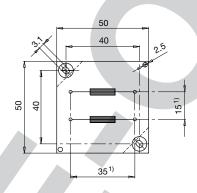
## Dimension [mm]

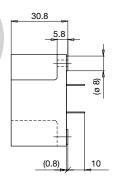
Case 31-2P

Case 46-2P





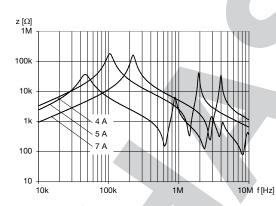




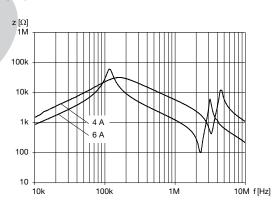
## 1) Spacing given at pin base

# Impedance curves





# DKLL-0246-xxxx



### **All Variants**

					*				
I <sub>n</sub> [A]	L <sub>n</sub> [mH]	$\mathbf{R}_{\mathbf{c}\mathbf{u}}$ [m $\Omega$ ]	Tripped Power Dissi- pation [W]	f <sub>RES</sub> [MHz]	Copper ø [mm]	Weight [g]	Housings	Packing unit [pcs.]	Order Number
4	60	250	8	0.1	0.71	490 g	31-2P	2	DKLL-0231-0460
5	40	126	6.3	0.048	0.9	490 g	31-2P	2	DKLL-0231-0540
7	20	62	6	0.18	1.12	505 g	31-2P	2	DKLL-0231-0720
4	30	96	3	0.2	0.8	145 g	46-2P	10	DKLL-0246-0430
6	14	46	3.3	0.3	1	145 g	46-2P	10	DKLL-0246-0614

Availability for all products can be searched real-time:https://www.schurter.com/en/Stock-Check/Stock-Check-SCHURTER