



Spec No.: DS-30-96-095 Effective Date: 04/30/2000

Revision: -

LITE-ON DCC

RELEASE

BNS-OD-FC001/A4

LITEON

LITE-ON ELECTRONICS, INC.

Property of Lite-On Only

FEATURES

- *0.56 inch (14.2 mm) DIGIT HEIGHT.
- *CONTINUOUS UNIFORM SEGMENTS.
- *LOW POWER REQUIREMENT.
- *EXCELLENT CHARACTERS APPEARANCE.
- *HIGH BRIGHTNESS & HIGH CONTRAST.
- *WIDE VIEWING ANGLE.
- * SOLID STATE RELIABILITY.
- *CATEGORIZED FOR LUMINOUS INTENSITY.

DESCRIPTION

The LTC-571G is a 0.56 inch (14.2 mm) digit height triple digit seven-segment display. This device utilizes green LED chips, which are made from GaP on a transparent GaP substrate, and has a gray face and white segments.

DEVICE

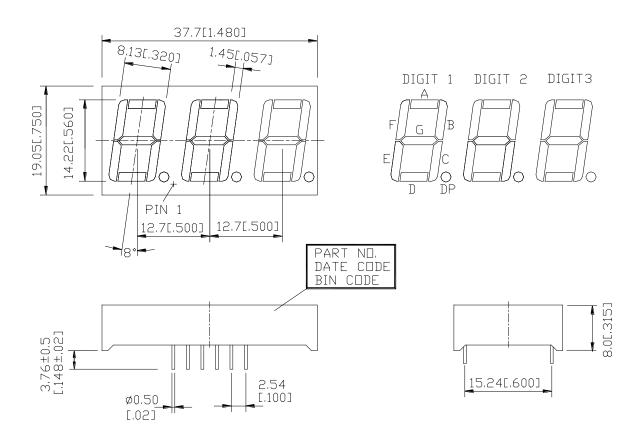
PART NO.	DESCRIPTION		
Green	Multiplex Common Cathode		
LTC-571G	Rt. Hand Decimal		

PART NO.: LTC-571G PAGE: 1 of 5

LITEON LITE-ON ELECTRONICS, INC.

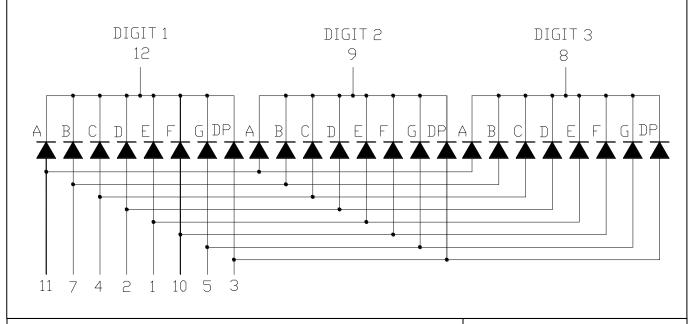
Property of Lite-On Only

PACKAGE DIMENSIONS



NOTES: All dimensions are in millimeters. Tolerances are ± 0.25 mm (0.01") unless otherwise noted.

INTERNAL CIRCUIT DIAGRAM



PART NO.: LTC-571G PAGE: 2 of 5

LITEON LITE-ON ELECTRONICS, INC.

Property of Lite-On Only

PIN CONNECTION

NO.	CONNECTION					
1	ANODE E					
2	ANODE D					
3	ANODE D.P.					
4	ANODE C					
5	ANODE G					
6	NO CONNECTION					
7	ANODE B					
8	COMMON CATHODE, DIGIT 3					
9	COMMON CATHODE, DIGIT 2					
10	ANODE F					
11	ANODE A					
12	COMMON CATHODE, DIGIT 1					

PART NO.: LTC-571G PAGE: 3 of 5

LITEON LITE-ON ELECTRONICS, INC.

Property of Lite-On Only

ABSOLUTE MAXIMUM RATING AT Ta=25°C

PARAMETER	MAXIMUM RATING	UNIT			
Power Dissipation Per Segment	75	mW			
Peak Forward Current Per Segment (1/10 Duty Cycle, 0.1ms Pulse Width)	100	mA			
Continuous Forward Current Per Segment	25	mA			
Derating Linear From 25°C Per Segment	0.33	mA/°C			
Reverse Voltage Per Segment	5	V			
Operating Temperature Range	-35°C to +85°C				
Storage Temperature Range	-35°C to +85°C				
Solder Temperature: max 260°C for max 3sec at 1.6mm below seating plane.					

ELECTRICAL / OPTICAL CHARACTERISTICS AT Ta=25°C

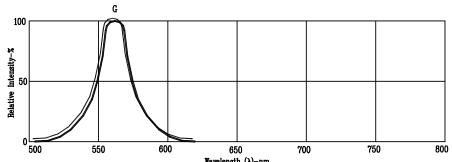
PARAMETER	SYMBOL	MIN.	TYP.	MAX.	UNIT	TEST CONDITION
Average Luminous Intensity	Iv	870	2400		μcd	I _F =10mA
Peak Emission Wavelength	λр		565		nm	I _F =20mA
Spectral Line Half-Width	Δλ		30		nm	I _F =20mA
Dominant Wavelength	λd		569		nm	I _F =20mA
Forward Voltage Per Segment	VF		2.1	2.6	V	I _F =20mA
Reverse Current Per Segment	Ir			100	μΑ	V _R =5V
Luminous Intensity Matching Ratio	Iv-m			2:1		I _F =10mA

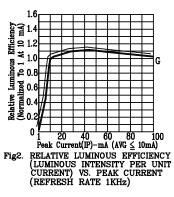
Note: Luminous intensity is measured with a light sensor and filter combination that approximates the CIE (Commision Internationale De L'Eclairage) eye-response curve.

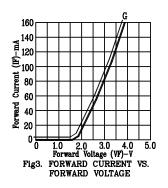
PART NO.: LTC-571G PAGE: 4 of 5 Property of Lite-On Only

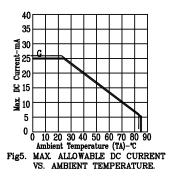
TYPICAL ELECTRICAL / OPTICAL CHARACTERISTIC CURVES

(25°C Ambient Temperature Unless Otherwise Noted)









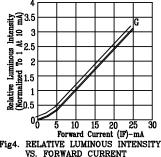
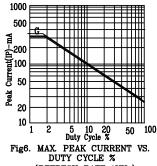


Fig4. RELATIVE LUMINOUS INTENSITY VS. FORWARD CURRENT



(REFRESH RATE 1KHz)

NOTE: G=GREEN

PAGE: PART NO.: LTC-571G 5 of 5