

SECTION H-H

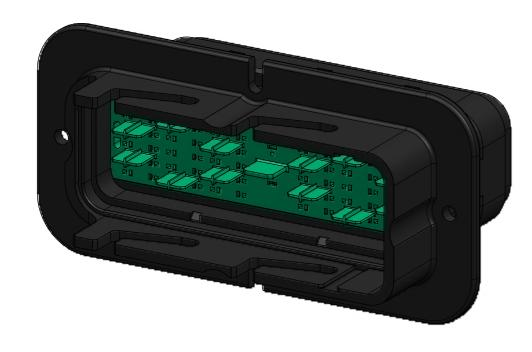
ACCEPTABLE CABLE INSULATION Ø RANGES (mm) - NOTES 2 & 3								
CAVITY SET								
G	F E D C B					A		
1.5 - 2.7	1.5 - 2.7	1.5 - 2.7	3.0 - 5.0	1.5 - 2.7	1.5 - 2.7	1.5 - 2.7		

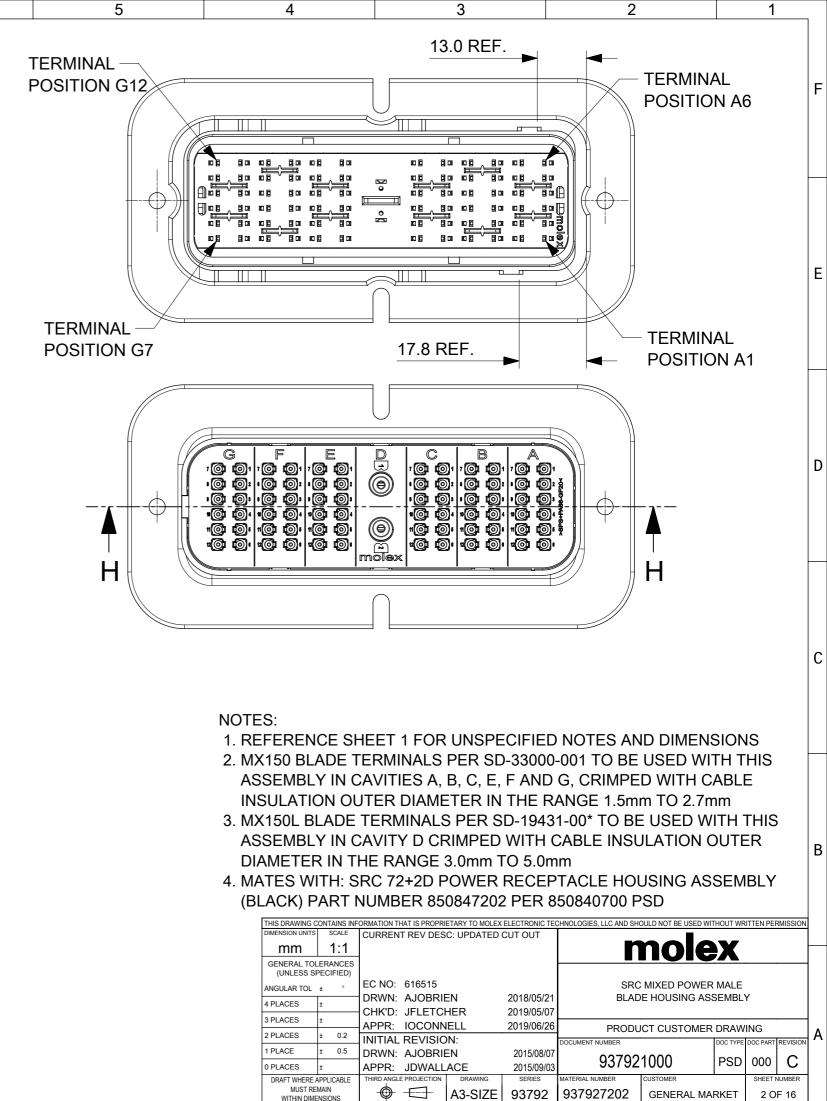
4	MALE BACK SEAL	1	RUST RED
3	MALE REAR COVER	1	BLACK
2	MALE FRONT COVER	1	GREEN
1	MALE HOUSING	1	BLACK
No.	DESCRIPTION	QTY	COLOUR
	BILL OF MATE	RIAL	

D

С

B



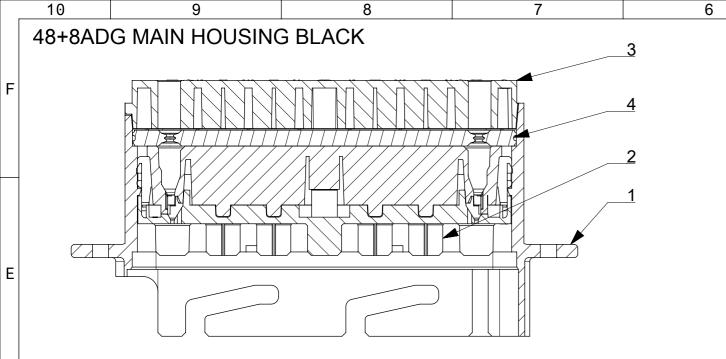


(BL	ACK) P	AF	RT I	NUMB	ER 85
	THIS DRAWING C	ONTA	AINS INF	ORMATION TI	HAT IS PROPRI
	DIMENSION UNITS	S	CALE	CURREN	T REV DES
	mm	1	1:1		
	GENERAL TOL (UNLESS SF				
	ANGULAR TOL	±	۰		616515
	4 PLACES	±			AJOBRIE
	3 PLACES	±			IOCONN
	2 PLACES	±	0.2		REVISIO
	1 PLACE	±	0.5	DRWN:	AJOBRIE
	0 PLACES	±		APPR:	JDWALL

3

2

DOCUMENT STA	TUS   P1	RELEASE DATE	2019/06/26	12:45:57				_	WITHIN DIMENSIONS	$\Psi$
FORMAT: master-tb-od-A3 REVISION: H DATE: 2018/01/18		9		8	7	6	5		4	



SECTION J-J

ACCEPTABLE CABLE INSULATION Ø RANGES (mm) - NOTES 2 & 3								
CAVITY SET								
G	G F E D C B					А		
3.0 - 5.0	1.5 - 2.7	1.5 - 2.7	3.0 - 5.0	1.5 - 2.7	1.5 - 2.7	3.0 - 5.0		

4	MALE BACK SEAL	1	RUST RED
3	MALE REAR COVER	1	BLACK
2	MALE FRONT COVER	1	GREEN
1	MALE HOUSING	1	BLACK
No.	DESCRIPTION	QTY	COLOUR
	BILL OF MATE	RIAL	

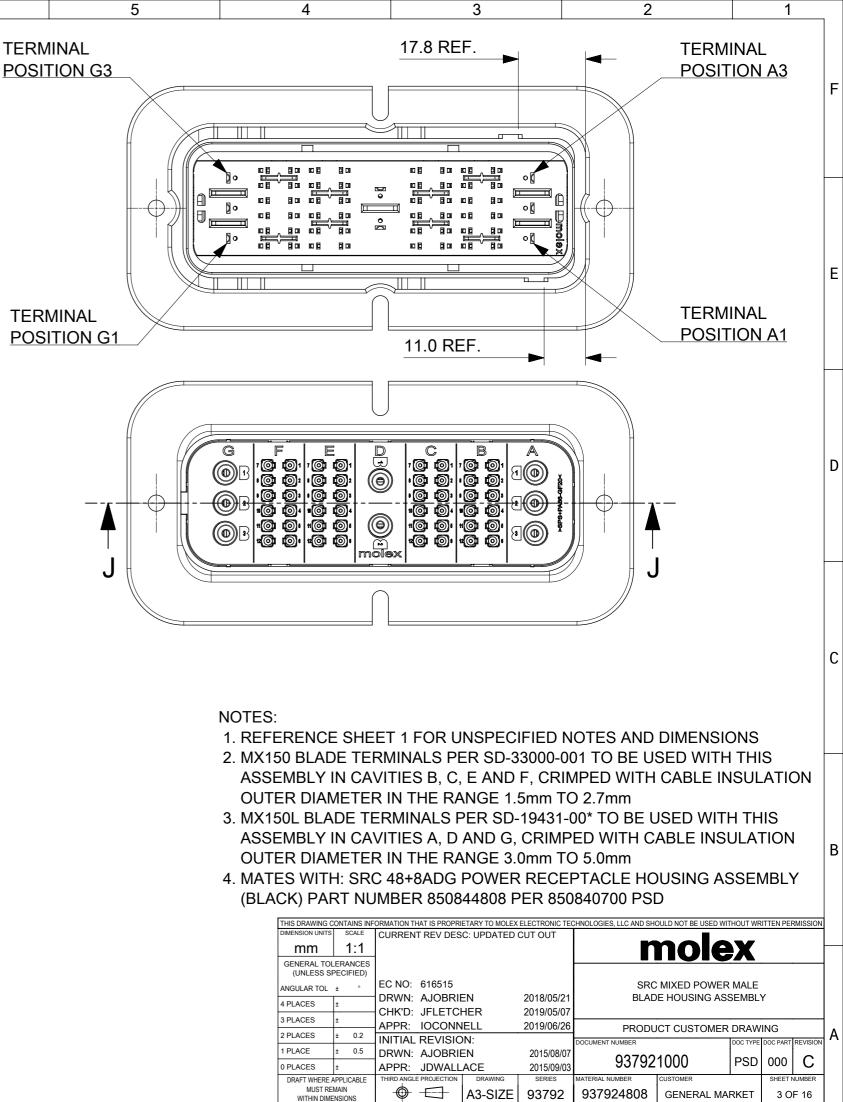
D

C

B

A

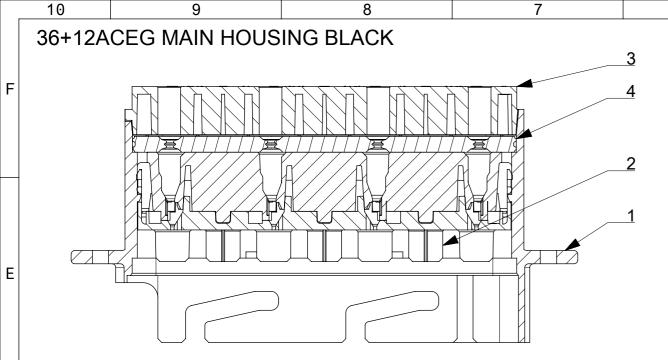




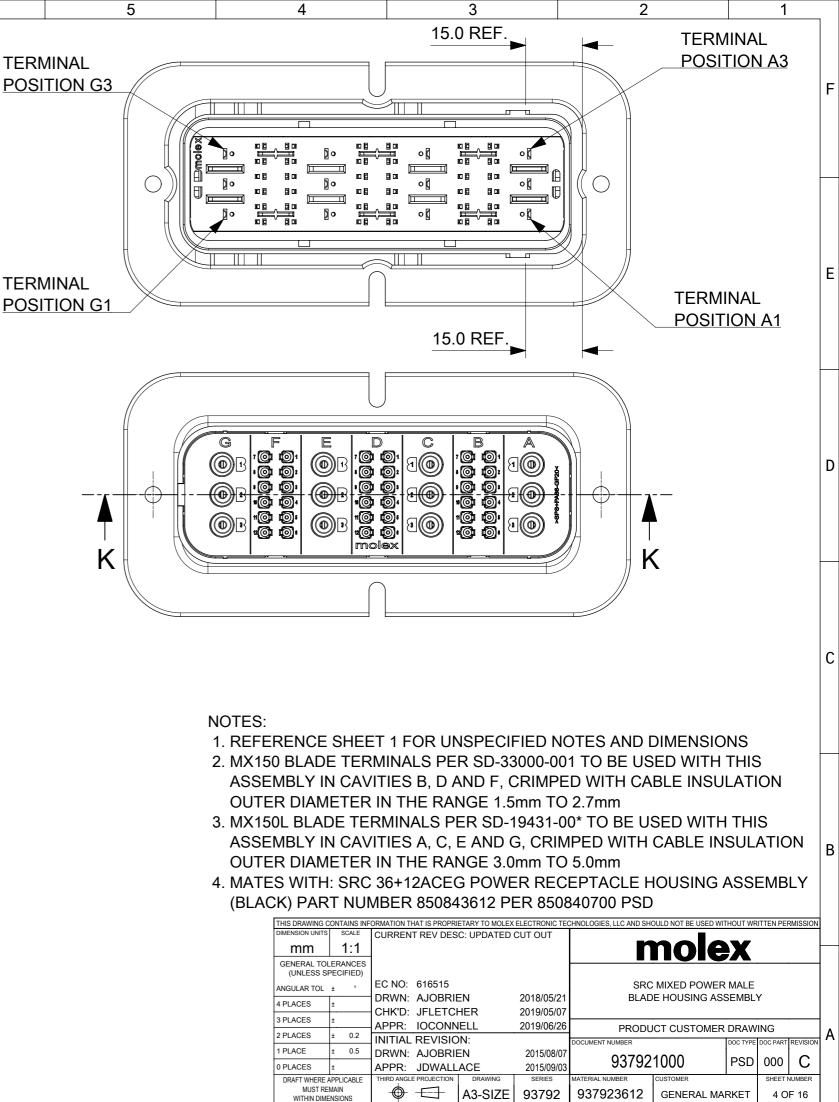
3

2

DOCUMENT ST	ATUS P1	RELEASE DATE 2	019/06/26 12:45:57	]				MUST REMAIN WITHIN DIMENSIONS	$\oplus$ $\Box$
FORMAT: master-tb cod-A3 REVISION: H DATE: 2018/01/18		9	8		7	6	5	4	



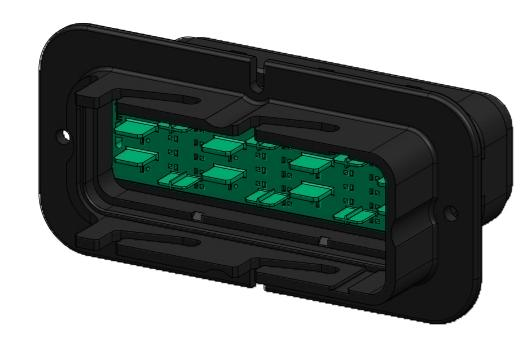
6



SECTION K-K

ACCEPTABLE CABLE INSULATION Ø RANGES (mm) - NOTES 2 & 3									
CAVITY SET									
G F E D C B A						А			
3.0 - 5.0	1.5 - 2.7	3.0 - 5.0	1.5 - 2.7	3.0 - 5.0	1.5 - 2.7	3.0 - 5.0			

4	MALE BACK SEAL	1	RUST RED
3	MALE REAR COVER	1	BLACK
2	MALE FRONT COVER	1	GREEN
1	MALE HOUSING	1	BLACK
No.	DESCRIPTION	QTY	COLOUR
	BILL OF MATE	RIAL	



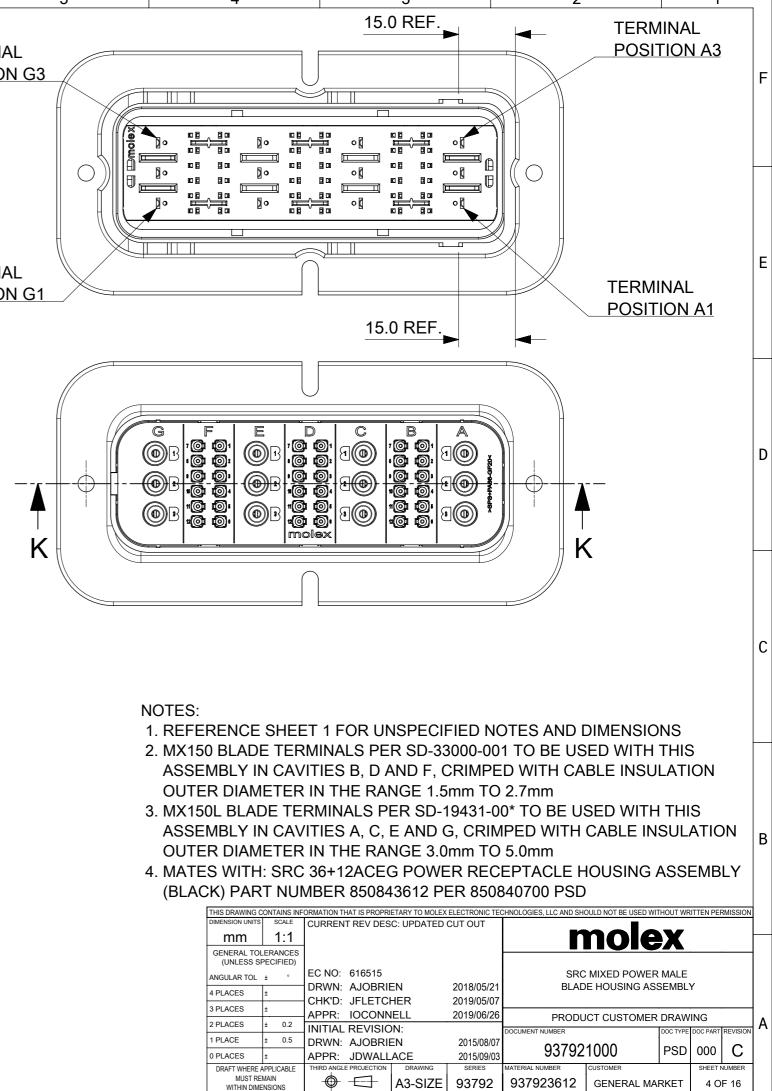
12:45:57

8

7

6

5



3

2

1

	OUT		0.014		
THIS DRAWING C	-	AINS INF	<u> </u>	-	
DIMENSION UNITS			CU	RREN	T REV DES
mm	1:1				
GENERAL TOL (UNLESS SF					
ANGULAR TOL	±	۰	EC	NO:	616515
4 PLACES	±		DF	RWN:	AJOBRI
	<u> </u>		CF	HK'D:	JFLETC
3 PLACES	±		AF	PR	IOCONN
2 PLACES	±	0.2			REVISIO
1 PLACE	±	0.5	DF	RWN:	AJOBRI
0 PLACES	±		AF	PR:	JDWALL
DRAFT WHERE A	APPL	THI	RD ANGLI	E PROJECTION	
	MUST REMAIN WITHIN DIMENSIONS				$\ominus$
4					

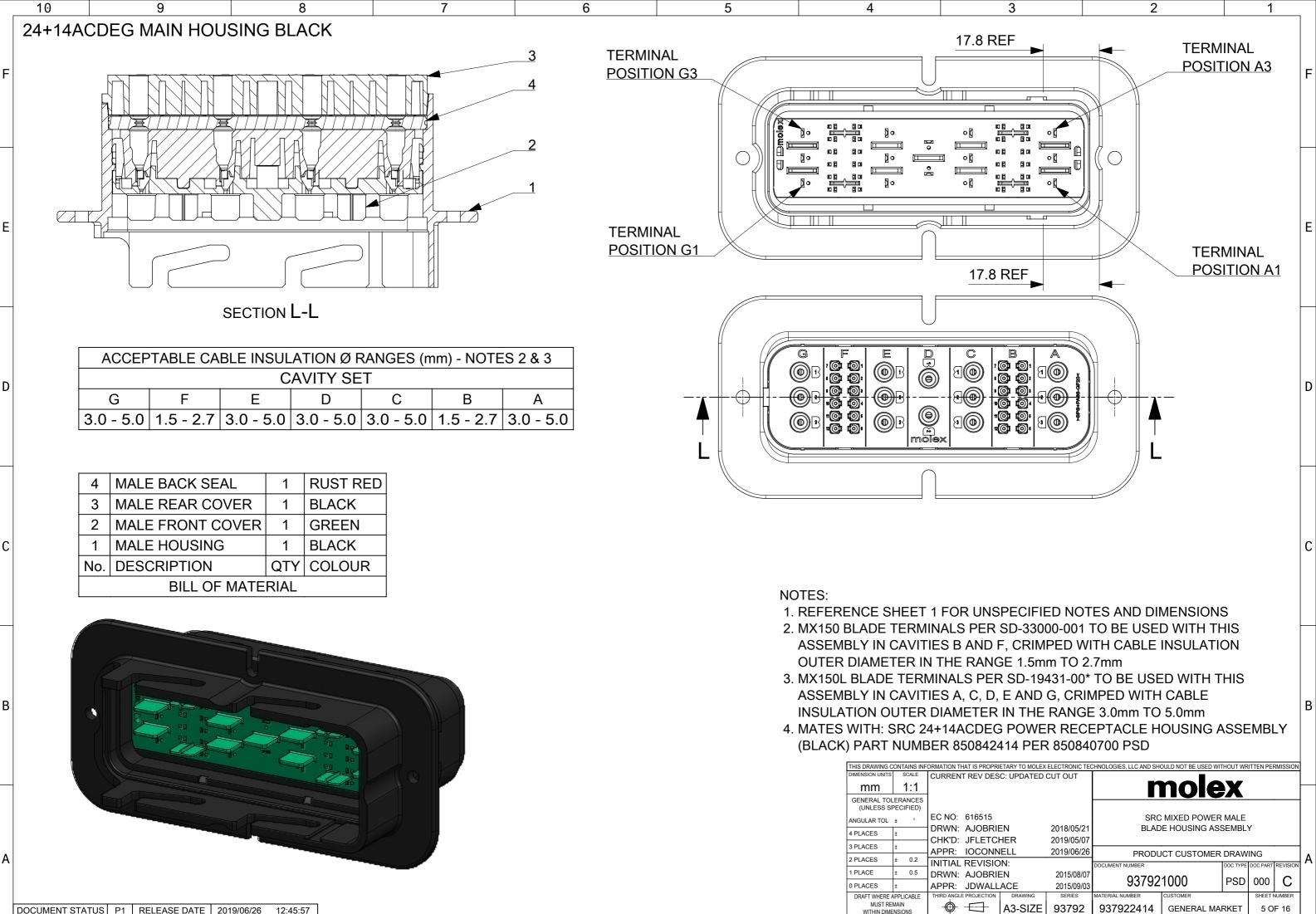
DOCUMENT STAT	US P	1	RELEASE DATE	201	9/06/26
FORMAT: master-tb-cod-A3 REVISION: H			9		

D

C

B

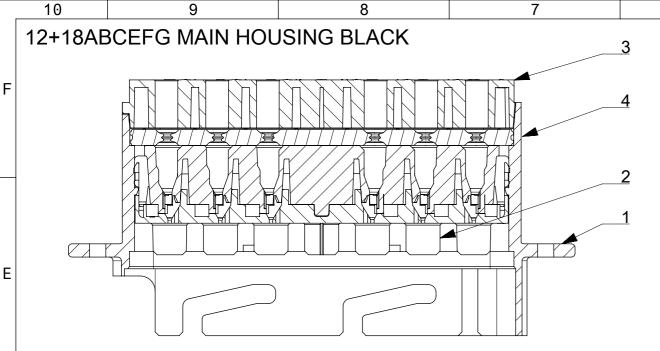
Α

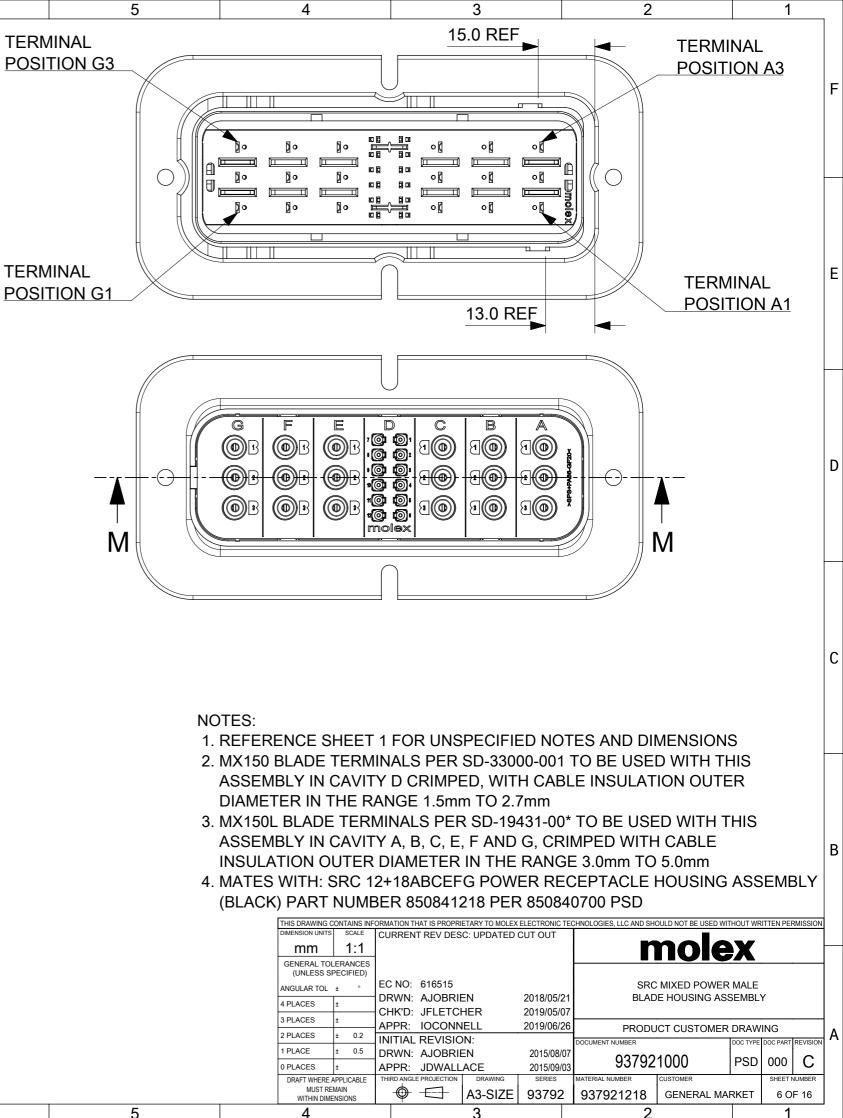


THIS DRAWING C	-	INS INF	<u> </u>	-		-	
DIMENSION UNITS	sc	ALE	CURRENT REV D				
mm	1	:1					
GENERAL TOL (UNLESS SF							
ANGULAR TOL	±	٥	EC	; NO:	616515		
4 PLACES	±		DF	RWN:	AJOBR	l	
			Cŀ	IK'D:	JFLET(	С	
3 PLACES	±		AF	PR:	IOCON	IN	
2 PLACES	±	0.2	IN	ITIAL	REVIS	(	
1 PLACE	±	0.5	DF	RWN:	AJOBR	2I	
0 PLACES	±		AF	PR:	JDWAL	_	
DRAFT WHERE A	APPLIC	THI	RD ANGLI	E PROJECTIO	N		
MUST REI WITHIN DIME			•	$\square$			
4							

BILL OF MATERIAL

DOCUMENT STAT	TUS   P1   RELEASE DATE   2	019/06/26 12:45:57				
FORMAT: master-tb-pod-A3 REVISION: H DATE: 2018/01/18	9	8	7	6	5	





SECTION M-M

ACCEP	ACCEPTABLE CABLE INSULATION Ø RANGES (mm) - NOTES 2 & 3									
	CAVITY SET									
G	G F E D C B A									
3.0 - 5.0	3.0 - 5.0 3.0 - 5.0 3.0 - 5.0 1.5 - 2.7 3.0 - 5.0 3.0 - 5.0 3.0 - 5.0									

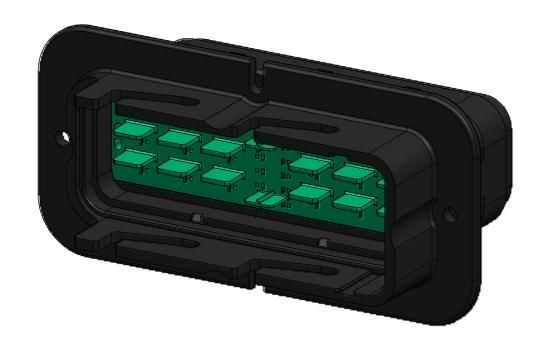
4	MALE BACK SEAL	1	RUST RED					
3	MALE REAR COVER	1	BLACK					
2	MALE FRONT COVER	1	GREEN					
1	MALE HOUSING	1	BLACK					
No.	No. DESCRIPTION QTY COLOUR							
	BILL OF MATERIAL							

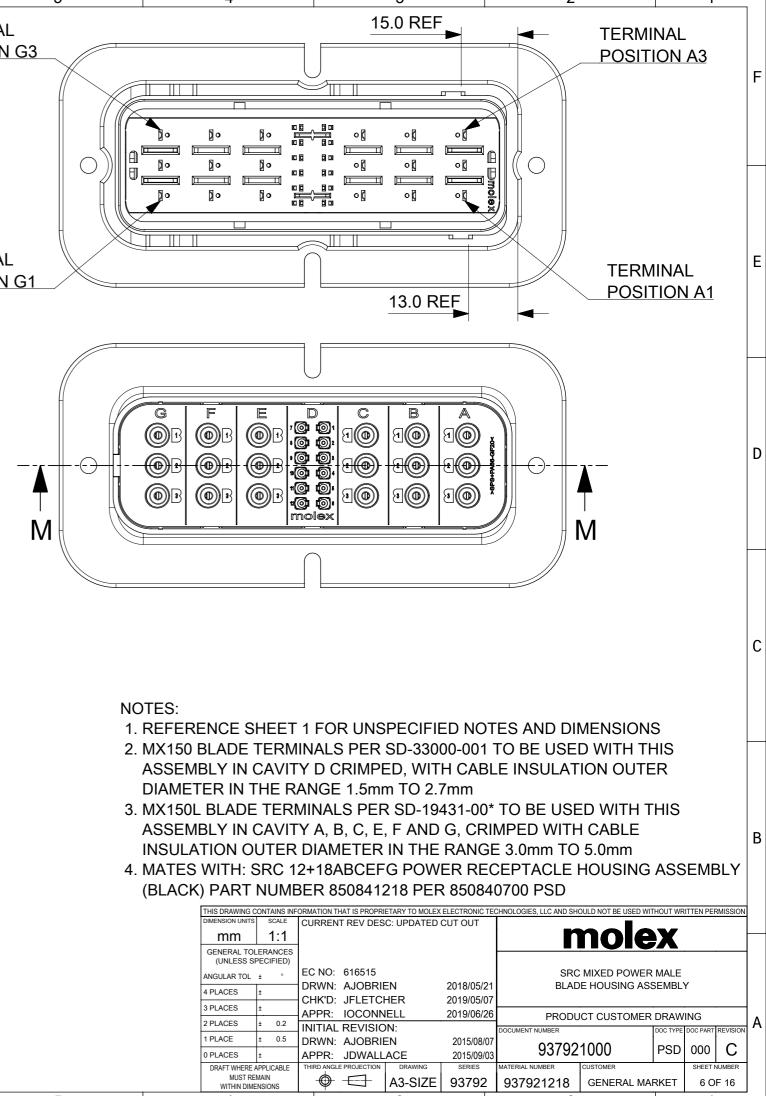
D

C

B

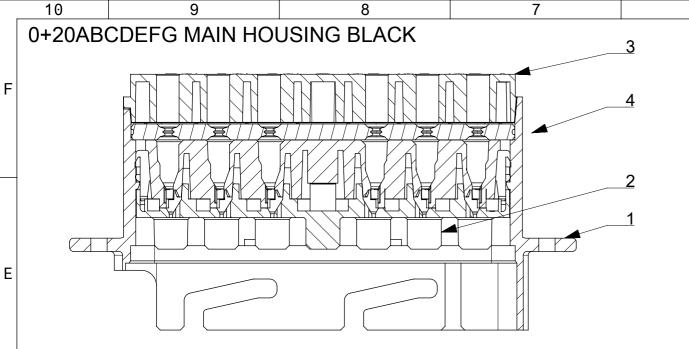
A



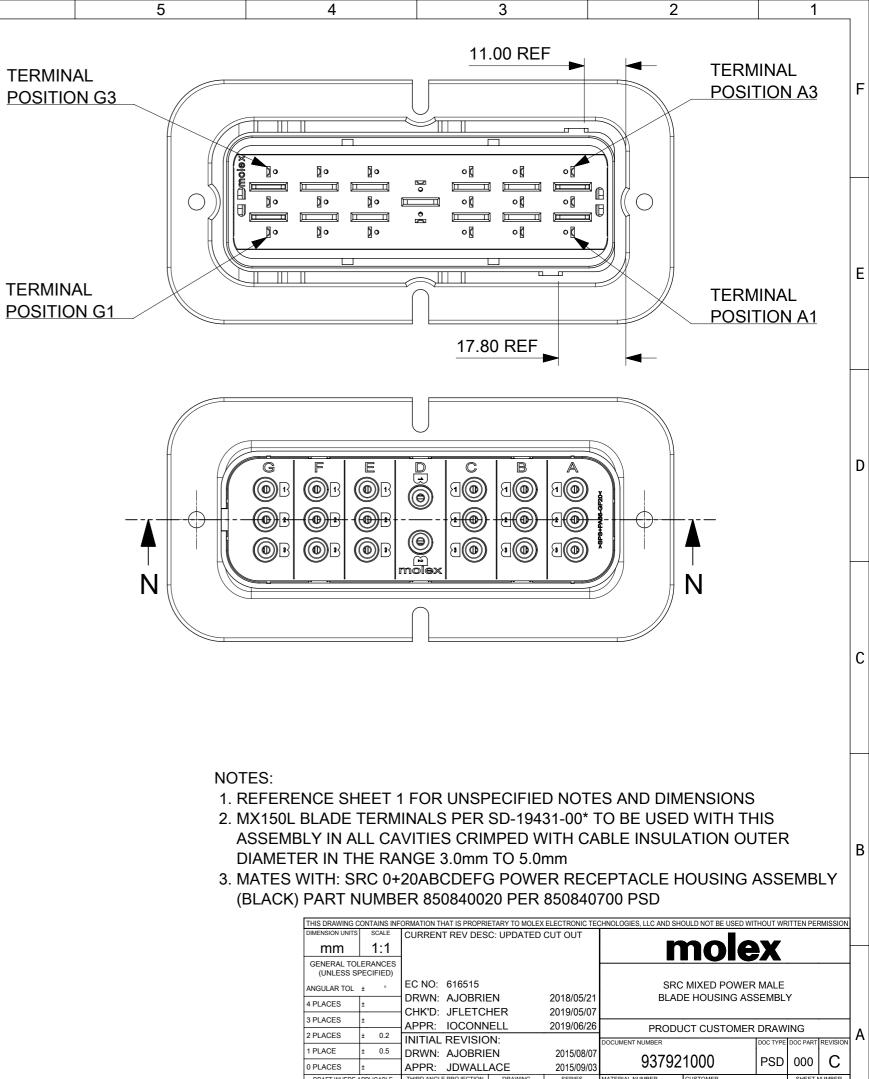


THIS DRAWING C	ON	TAINS INF	ORM	ATION TI	HAT IS PROPR
DIMENSION UNITS		SCALE	CU	RREN	T REV DES
mm		1:1			
GENERAL TOL (UNLESS SP					
ANGULAR TOL	±	٥	EC	NO:	616515
4 PLACES	±		DF	RWN:	AJOBRI
	-		Cŀ	HK'D:	JFLETC
3 PLACES	±		AF	PR:	IOCON
2 PLACES	±	0.2	IN	ITIAL	REVISIO
1 PLACE	±	0.5	DF	RWN:	AJOBRI
0 PLACES	±		AF	PR:	JDWALI
DRAFT WHERE A	APP	LICABLE	THI	RD ANGLI	E PROJECTION
MUST RE WITHIN DIME				¢	$-\Box$
 4	_				

DOCUMENT STAT	TUS P1	RELEASE DATE	2019/06/26	12:45:57			
FORMAT: master-tb- REVISION: H DATE: 2018/01/18		9		8	7	6	5



6



SECTION N-N

ACC	ACCEPTABLE CABLE INSULATION Ø RANGES (mm) - NOTE 2									
	CAVITY SET									
G	G F E D C B A									
3.0 - 5.0	3.0 - 5.0 3.0 - 5.0 3.0 - 5.0 3.0 - 5.0 3.0 - 5.0 3.0 - 5.0 3.0 - 5.0									

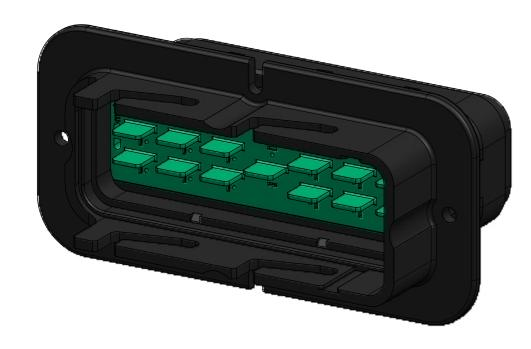
4	MALE BACK SEAL	1	RUST RED					
3	MALE REAR COVER	1	BLACK					
2	MALE FRONT COVER	1	GREEN					
1	MALE HOUSING	1	BLACK					
No.	No. DESCRIPTION QTY COLOUR							
	BILL OF MATERIAL							

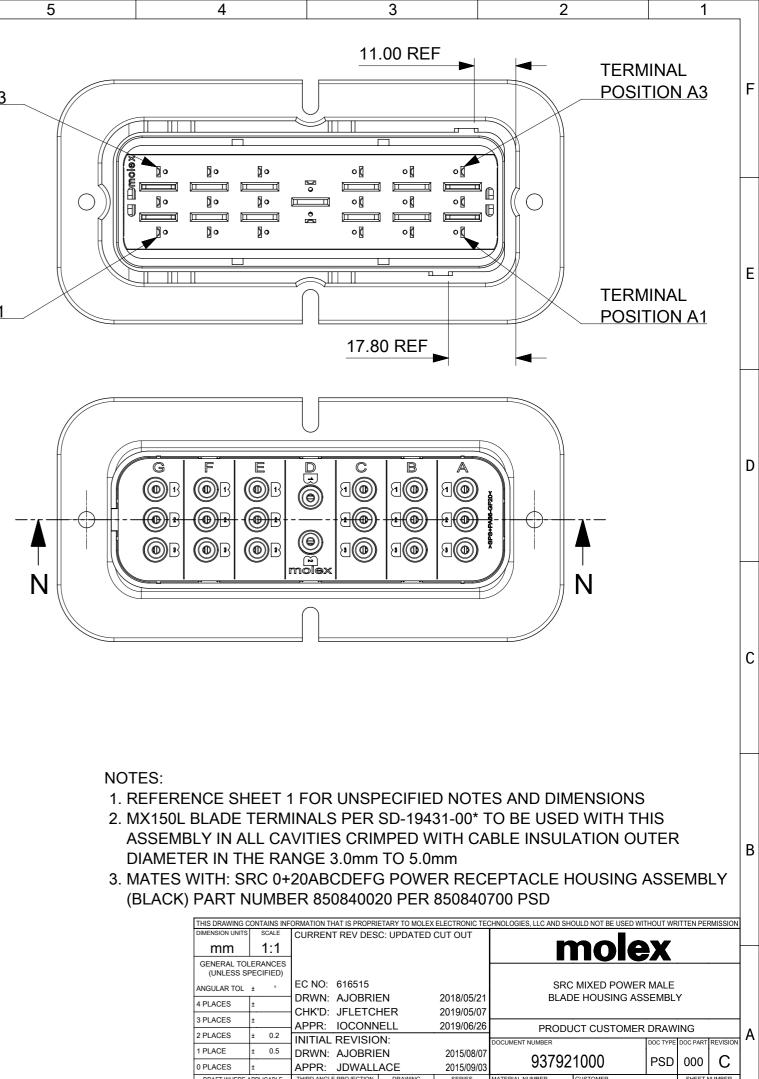
D

C

B

Α





A3-SIZE 93792

3

937920020

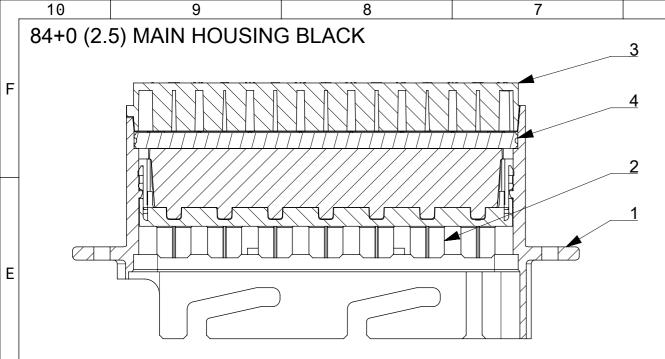
2

GENERAL MARKET

7 OF 16

THIS DRAWING C	ONT	AINS INF	ORM	ATION TI	HAT IS PROPP
DIMENSION UNITS		SCALE	CU	RREN	T REV DE
mm		1:1			
GENERAL TOL (UNLESS SP					
ANGULAR TOL	±	۰	EC	NO:	616515
4 PLACES	±				AJOBRI
3 PLACES	±				JFLETC
2 PLACES	±	0.2			REVISI
1 PLACE	±	0.5			AJOBRI
0 PLACES	±				JDWAL
DRAFT WHERE A			THI	RD ANGL	E PROJECTION
MUST RE WITHIN DIME				¢	$ \rightarrow$
1					

DOCUMENT STA	TUS P1	RELEASE DATE	2019/06/26	12:45:57			
FORMAT: master-tb-mod-A3 REVISION: H DATE: 2018/01/18		9		8	7	6	5



SECTION P-P

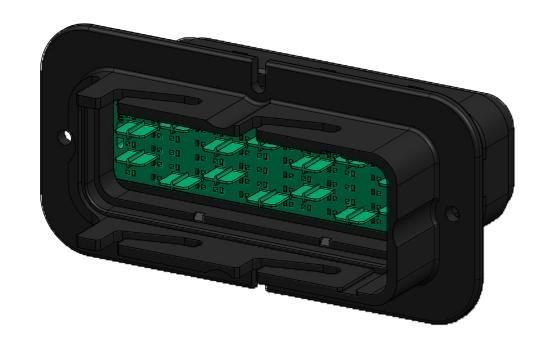
ACCEPTABLE CABLE INSULATION Ø RANGES (mm) - NOTES 2 & 3										
(COMBINATIONS OF CABLES PER NOTES 2 & 3 ALLOWED IN B & F)										
CAVITY SET										
G F E D C B A										
1.5 - 2.7 1.5 - 3.0 1.5 - 2.7 1.5 - 2.7 1.5 - 2.7 1.5 - 3.0 1.5 - 2.7										

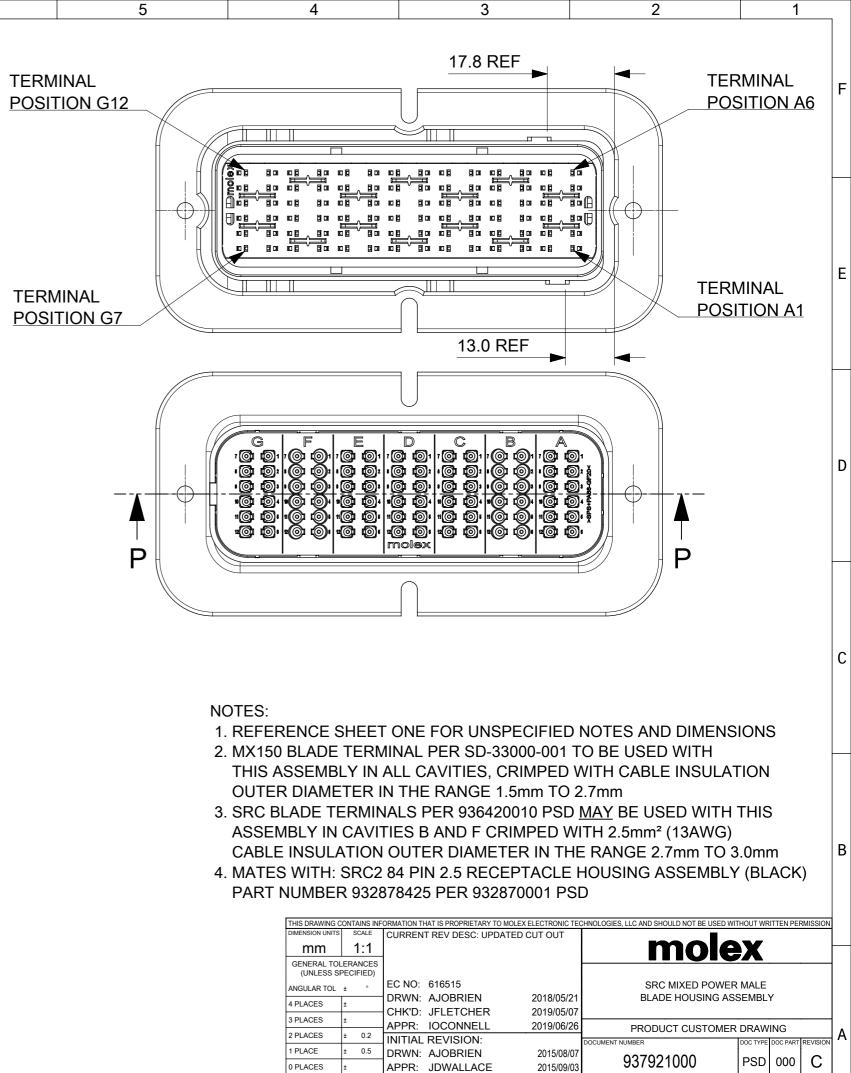
4	MALE BACK SEAL	1	RUST RED				
3	MALE REAR COVER	1	BLACK				
2	MALE FRONT COVER	1	GREEN				
1	MALE HOUSING	1	BLACK				
No.	No. DESCRIPTION QTY COLOUR						
	BILL OF MATERIAL						

D

С

В





6

THIS DRAWING C DIMENSION UNITS		<u> </u>	-	T REV DE
mm	1:1			
GENERAL TOL (UNLESS SF		]		
ANGULAR TOL	±°	EC	NO:	616515
4 PLACES	±	DF	RWN:	AJOBR
3 PLACES	±	-		JFLETC IOCONI
2 PLACES	± 0.2			REVISI
1 PLACE	± 0.5	1		AJOBR
0 PLACES	±	AF	PR:	JDWAL
DRAFT WHERE A		THI	RD ANGL	E PROJECTION
MUST REI WITHIN DIME			•	$- \square$

A3-SIZE 93792

3

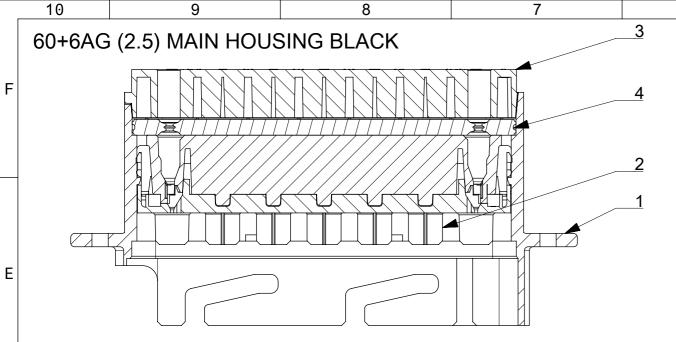
GENERAL MARKET

8 OF 16

1

937928425

DOCUMENT STA	TUS P1 RELEASE DATE	2019/06/26 12:45:57				
FORMAT: master-tb-pod-A3 REVISION: H DATE: 2018/01/18	9	8	7	6	5	



# SECTION R-R

ACCEPTABLE CABLE INSULATION Ø RANGES (mm) - NOTES 2, 3 & 4									
(COMBINATIONS OF CABLES PER NOTES 2 & 3 ALLOWED IN B & F)									
	CAVITY SET								
G	G F E D C B A								
3.0 - 5.0	3.0 - 5.0 1.5 - 3.0 1.5 - 2.7 1.5 - 2.7 1.5 - 2.7 1.5 - 3.0 3.0 - 5.0								

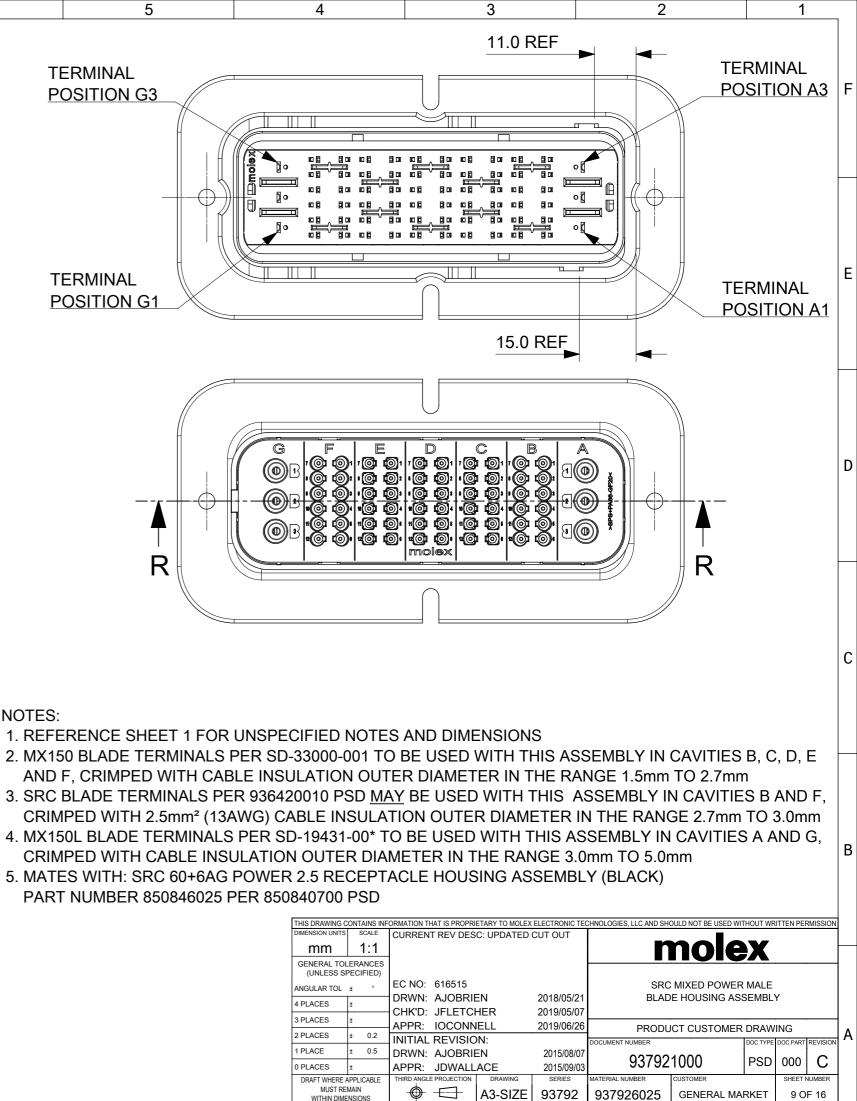
4	MALE BACK SEAL	1	RUST RED				
3	MALE REAR COVER	1	BLACK				
2	MALE FRONT COVER	1	GREEN				
1	MALE HOUSING	1	BLACK				
No.	No. DESCRIPTION QTY COLOUR						
	BILL OF MATERIAL						

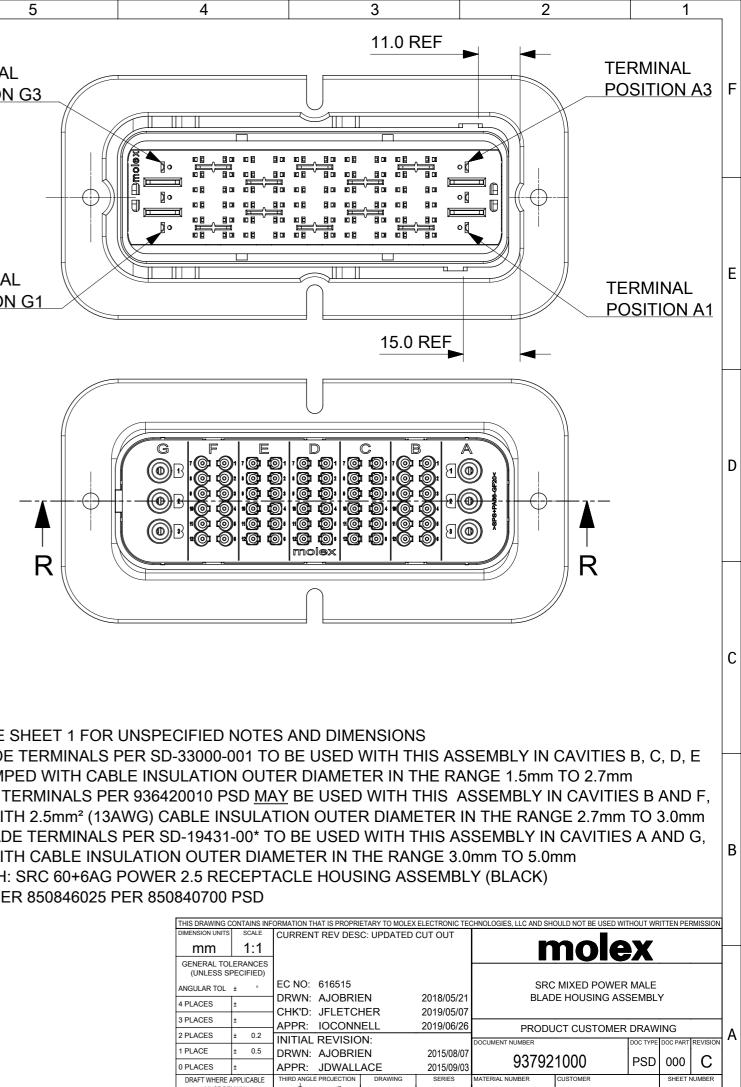
D

С

В







3

9 OF 16

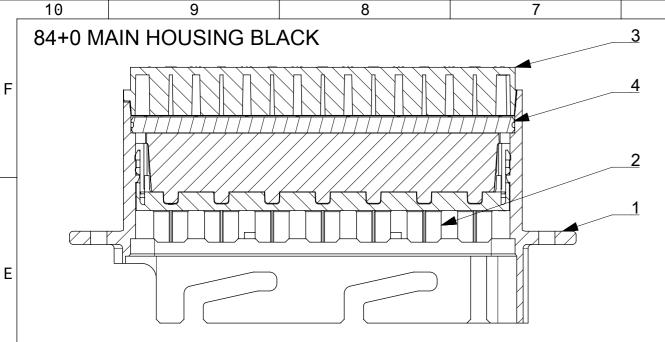
2

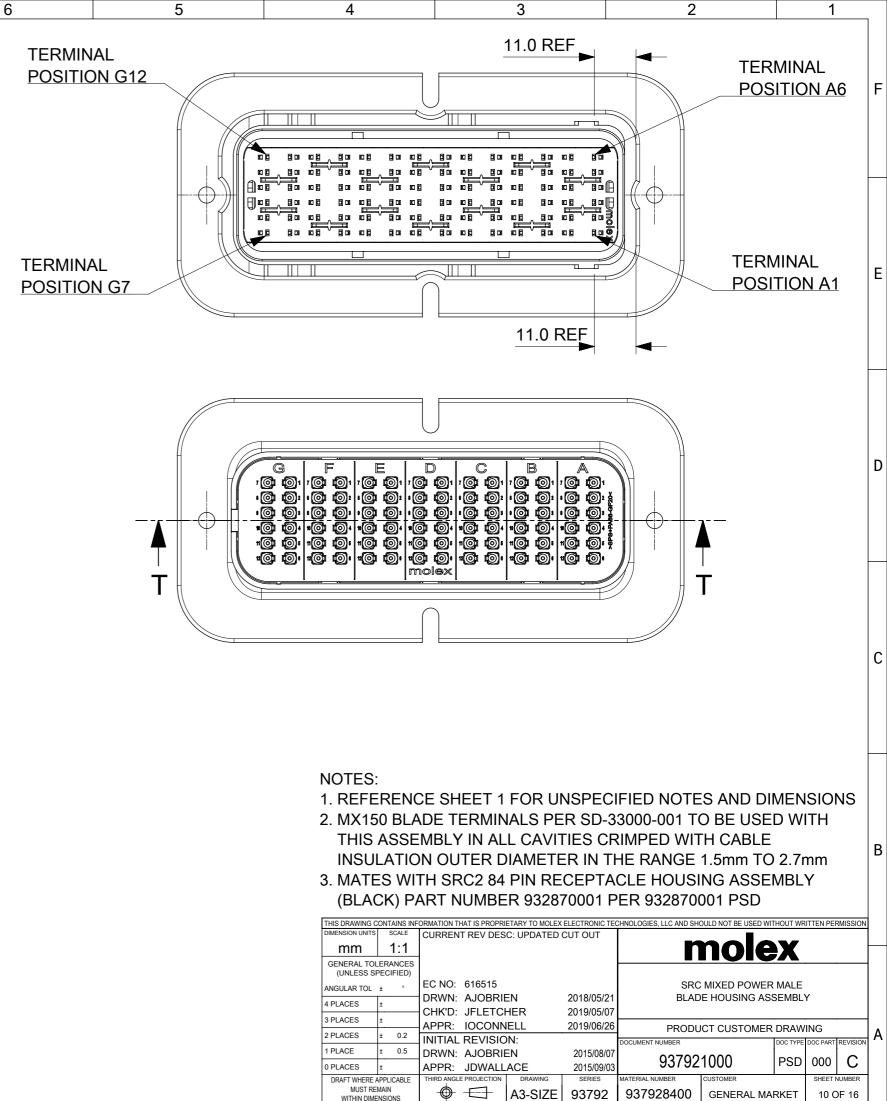
NOTES:

- PART NUMBER 850846025 PER 850840700 PSD

THIS DRAWING C	ONT	TAINS INF	ORM	ATION TI	HAT IS PROPI
DIMENSION UNITS		SCALE	CU	RREN	T REV DE
mm		1:1			
GENERAL TOL (UNLESS SF					
ANGULAR TOL	±	۰	EC	NO:	616515
			DF	RWN:	AJOBR
4 PLACES	±		CF	IK'D	JFLETC
3 PLACES	±				IOCON
2 PLACES	±	0.2			REVISI
1 PLACE	±	0.5	1		AJOBR
0 PLACES	±		AF	PR:	JDWAL
DRAFT WHERE A	APPL	ICABLE	THI	RD ANGLI	E PROJECTION
MUST REI WITHIN DIME		-		$\odot$	$\ominus$
4					

						MUST REMAIN	
DOCUMENT STAT	TUS P1 RELEASE DATE 2	019/06/26 12:45:57				WITHIN DIMENSIONS	- <b>O</b>
FORMAT: master-tb-cod-A3 REVISION: H DATE: 2018/01/18	9	8	7	6	5	4	





SECTION T-T

ACCEPTABLE CABLE INSULATION Ø RANGES (mm) - NOTE 2								
	CAVITY SET							
G	G F E D C B A							
1.5 - 2.7	1.5 - 2.7 1.5 - 2.7 1.5 - 2.7 1.5 - 2.7 1.5 - 2.7 1.5 - 2.7 1.5 - 2.7							

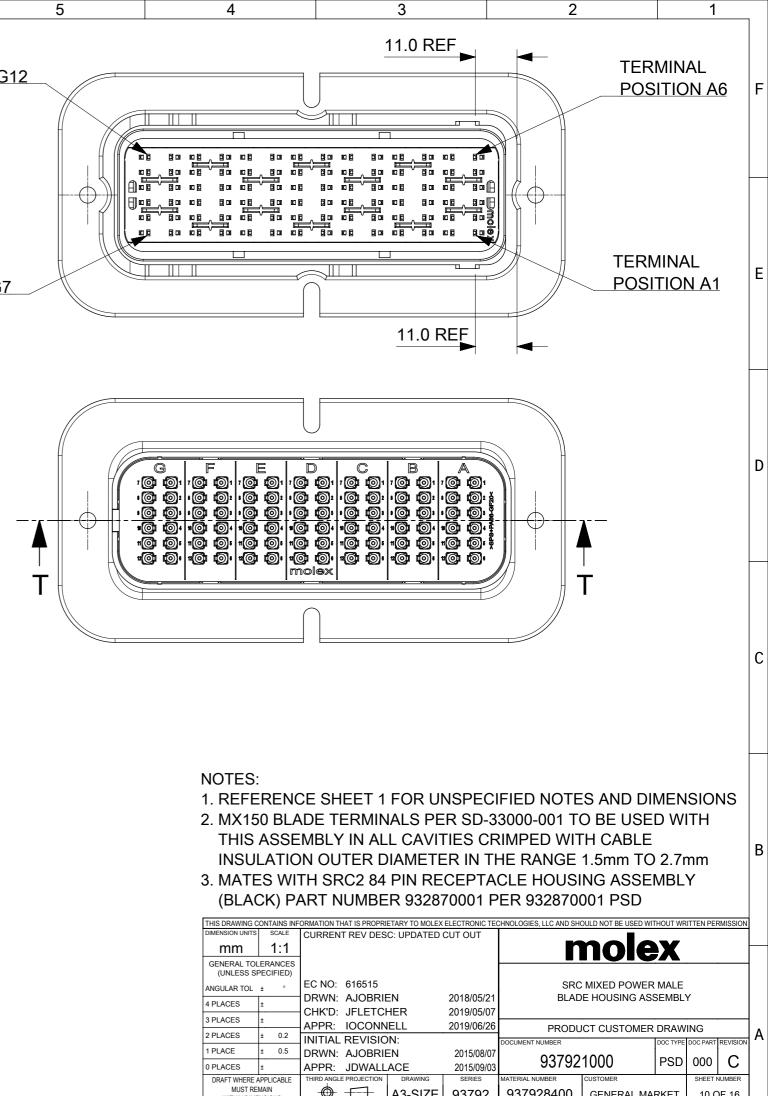
4	MALE BACK SEAL	1	RUST RED				
3	MALE REAR COVER	1	BLACK				
2	MALE FRONT COVER	1	GREEN				
1	MALE HOUSING	1	BLACK				
No.	No. DESCRIPTION QTY COLOUR						
	BILL OF MATERIAL						

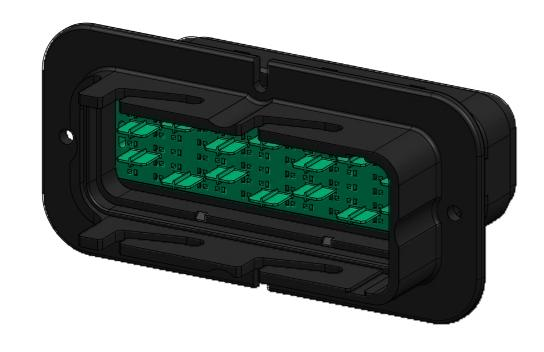
D

C

B

A



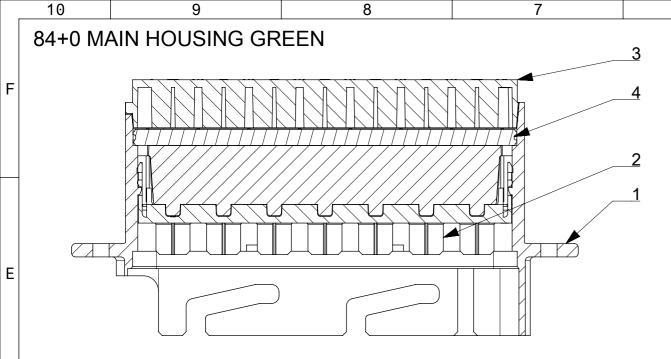


11120	LP			IERL
3. MATE	ES	WI	TH SF	RC2 84
(BLAC	CK	() P/	ART N	IUMBE
THIS DRAWING C	ONT	AINS INF	ORMATION TI	HAT IS PROPP
DIMENSION UNITS	5	CALE	CURREN	T REV DE
mm	·	1:1		
GENERAL TOL (UNLESS SI				
ANGULAR TOL	±	٥		616515
4 PLACES	±			AJOBR
3 PLACES	±			JFLETC
	<u> </u>		APPR:	IOCON
2 PLACES	± 1	0.2	INITIAI	REVISI

						MUST REMAIN	
DOCUMENT STAT	TUS P1 RELEASE DATE	2019/06/26 12:45:57				WITHIN DIMENSIONS	
FORMAT: master-tb-mod-A3 REVISION: H DATE: 2018/01/18	9	8	7	6	5	4	

3

2



SECTION Y-Y

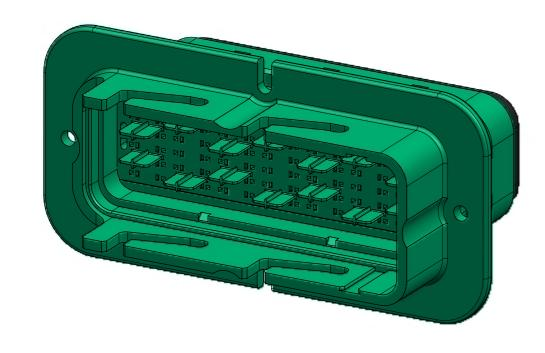
ACC	ACCEPTABLE CABLE INSULATION Ø RANGES (mm) - NOTE 2								
	CAVITY SET								
G	G F E D C B A								
1.5 - 2.7	1.5 - 2.7 1.5 - 2.7 1.5 - 2.7 1.5 - 2.7 1.5 - 2.7 1.5 - 2.7 1.5 - 2.7								

4	MALE BACK SEAL	1	RUST RED				
3	MALE REAR COVER	1	BLACK				
2	MALE FRONT COVER	1	GREEN				
1	MALE HOUSING	1	GREEN				
No.	No. DESCRIPTION QTY COLOUR						
	BILL OF MATERIAL						

D

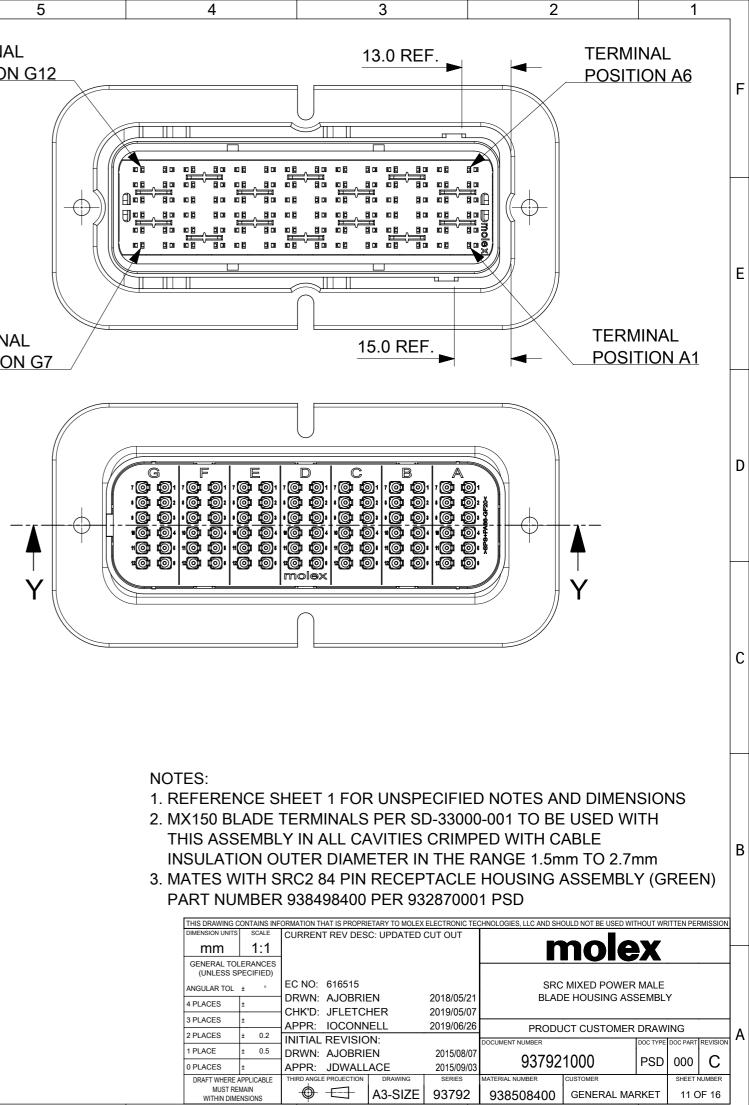
C

B



v							
TERMINAL POSITION G12						=	
		5					
	·						
		2		L		 	
]]	- V						
TERMINAL						 	
/	/						_
POSITION G7							_

6

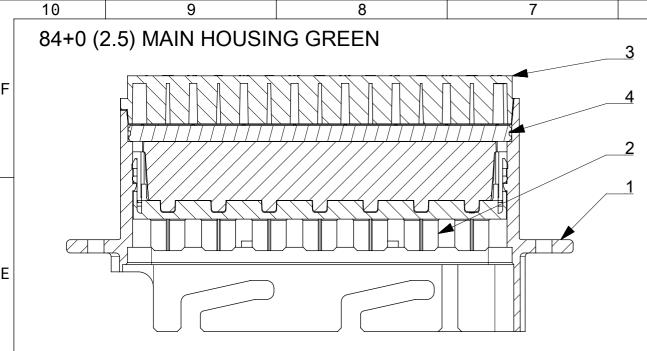


THIS DRAWING C	ONT	AINS INF	ORM	ATION TI	HAT IS PROPR
DIMENSION UNITS		SCALE	CU	RREN	T REV DES
mm	·	1:1			
GENERAL TOL (UNLESS SF					
ANGULAR TOL	±	۰	EC	NO:	616515
4 PLACES	±		DF	RWN:	AJOBRI
3 PLACES	±		Cŀ	IK'D:	JFLETC
	I.		AF	PR:	IOCON
2 PLACES	±	0.2	IN	ITIAL	REVISIO
1 PLACE	±	0.5	DF	RWN:	AJOBRI
0 PLACES	±		AF	PR:	JDWALI
DRAFT WHERE A		THI	RD ANGLI	E PROJECTION	
MUST REI WITHIN DIME			$\odot$	$\ominus$	
 4					

DOCUMENT STA	TUS P1 RELEASE DATE 2	019/06/26 12:45:57		-		WITHIN DIMENSIONS	$\Psi \pm$
FORMAT: master-tb cod-A3 REVISION: H DATE: 2018/01/18	9	8	7	6	5	4	

2

1



SECTION Z-Z

ACCEP	ACCEPTABLE CABLE INSULATION Ø RANGES (mm) - NOTES 2 & 3									
(COMBINATIONS OF CABLES PER NOTES 2 & 3 ALLOWED IN B & F)										
CAVITY SET										
G	G F E D C B A					A				
1.5 - 2.7	1.5 - 3.0	1.5 - 2.7	1.5 - 2.7	1.5 - 2.7	1.5 - 3.0	1.5 - 2.7				

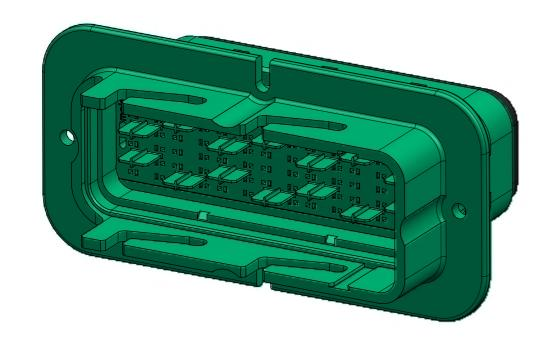
6

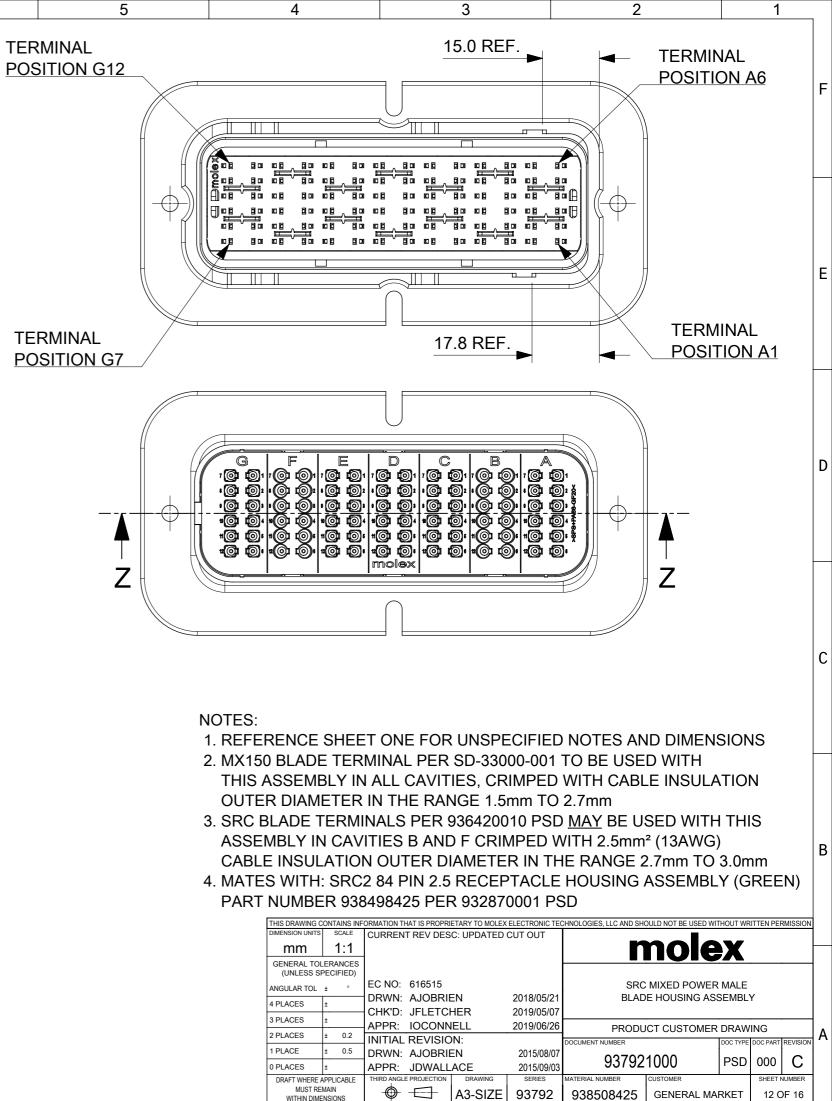
4	MALE BACK SEAL	1	RUST RED						
3	MALE REAR COVER	1	BLACK						
2	MALE FRONT COVER	1	GREEN						
1	MALE HOUSING	1	GREEN						
No.	DESCRIPTION	QTY	COLOUR						
	BILL OF MATERIAL								

D

С

В



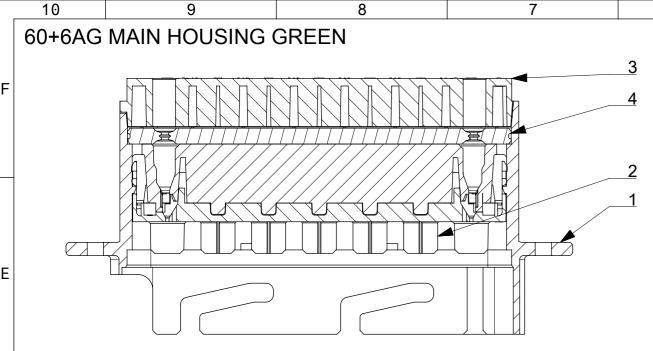


5

THIS DRAWING C	ONT	AINS INF	ORM/	ATION TI	HAT IS PROPR
DIMENSION UNITS	S	CALE	CU	RREN	T REV DES
mm	·	1:1			
GENERAL TOL (UNLESS SF					
ANGULAR TOL	±	۰	EC	; NO:	616515
4 PLACES	±				AJOBRI
3 PLACES	±				JFLETC
2 PLACES	±	0.2			REVISIO
1 PLACE	±	0.5	DF	RWN:	AJOBRI
0 PLACES	±		AF	PR:	JDWALI
DRAFT WHERE A	APPLI	CABLE	THI	RD ANGLI	E PROJECTION
MUST RE WITHIN DIME		NS		¢	$-\Box$
1					

DOCUMENT STAT	TUS P1	RELEASE DATE	2019/06/26	12:45:57		
FORMAT: master-tb- REVISION: H DATE: 2018/01/18		9		8	7	6

2



## SECTION V-V

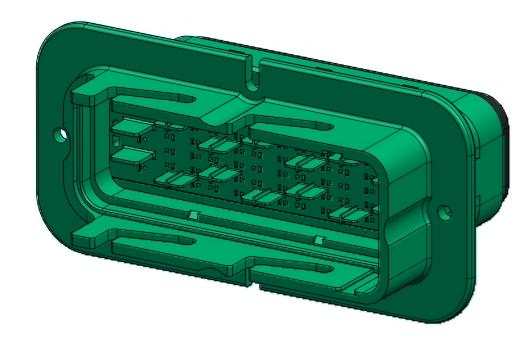
A	ACCEPTABLE CABLE INSULATION Ø RANGES (mm) - NOTES 2 & 3									
	CAVITY SET									
	G F E D C B A									
3.0	3.0 - 5.0 1.5 - 2.7 1.5 - 2.7 1.5 - 2.7 1.5 - 2.7 1.5 - 2.7 3.0 - 5.0									

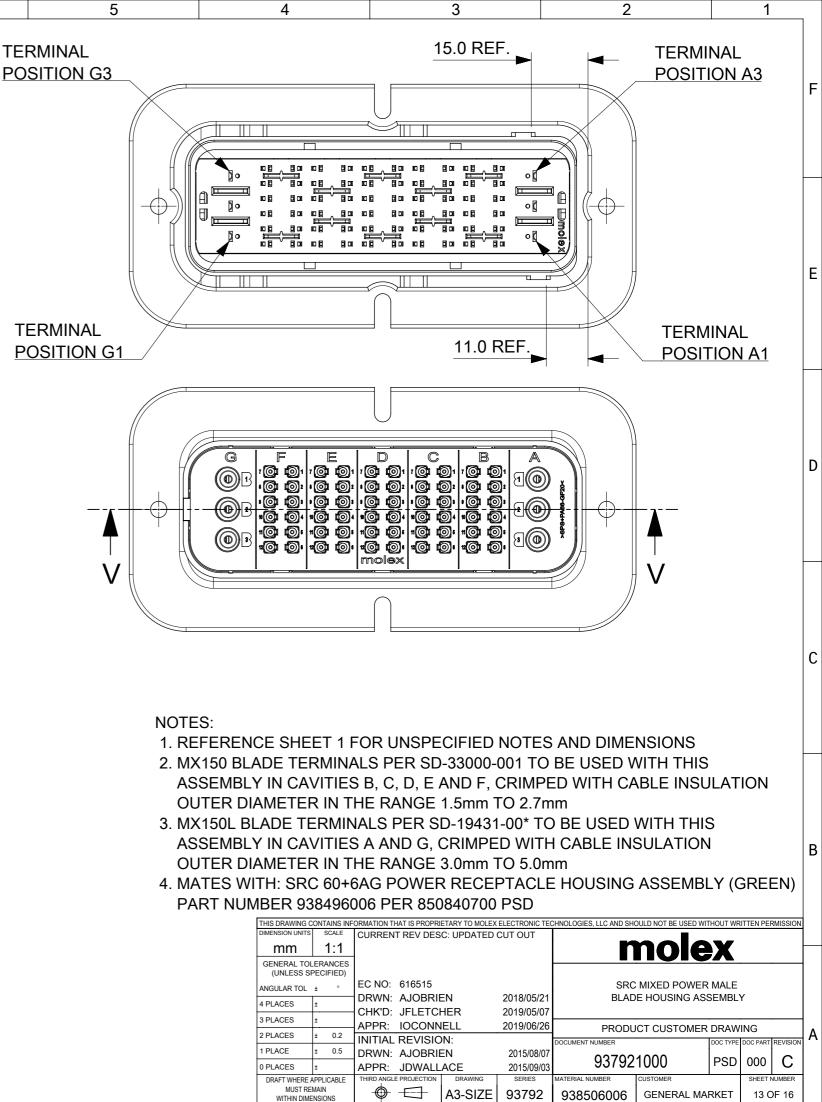
4	MALE BACK SEAL	1	RUST RED						
3	MALE REAR COVER	1	BLACK						
2	MALE FRONT COVER	1	GREEN						
1	MALE HOUSING	1	GREEN						
No.	DESCRIPTION	QTY	COLOUR						
	BILL OF MATERIAL								

D

C

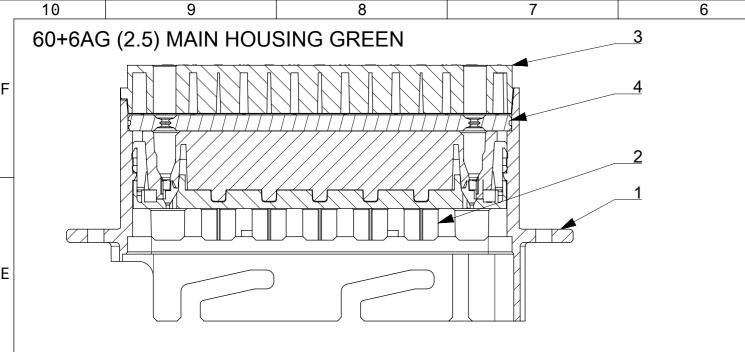
В





THIS DRAWING C	ONI	AINS INF	OKW/	ATION IF	HAT IS PROPH
DIMENSION UNITS	s	CALE	CU	RREN	T REV DES
mm	·	1:1			
GENERAL TOL (UNLESS SF					
ANGULAR TOL	±	۰	EC	NO:	616515
4 PLACES	±		DF	RWN:	AJOBRI
3 PLACES			Cŀ	IK'D:	JFLETC
	±		AF	PR:	IOCON
2 PLACES	±	0.2	IN	ITIAL	REVISIO
1 PLACE	±	0.5	DF	RWN:	AJOBRI
0 PLACES	±		AF	PR:	JDWALI
DRAFT WHERE A	APPLI	THI	RD ANGLE	PROJECTION	
MUST REI WITHIN DIME			•	$\ominus$	
 4					

DOCUMENT STAT	TUS	P1	RELEASE DATE	201	9/06/26	12:45:57	
FORMAT: master-tb-mod-A3 REVISION: H			g			8	



## SECTION W-W

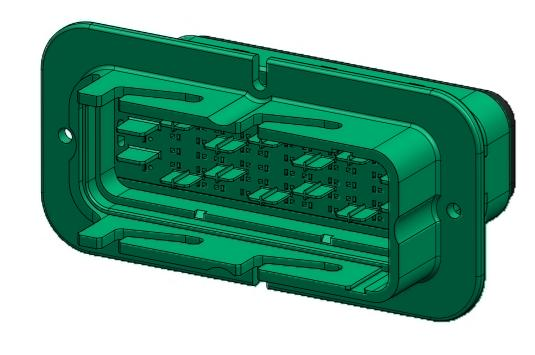
ACCEPT	ACCEPTABLE CABLE INSULATION Ø RANGES (mm) - NOTES 2, 3 & 4									
(COMBINATIONS OF CABLES PER NOTES 2 & 3 ALLOWED IN B & F)										
CAVITY SET										
G	G F E D C B A					A				
3.0 - 5.0	1.5 - 3.0	1.5 - 2.7	1.5 - 2.7	1.5 - 2.7	1.5 - 3.0	3.0 - 5.0				

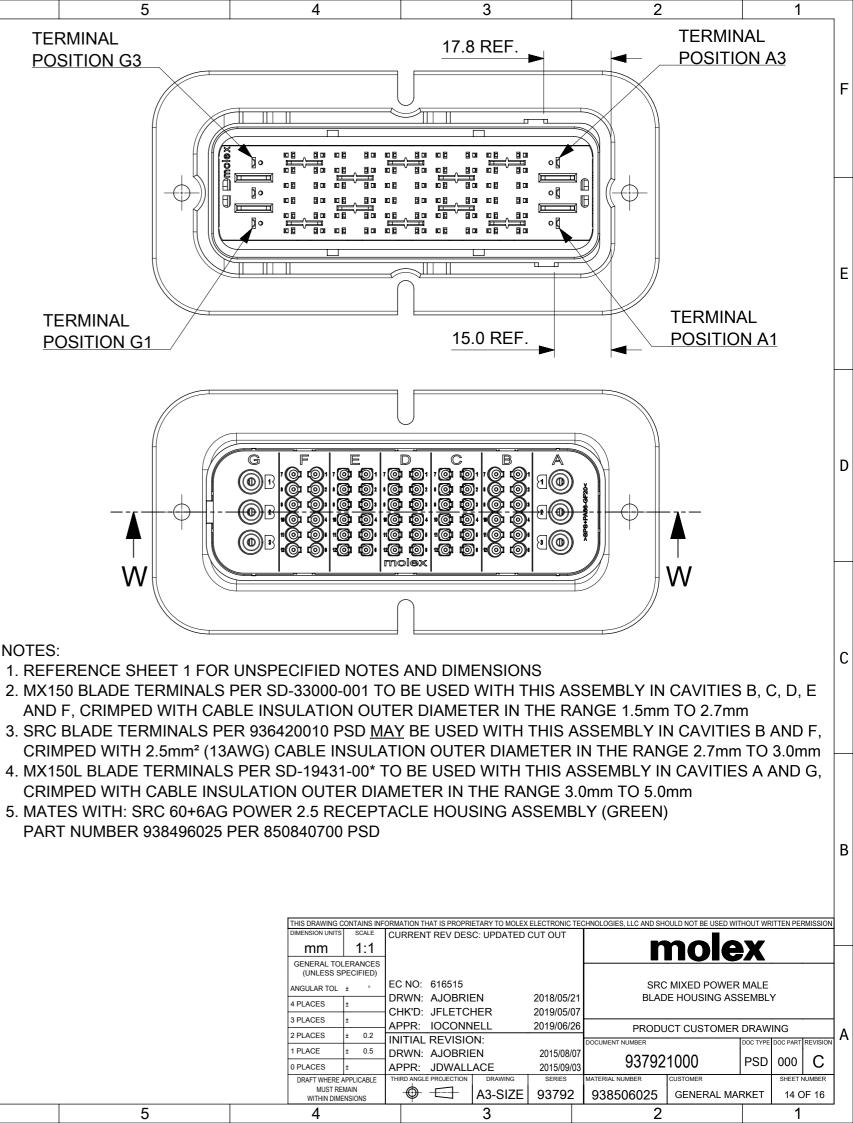
4	MALE BACK SEAL	1	RUST RED		
3	MALE REAR COVER	1	BLACK		
2	MALE FRONT COVER	1	GREEN		
1	MALE HOUSING	1	GREEN		
No.	DESCRIPTION	QTY	COLOUR		
BILL OF MATERIAL					

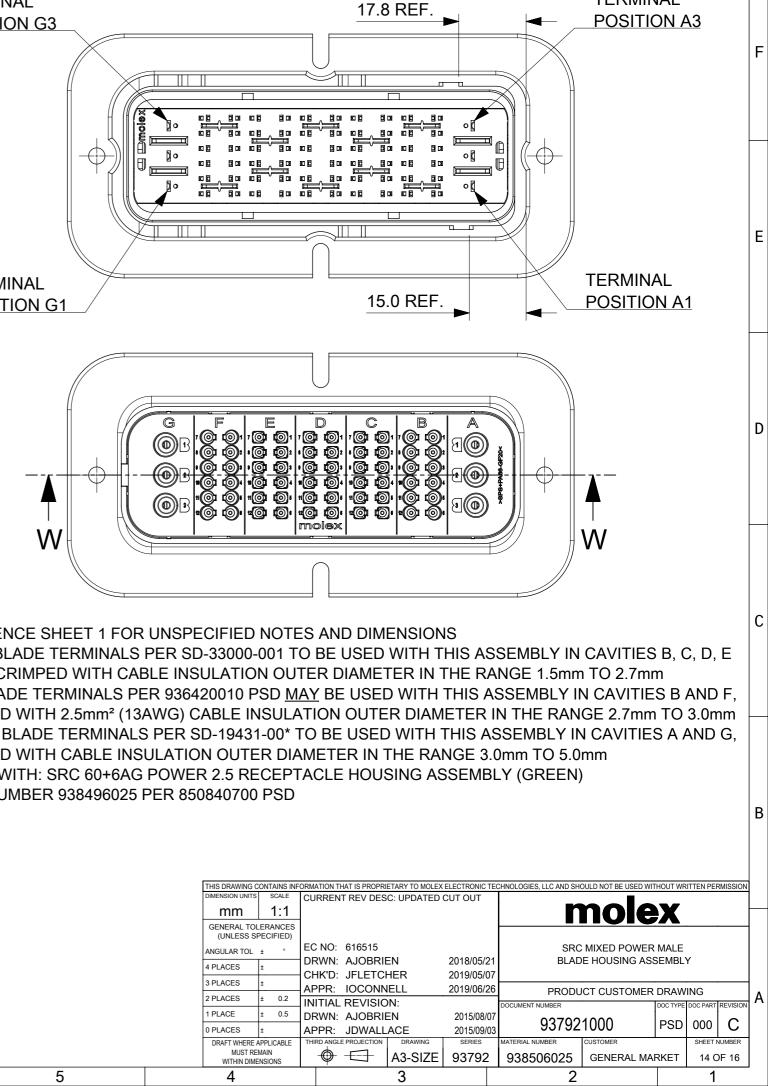
D

С

В





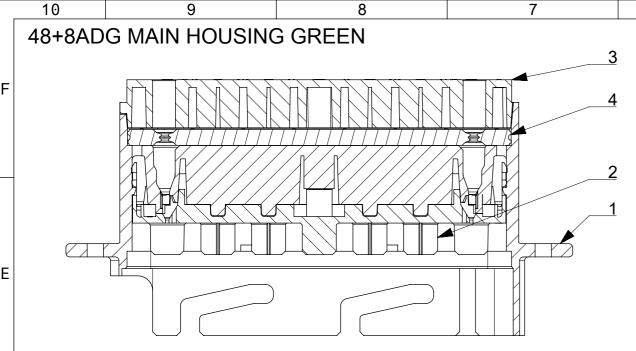


### NOTES:

- PART NUMBER 938496025 PER 850840700 PSD

THIS DRAWING C	ONTAINS INF	ORM/	ATION TI	HAT IS PROPI
DIMENSION UNITS	SCALE	CURRENT REV D		
mm	1:1			
GENERAL TOL (UNLESS SF				
ANGULAR TOL	±°	EC	; NO:	616515
4 PLACES	±	DF	RWN:	AJOBR
	÷	CF	IK'D:	JFLETC
3 PLACES	±	AF	PR∙	IOCON
2 PLACES	± 0.2			REVISI
1 PLACE	± 0.5	DF	RWN:	AJOBR
0 PLACES	±	AF	PR:	JDWAL
DRAFT WHERE A	APPLICABLE	THI	RD ANGLI	E PROJECTION
MUST RE WITHIN DIME			•	$\ominus$
4				

DOCUMENT STA	TUS P1	RELEASE DATE	2019/06/26	12:45:57				MUST REMAIN WITHIN DIMENSIONS	$\odot$
FORMAT: master-tb.mod-A3 REVISION: H DATE: 2018/01/18		9		8	7	6	5	4	



SECTION U-U

ACCEPTABLE CABLE INSULATION Ø RANGES (mm) - NOTES 2 & 3							
	CAVITY SET						
G	F	E	D	С	В	A	
3.0 - 5.0	1.5 - 2.7	1.5 - 2.7	3.0 - 5.0	1.5 - 2.7	1.5 - 2.7	3.0 - 5.0	

6

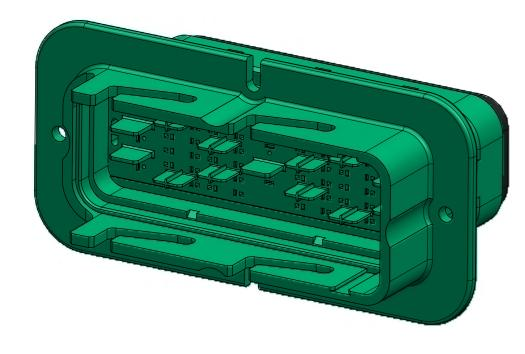
4	MALE BACK SEAL	1	RUST RED		
3	MALE REAR COVER	1	BLACK		
2	MALE FRONT COVER	1	GREEN		
1	MALE HOUSING	1	GREEN		
No.	DESCRIPTION	QTY	COLOUR		
BILL OF MATERIAL					

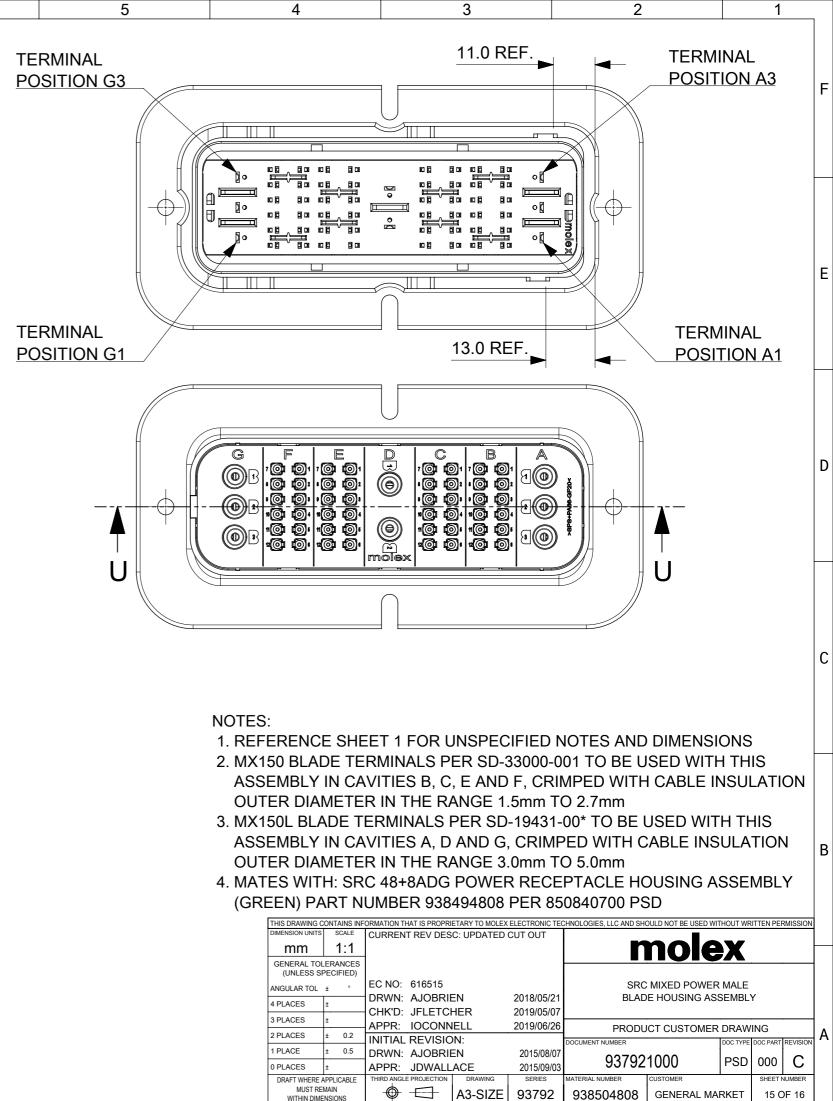
D

C

B

Α



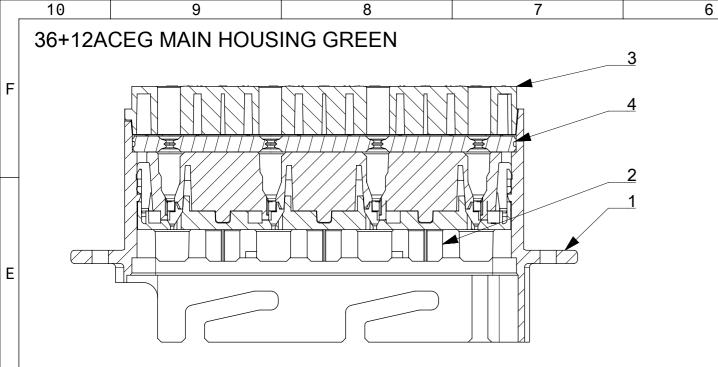


THIS DRAWING C	ONT/	AINS INF	FORMATION THAT IS PROPR			
DIMENSION UNITS	s	CALE	CU	RREN	T REV DES	
mm	1	1:1				
GENERAL TOL (UNLESS SF						
ANGULAR TOL	±	۰	-		616515	
4 PLACES	±		DF	RWN:	AJOBRI	
3 PLACES			Cŀ	IK'D:	JFLETC	
3 PLACES	±		AF	PR:	IOCONN	
2 PLACES	±	0.2	IN	ITIAL	REVISIO	
1 PLACE	±	0.5	DF	RWN:	AJOBRI	
0 PLACES	±		AF	PR:	JDWALL	
DRAFT WHERE A	APPLI	CABLE	THI	RD ANGLI	E PROJECTION	
MUST RE WITHIN DIME		NS		•	$- \bigcirc +$	
 4						

3

DOCUMENT STA	TUS P1	RELEASE DATE	2019/06/26	12:45:57			-
FORMAT: master-tb- REVISION: H DATE: 2018/01/18		9		8	7	6	5

2



### SECTION X-X

ACCEPTABLE CABLE INSULATION Ø RANGES (mm) - NOTES 2 & 3							
	CAVITY SET						
G	F	E	D	С	В	А	
3.0 - 5.0	1.5 - 2.7	3.0 - 5.0	1.5 - 2.7	3.0 - 5.0	1.5 - 2.7	3.0 - 5.0	


4	MALE BACK SEAL	1	RUST RED		
3	MALE REAR COVER	1	BLACK		
2	MALE FRONT COVER	1	GREEN		
1	MALE HOUSING	1	GREEN		
No.	DESCRIPTION	QTY	COLOUR		
BILL OF MATERIAL					

D

C

B

AT: master-tb-cod-A



8

7

6

5

DOCUMENT STATUS P1 RELEASE DATE 2019/06/26 12:45:57

9

### TERMINAL POSITION G3 0 0 TERMINAL POSITION G1 G Ε D C ଢ଼ିଇଡ଼ିଇଡ଼ି ଡ଼ିଭୂଭୂଭୂଭୂ <u></u> 10 <u>@</u>! -**O**B 30 molex Х

5

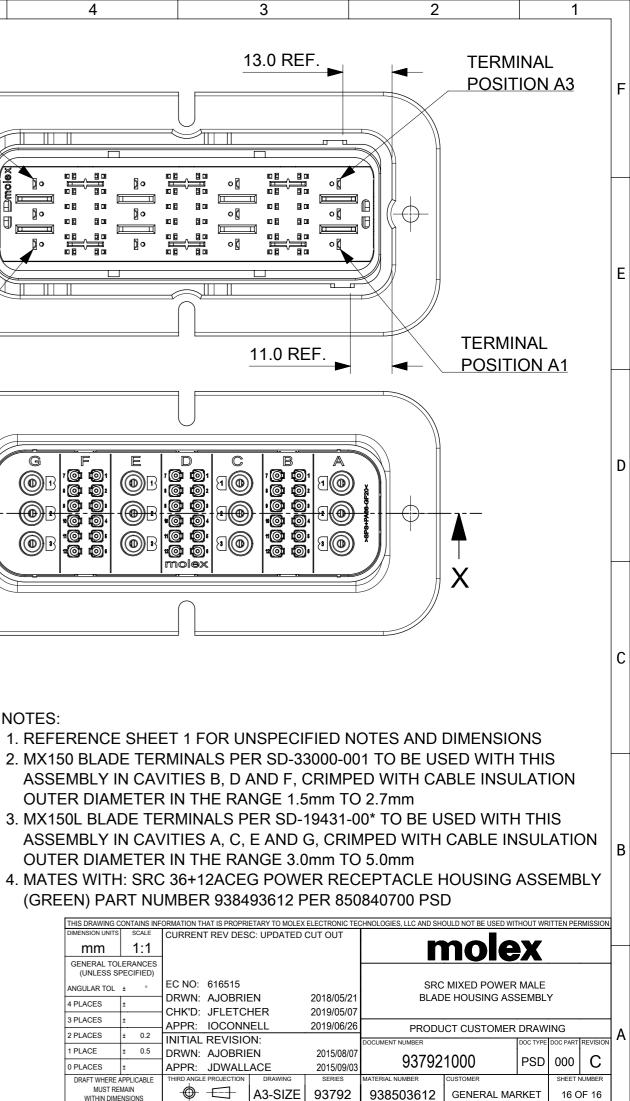
4

### NOTES:

- OUTER DIAMETER IN THE RANGE 1.5mm TO 2.7mm OUTER DIAMETER IN THE RANGE 3.0mm TO 5.0mm
  - (GREEN) PART NUMBER 938493612 PER 850840700 PSD

THIS DRAWING C	UN	AINS INF	ORM	ATION T	HAT IS PROPE
DIMENSION UNITS		SCALE	CU	RREN	T REV DE
mm		1:1			
GENERAL TOL (UNLESS SP					
ANGULAR TOL	±	٥	EC	NO:	616515
4 PLACES	±		DF	RWN:	AJOBR
			Cŀ	HK'D:	JFLETC
3 PLACES	±		AF	PR:	IOCON
2 PLACES	±	0.2	IN	ITIAL	REVISI
1 PLACE	±	0.5	DF	RWN:	AJOBR
0 PLACES	±		AF	PR:	JDWAL
DRAFT WHERE APPLICABLE			THI	RD ANGLI	E PROJECTION
MUST RE WITHIN DIME				•	$\ominus$
 1					

3



2