Mounting Option
No Mounting Lugs

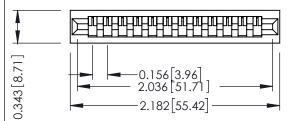
Contact Detail

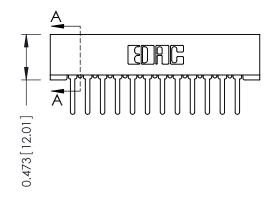
PC Tail .046x.013(1.17x0.33) - Tail LG=.358(9.09) .156 [3.96] Contact Spacing x .200 [5.08] Row Spacing THIS IS A C.A.D. GENERATED DRAWING DO NOT MAKE MANUAL REVISIONS TO MASTER.



ORIGINAL

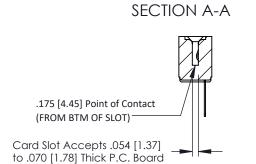
1





See Accompanying Pages for:

- Contact Bend Details
- Mounting Options



307 ENG MASTER

OF 3

ISSUE

DATE: AUG. 11/09

DATE:

SHEET 1

ACAD REFERENCE NO. 307 / 357 Card Edge Connector DRAWN: J.LEE Part Number: 357-012-427-101 CHECKED: **EDAC INC** SCALE: NTS THESE DRAWINGS AND SPECIFICATIONS ARE THE PROPERTY OF EDAC INC.,AND TORONTO, ONTARIO SHALL NOT BE REPRODUCED, OR COPIED DRAWING NUMBER CANADA OR USED AS THE BASIS FOR THE MANUFACTURE OR SALE OF APPARATUS 307 Assembly YOUR CONNECTION TO QUALITY & SERVICE WITHOUT WRITTEN PERMISSION.



