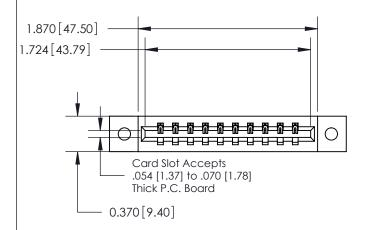
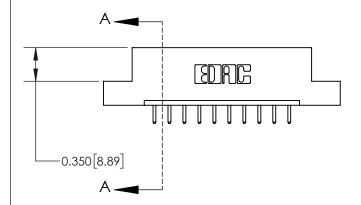
Mounting Option

02-.128 (3.25) Dia. Mounting Holes

Contact Detail

520-P.C. Tail .030x.018(0.76x0.46) - Tail LG=.175(4.45) .156 [3.96] Contact Spacing x .200 [5.08] Row Spacing





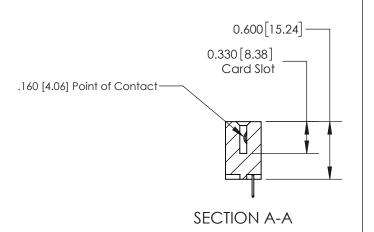
See Accompanying Page for: Contact Bend Details

THIS IS A C.A.D. GENERATED DRAWING DO NOT MAKE MANUAL REVISIONS TO MASTER.



ISSUE NUMBER

ORIGINAL



837/887 Series High Temp Card Edge Connector Part Number: 837-010-520-102

YOUR CONNECTION TO QUALITY & SERVICE

EDAC INC TORONTO, ONTARIO CANADA

THESE DRAWINGS AND SPECIFICATIONS ARE THE PROPERTY OF EDAC INC., AND SHALL NOT BE REPRODUCED, OR COPIED OR USED AS THE BASIS FOR THE MANUFACTURE OR SALE OF APPARATUS WITHOUT WRITTEN PERMISSION.

ACAD REFERENCE NO.	837 ENG MASTER		
DRAWN: J.LEE	DATE: OCT. 06/09		
CHECKED:	DATE:		
SCALE: NTS	SHEET 1 OF 2		
DRAWING NUMBER	ISSUE		
837 Assembly	1		



ISSUE NUMBER

ORIGINAL

1



837/887 Series High Temp Card Edge Connector Contact Bend Detail		ACAD REFERENCE NO.	837 ENG MASTER	
		DRAWN: J.LEE	DATE: OCT. 06/09	
		CHECKED:	DATE:	
EDAC INC	TORONTO, ONTARIO CANADA ARE THE PROPERTY OF EDAC INC.,AND SHALL NOT BE REPRODUCED,OR COPIED OR USED AS THE BASIS FOR THE MANUFACTURE OR SALE OF APPARATUS	SCALE: NTS	SHEET	2 OF 2
TORONTO, ONTARIO		DRAWING NUMBER	•	ISSUE
MANUF		837 Assembly		1