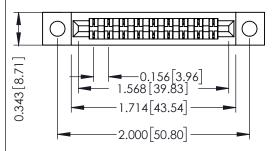
Mounting Option
.128 (3.25) Dia. Mounting Holes

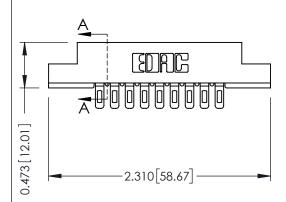
Contact Detail

Wire Hole .089x.014(2.29x0.36) - Tail LG=.213(5.41) .156 [3.96] Contact Spacing x .200 [5.08] Row Spacing THIS IS A C.A.D. GENERATED DRAWING DO NOT MAKE MANUAL REVISIONS TO MASTER.



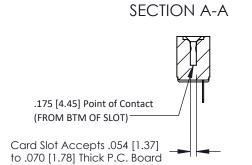
ISSUE NUMBER
ORIGINAL (





See Accompanying Pages for:

- Contact Bend Details
- Mounting Options



ACAD REFERENCE NO.

NTS

DRAWING NUMBER

J.LEE

307 Assembly

DRAWN:

SCALE:

CHECKED:

307 ENG MASTER

OF 3

ISSUE

DATE: AUG. 11/09

DATE:

SHEET

307 / 357 Card Edge Connector
Part Number: 357-009-401-102

EDAC INC
TORONTO, ONTARIO
CANADA
YOUR CONNECTION TO QUALITY & SERVICE

THESE DRAWINGS AND SPECIFICATIONS
ARE THE PROPERTY OF EDAC INC., AND
SHALL NOT BE REPRODUCED, OR COPIED
OR USED AS THE BASIS FOR THE
MANUFACTURE OR SALE OF APPARATUS
WITHOUT WRITTEN PERMISSION.



