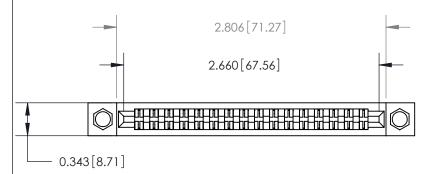
Mounting Option

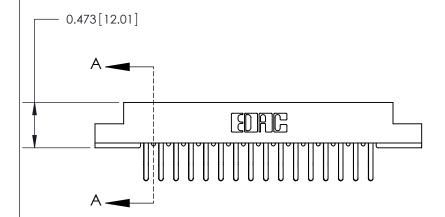
.156 (3.96) Dia. Mounting Holes

Contact Detail

Extender Board Bend (Code 522 Contacts)

.156 [3.96] Contact Spacing x .200 [5.08] Row Spacing





THIS IS A C.A.D. GENERATED DRAWING DO NOT MAKE MANUAL REVISIONS TO MAS

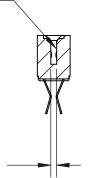


ISSUE NUMBER

ORIGINAL

SECTION A-A

.095 [2.41] Point of Contact (Measured from bottom of Card Slot) -



Card Slot Accepts .054 [1.37] to .070 [1.78] Thick P.C. Board

See Accompanying Page for:

Contact Bend Details

807/857 Series High Temp Card Edge Connector
Part Number: 807-032-560-204

VO	MINIEC	TION :

TORONTO, ONTARIO
CANADA
TO QUALITY & SERVICE

ARE THE PROPERTY OF EDAC INC., AND SHALL NOT BE REPRODUCED, OR COPIED OR USED AS THE BASIS FOR THE MANUFACTURE OR SALE OF APPARATUS WITHOUT WRITTEN PERMISSION

ACAD REFERENCE NO	0. 807 ENG MASTER
DRAWN: J.LEE	DATE: AUG. 11/09
CHECKED:	DATE:
SCALE: NTS	SHEET 1 OF 2
DRAWING NUMBER	ISSUE

WING NUMBER ISSUE 807 Assembly 1

