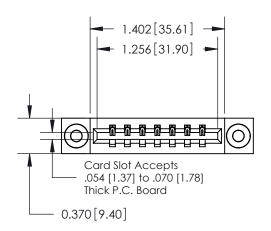
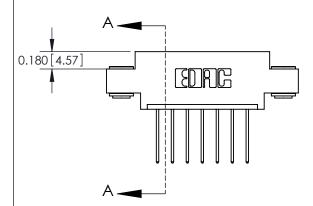
Mounting Option

03-.116 (2.95) I.D. Floating Eyelets

Contact Detail

540-Wire Wrap .025 Sq.(0.64 Sq.) - Tail LG=.560(14.22) .156 [3.96] Contact Spacing x .200 [5.08] Row Spacing





See Accompanying Pages for:

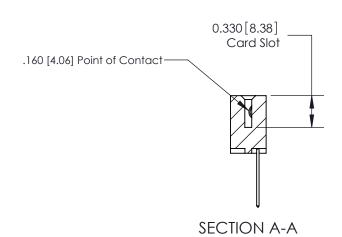
Contact Bend Details

THIS IS A C.A.D. GENERATED DRAWING DO NOT MAKE MANUAL REVISIONS TO MASTER.



ISSUE NUMBER ORIGINAL

1



837/887 Series High Temp Card Edge Connector
Part Number: 887-007-540-603

	EDAC INC
	TORONTO, ONTARIO
	CANADA
YOUR CONNECTION TO	QUALITY & SERVICE

EDAC INC TORONTO, ONTARIO CANADA

THESE DRAWINGS AND SPECIFICATIONS ARE THE PROPERTY OF EDAC INC.,AND SHALL NOT BE REPRODUCED, OR COPIED OR USED AS THE BASIS FOR THE MANUFACTURE OR SALE OF APPARATUS WITHOUT WRITTEN PERMISSION.

ACAD REFE	RENCE NO.	837 ENG MASTER		
DRAWN:	J.LEE	DATE: OCT. 06/09		
CHECKED:		DATE:		
SCALE:	NTS	SHEET	OF 2	
DRAWING N	UMBER		ISSUE	
837	7 Assembly		1	



ISSUE NUMBER

ORIGINAL

1



	837/887 Series High Temp Card Edge Connector Contact Bend Detail		ACAD REFERENCE	NO. 837 EN	837 ENG MASTER	
			DRAWN: J.LEE	DATE: OC	CT. 06/09	
			CHECKED:	DATE:		
	TORONTO, ONTARIO OR USE CANADA	THESE DRAWINGS AND SPECIFICATIONS ARE THE PROPERTY OF EDAC INC.,AND SHALL NOT BE REPRODUCED,OR COPIED OR USED AS THE BASIS FOR THE MANUFACTURE OR SALE OF APPARATUS WITHOUT WRITTEN PERMISSION.	SCALE: NTS	SHEET	2 OF 2	
			DRAWING NUMBER		ISSUE	
			837 Asser	nbly	1	