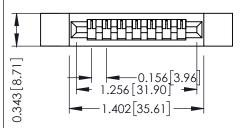
Mounting Option Contact Detail

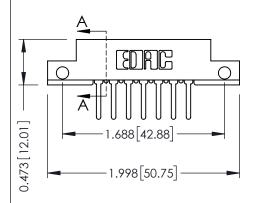
.128 (3.25) Dia. Side Mounting Holes PC Tail .046x.013(1.17x0.33) - Tail LG=.358(9.09) .156 [3.96] Contact Spacing x .200 [5.08] Row Spacing

THIS IS A C.A.D. GENERATED DRAWING DO NOT MAKE MANUAL REVISIONS TO MASTER.



ISSUE NUMBER 1 ORIGINAL

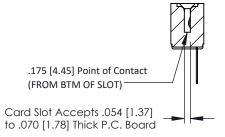




See Accompanying Pages for:

- **Contact Bend Details**
- **Mounting Options**

SECTION A-A



307 / 357 Card Edge Connector				
Part Number: 3	•		[
Pan Number. 3	0/-00/-42/-1	12	(
	EDAC INC	THESE DRAWINGS AND SPECIFICATIONS	:	
	ORONTO ONTARIO	ARE THE PROPERTY OF EDAC INC.,AND	Γ.	

CANADA YOUR CONNECTION TO QUALITY & SERVICE

SHALL NOT BE REPRODUCED,OR COPIED OR USED AS THE BASIS FOR THE MANUFACTURE OR SALE OF APPARATUS WITHOUT WRITTEN PERMISSION.

ACAD REFERENCE NO.	307 ENG MASTER	
DRAWN: J.LEE	DATE: AUG. 11/09	
CHECKED:	DATE:	
SCALE: NTS	SHEET	OF 3
DRAWING NUMBER	ISSUE	
307 Assembly	1	



