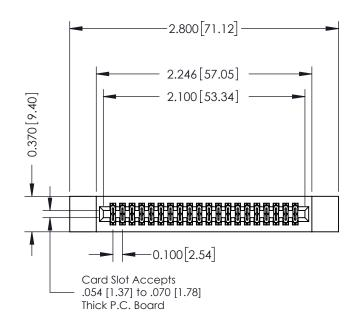
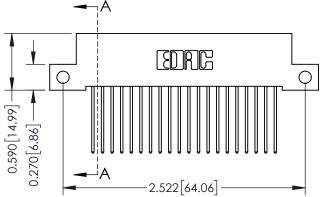
## **Mounting Option**

12-.128 (3.25) Dia. Side Mounting Holes

## **Contact Detail**

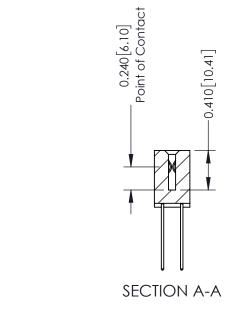
542-Wire Wrap .025 Sq.(0.64 Sq.) - Tail LG=.655(16.64) .100 [2.54] Contact Spacing x .200 [5.08] Row Spacing





## **See Accompanying Pages for:**

- **Contact Bend Details**
- **Mounting Options**



EDAG ING
Part Number: 342-040-542-212
342 / 392 Card Edge Connector



DRAWN: J.LEE	DATE: OCT. 06/09		
CHECKED:	DATE:		
SCALE: NTS	SHEET '	1 OF 3	
DRAWING NUMBER		ISSUE	
342 Assembly		1	

ACAD REFERENCE NO. 342 ENG MASTER

THIS IS A C.A.D. GENERATED DRAWING DO NOT MAKE MANUAL REVISIONS TO MASTER. ISSUE NUMBER

ORIGINAL

1



342 / 392 Series Card Edge Connector Contact Bend Detail			ACAD REFERENCE NO. 342 ENG MASTER			
			J.LEE	DATE: OCT. 06/09		
Confider bend Defail		CHECKED	):	DATE:		
EDAC INC	TORONTO, ONTARIO ARE THE PROPERTY OF EDAC INC., AND SHALL NOT BE REPRODUCED, OR COPIE	SCALE:	NTS	SHEET :	2 OF 3	
		DRAWING	NUMBER		ISSUE	
YOUR CONNECTION TO QUALITY & SERVICE	MANUFACTURE OR SALE OF APPARATUS	3	42 Assembly		1	

THIS IS A C.A.D. GENERATED DRAWING DO NOT MAKE MANUAL REVISIONS TO MASTER



ISSUE NUMBER

ORIGINAL

1



342 / 392 Card Edge Conne	ACAD REFERENCE NO. 342 ENG MASTER			
Mounting Options	DRAWN: J.LEE	DATE: <b>OCT. 06/09</b>		
Moorning Options		CHECKED:	DATE:	
EDAC INC	EDAC INC TORONTO, ONTARIO CANADA  QUALITY & SERVICE  THESE DRAWINGS AND SPECIFICATIONS ARE THE PROPERTY OF EDAC INCAND SHALL NOT BE REPRODUCED,OR COPIED OF USED AS THE BASIS FOR THE MANUFACTURE OR SALE OF APPARATUS WITHOUT WRITTEN PERMISSION.	SCALE: NTS	SHEET :	3 OF 3
		DRAWING NUMBER	•	ISSUE
		342 Assembly		1