Mounting Option
In-Line Card Guides

Contact Detail

Wire Wrap .046x.013(1.17x0.33) - Tail LG=.708(17.98) .156 [3.96] Contact Spacing x .200 [5.08] Row Spacing

THIS IS A C.A.D. GENERATED DRAWING
DO NOT MAKE MANUAL REVISIONS TO MAS

R

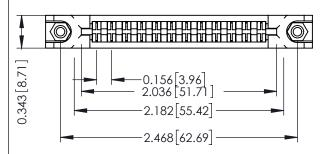
1330E NUMBER

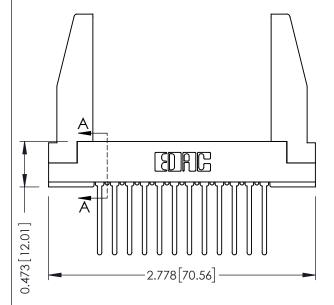
ORIGINAL

307 ENG MASTER

DATE: AUG. 11/09

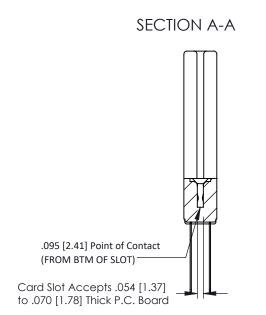
SHEET 1 OF 3





See Accompanying Pages for:

- Contact Bend Details
- Mounting Options



J.LEE



YOUR CONNECTION TO QUALITY & SERVICE

THESE DRAWINGS AND SPECIFICATIONS
ARE THE PROPERTY OF EDAC INC.,AND
SHALL NOT BE REPRODUCED,OR COPIED
OR USED AS THE BASIS FOR THE
MANUFACTURE OR SALE OF APPARATUS
WITHOUT WRITTEN PERMISSION.

C HECKED:

SCALE: NTS

DRAWING NUMBER

307 Assembly



