
Mounting Option
.156 (3.96) Dia. Mounting Holes

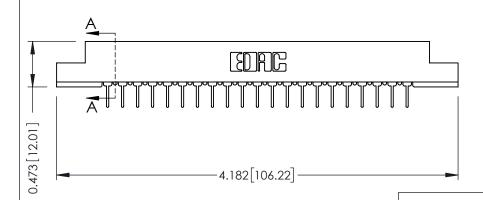
**Contact Detail** 

PC Tail .023x.013(0.58x0.33) - Tail LG=.213(5.41) .156 [3.96] Contact Spacing x .200 [5.08] Row Spacing THIS IS A C.A.D. GENERATED DRAWING
DO NOT MAKE MANUAL REVISIONS TO MAS

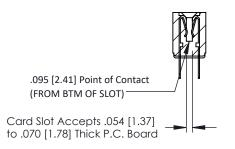


ORIGINAL





## SECTION A-A



J.LEE

307 / 357 Card Edge Connector Part Number: 357-042-424-204

> EDAC INC TORONTO, ONTARIO CANADA

YOUR CONNECTION TO QUALITY & SERVICE

THESE DRAWINGS AND SPECIFICATIONS ARE THE PROPERTY OF EDAC INC.,AND SHALL NOT BE REPRODUCED,OR COPIE OR USED AS THE BASIS FOR THE MANUFACTURE OR SALE OF APPARATUS WITHOUT WRITTEN PERMISSION

CHECKED: DATE:

SCALE: NTS SHEET 1 OF 3

DRAWING NUMBER ISSUE

307 Assembly 1

307 ENG MASTER

DATE: AUG. 11/09

## **See Accompanying Pages for:**

- Contact Bend Details
- Mounting Options



