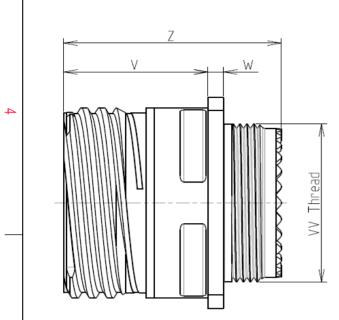
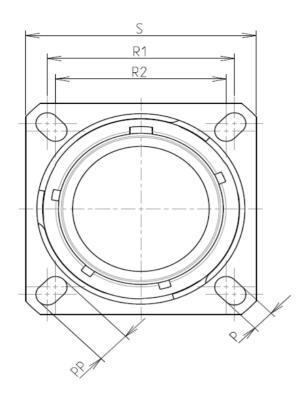
I I I I I I I I I I I I I I I I I I I	G	П	m	0







LAYOUT SHOWN AS

Keying Shown as example

CHARACTERISTICS

ω

 \sim

-Mass

BASIC SERIES:

SHELL SIZE : 09

PLATING : S = Nickel

Н

SHELL TYPE : Square Flange Receptacle

CONTACT TYPE : Standard Crimp Contact

-Standard : Based on MIL-DTL-38999 Series III

-Shell Material : Stainless Steel : Nickel -Shell Plating -Insulator : Thermoplastic -Contacts : Copper Alloy : Silicon Elastomer -Seals & Grommet -Contact Plating : Gold over copper Alloy 0.8µm minimum -Durability : 500 Mating cycles -Delivered with Souriau contacts and Accessories : -65°C to +200°C -Temperature Range : 500 hours -Salt Spray

: 23.93 g ± 10%

8D 0

G

09

S

35

Ρ

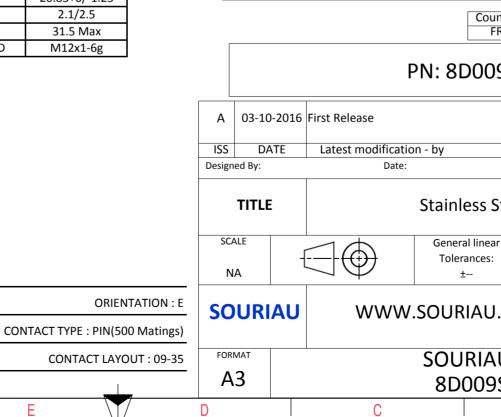
F

Е

Connector dimension			
Dim	Nominal		
Р	3.25±0.2		
PP	5.49±0.2		
R1	18.26		
R2	15.09		
S	23.8±0.3		
V	20.83+0/-1.25		
W	2.1/2.5		
Z	31.5 Max		
VV THREAD	M12x1-6g		

Е

SOURIAU shall not be liable for due to a use of the Products the Specifications issued by either (professional recomment



	Φ		A					
					4			
as exa	AMPLE				3			
s which er of t indation untry FR	non-conformit ch does not co he Parties or b on, technical n Jurisd	mply with by a third par	ty		2			
					-			
		CUSTOME	R DRAWING	MOD N°				
Stee	Steel Receptacle 8D series							
ar			[/] PROJECT 5 9		1			
	.COM This document is the property of SOURIAU it must not be reproduced or communicated without permission				1			
	DRG N° 5PE-C			SHEET 1/2				
	B		А		J			

	工	G	г	m	D	0	
		Contact Layout					Panel Cutou
		5 () () 1				SQUARE FLANGE RECEPTACLE (TYPE 0) REAR MOUNTING	
4	-×_	$\begin{pmatrix} & & & \\ & & & \\ & & & \\ & & & & \\ & & & & \\ & & & & & \\ & & & & & \\ & & & & & \\ & & & & & \\ & & & & & \\ & & & & & \\ & & & & & \\ & & & & & \\ & & & & & \\ & & & & & \\ & & & & & \\ & & & & & \\ & & & & & \\ & & & & & \\ & & & & & \\ & & & & & \\ & & & & & \\ & & & & & \\ & & & & & \\ & & & & & \\ & & & & & \\ & & & & & \\ & & & & & \\ & & & & & \\ & & & & & \\ & & & & & \\ & & & & & \\ & & & & & \\ & & & & & \\ & & & & & \\ & & & & \\ & & & & \\ & & & & \\ & & & & \\ & & & & \\ & & & & \\ & & & & \\ & & & & \\ & & & & \\ & & & & \\ & & & & \\ & & & & \\ & & & & \\ & & & & \\ & & & & \\ & & & & \\ & & & & \\ & & & & \\ & & & & \\ & & & & \\ & & & & \\ & & & & \\ & & & & \\ & & & & \\ & & & & \\ & & & & \\ & & & & \\ & & & & \\ & & & & \\ & & & & \\ & & & & \\ & & & & \\ & & & & \\ & & & & \\ & & & & \\ & & & & \\ & & & & \\ & & & & \\ & & & & \\ & & & & \\ & & & & \\ & & & & \\ & & & & \\ & & & & \\ & & & & \\ & & & & \\ & & & & \\ & & & & \\ & & & & \\ & & & & \\ & & & & \\ & & & & \\ & & & & \\ & & & & \\ & & & & \\ & & & & \\ & & & & \\ & & & & \\ & & & & \\ & & & & \\ & & & & \\ & & & & \\ & & & & \\ & & & & \\ & & & & \\ & & & & \\ & & & & \\ & & & & \\ & & & & \\ & & & & \\ & & & & \\ & & & & \\ & & & & \\ & & & & \\ & & & & \\ & & & & \\ & & & & \\ & & & & \\ & & & & \\ & & & & \\ & & & & \\ & & & & \\ & & & & \\ & & & & \\ & & & & \\ & & & & \\ & & & & \\ & & & & \\ & & & & \\ & & & & \\ & & & & \\ & & & & \\ & & & & \\ & & & & \\ & & & & \\ & & & & \\ & & & & \\ & & & & \\ & & & & \\ & & & & \\ & & & & \\ & & & & \\ & & & & \\ & & & & \\ & & & & \\ & & & & \\ & & & & \\ & & & & \\ & & & & \\ & & & & \\ & & & & \\ & & & & \\ & & & & \\ & & & & \\ & & & & \\ & & & & \\ & & & & \\ & & & & \\ & & & & \\ & & & & \\ & & & & \\ & & & & \\ & & & & \\ & & & & \\ & & & & \\ & & & & \\ & & & & \\ & & & & \\ & & & & \\ & & & & \\ & & & & \\ & & & & \\ & & & & \\ & & & & \\ & & & & \\ & & & & \\ & & & & \\ & & & & \\ & & & & \\ & & & & \\ & & & & \\ & & & & \\ & & & & \\ & & & & \\ & & & & \\ & & & & \\ & & & & \\ & & & & \\ & & & & \\ & & & & \\ & & & & \\ & & & & \\ & & & & & \\ & & & & \\ & & & & & \\ & & & & & \\ & & & & & \\ & & & & & \\ & & & & & \\ & & & & & \\ & & & & & \\ & & & & & \\ $				R1	
					A		
	Cont posit ID	ion X-axis Y-axis) (mm) (mm)			윤 -		-
		+.078 (1.98)045 (1.14) +.000 (0.00)090 (2.29) 078 (1.98)045 (1.14)			¥		
	6 (Applicabl	+ 000 (0.00) + 000 (0.00) le to MIL-DTL-38999 and SAE-AS29600)	_		l	ØA	
	Shell Arrangement Numb size no. conta 9 -35 6	acts contacts rating location	_			Dim	
ω						ØA ØA	Ą
						R1 ØT	
	_					SOURIAU shall not be l	liable for an
						due to a use of the the Specifications issued	Products wh
						(professional re	
N							Countr FR
						PN: 8	8D0099
					A 03-10-202	L6 First Release	
					ISS DATE Designed By:	Latest modification - by Date:	
					TITLE	Stai	inless Ste
					SCALE		neral linear olerances:
					NA		±
					SOURIAL		
					FORMAT A3		URIAU
	Н	G	F	E	D	C	

