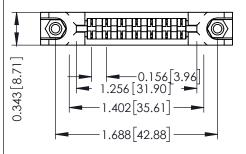
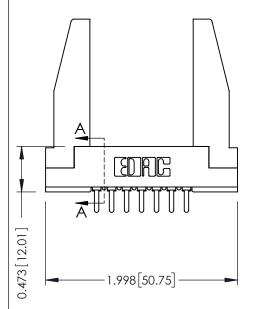
**Mounting Option** In-Line Card Guides **Contact Detail** 

PC Tail .046x.014(1.17x0.36) - Tail LG=.213(5.41) .156 [3.96] Contact Spacing x .200 [5.08] Row Spacing

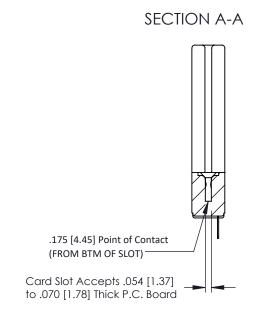
1





## **See Accompanying Pages for:**

- **Contact Bend Details**
- **Mounting Options**



| d Edge Conne<br>357-007-521-1          |  |
|--|--|
| EDAC INC<br>TORONTO, ONTARIO<br>CANADA | THESE DRAWINGS AND<br>ARE THE PROPERTY<br>SHALL NOT BE REPR<br>OR USED AS THE BA |

YOUR CONNECTION TO QUALITY & SERVICE

| SHEET 1 OF 3 |
|--------------|
| ISSUE        |
| 1            |
|              |

J.LEE

307 ENG MASTER

DATE: AUG. 11/09



