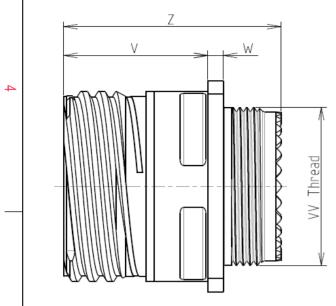
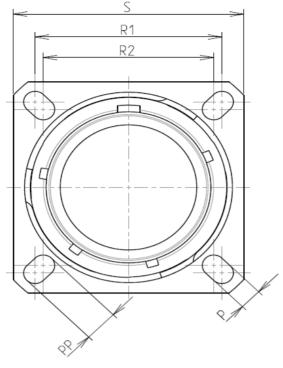
Ŧ	G	нт.	m	0	







Keying Shown as example

CHARACTERISTICS

ယ

 \sim

-Mass

BASIC SERIES:

SHELL SIZE : 25

SHELL TYPE : Square Flange Receptacle

PLATING : X = Without Plating

Н

CONTACT TYPE : Standard Crimp Contact

-Standard : Based on MIL-DTL-38999 Series III

-Shell Material	: Composite		
-Shell Plating	: Without Plating		
-Insulator	: Thermoplastic		
-Contacts	: Copper Alloy		
-Seals & Grommet	: Silicon Elastomer		
-Contact Plating	: Gold over copper Alloy $0.8 \mu m$ minimum		
-Durability	: 500 Mating cycles		
-Delivered without Souriau contacts			
-Temperature Range	_∶ -65°C to +175°C		
-Salt Spray	: 2000 hours		

: 49.6 g ± 10%

8D 0

G

25

Х

04

S


F

Ν

L

Connector dimension			
Dim	Nominal		
Р	3.91±0.2		
PP	6.15±0.2		
R1	38.1		
R2	34.93		
S	46±0.3		
V	20.07+0/-1.25		
W	2.1/3.2		
Z	31.5 Max		
VV THREAD	M37x1-6g		

Е



0		Φ		A		1	
						4	
LAYOUT SHOWN AS EXAMPLE							
SOURIAU shall not be liable for any non-conformity or damage due to a use of the Products which does not comply with the Specifications issued by either of the Parties or by a third party (professional recommendation, technical notice.) Country Jurisdiction & Control List FR Not Listed							
PN: 8D025X04SNL							
rst Release							
Latest modificatio Date:	n - by		CUSTOM	ER DRAWING	MOD N°	<u> </u>	
Composite Receptacle 8D series							
$\exists \bigoplus$	General linear Tolerances: ±			5 / PROJECT 859		1	
WWW.SOURIAU.COM This document is the property of SOURIAU it must not be reproduced or communicated without permission							
SOURIAU DRG N° SHEET 8D025X04SNL-C 1/2							
С	δυ025Χ04	BINL-C		Α	1/2	J	
~							

		۵	וד	m		0
		Contact Layout				Panel Cutout
4		$\begin{array}{c} & & & \\$			٨	SQUARE FLANGE RECEPTACLE (TYPE 0) REAR MOUNTING
	B +203 (5.16) C +324 (8.23) D +424 (10.77) E +403 (12.52) F +531 (13.49) G +531 (13.49) H +493 (12.52) J +424 (10.77) K +324 (8.23)	Contacts (Insert arrangement 25-4) n Contact position ID Location Y-axis (mm) Contact position ID Y-axis (mm) Y-axis (mm) 531 (13-49) f +412 (10.46) +000 (0.00) +495 (12.57) g +371 (7.958) -132 (3.35) +425 (10.80) h +311 (7.90) -251 (6.38) >226 (6.28) k +212 (5.38) -344 (8.74) >069 (1.75) p -212 (5.38) -344 (8.74) -026 (5.21) m -086 (2.18) -397 (10.08) -026 (6.21) p -212 (5.38) -344 (8.74) -026 (6.21) q -317 (9.58) -132 (3.35) -326 (8.28) r -377 (9.58) -132 (3.35) -425 (10.80) s -412 (10.46)			⊻ -	
ယ	M +.069 (1.75) N 069 (1.75) P 203 (5.16) R 324 (8.23) S 424 (10.77) T 493 (12.52) U 531 (13.49) V 531 (13.49)	53 (13.49) u 311 (7.90) +.251 (6.38) 531 (13.49) v 212 (5.38) +.344 (8.74) 495 (12.57) w 086 (2.18) +.347 (10.68) 425 (10.80) x +.069 (1.75) +.263 (6.68) 326 (8.28) y +.172 (4.37) +.149 (3.78) 205 (5.21) z +.258 (6.55) +.000 (0.00) 069 (1.75) AA +.172 (4.37) 149 (3.78) +.205 (5.21) Z 258 (6.55) +.000 (0.00) .069 (1.75) BB +.069 (1.75) 263 (6.68) .205 (5.21) CC 069 (1.75) 263 (6.68) Contacts (insert arrangement 25-4) 263 (6.21) 263 (6.21)				Dim ØA ØAA R1 ØT
	Y -324(8.23) Z -203(5.16) a069(1.75) b +086(2.18) c +212(5.38) d +.311(7.90)	On Location Y-axis (mm) Contact position ID X-axis (mm) Y-axis (mm) +326 (828) DD -172 (4.37) -149 (3.78) +425 (10.80) EE -258 (6.55) +000 (0.00) +435 (12.57) FF -172 (4.37) +149 (3.78) +531 (13.49) GG -069 (1.75) +263 (6.85) +397 (10.08) HH +000 (0.00) +132 (3.35) +244 (8.74) JJ +086 (2.18) +000 (0.00) +323 (3.55) KK +000 (0.00) -132 (3.35)				
	Sheil sizeArrangement no.Numb cont25-4844	acts contacts rating location	_			SOURIAU shall not be liable for any due to a use of the Products whi the Specifications issued by either of (professional recommendation)
2						PN: 8D025X
					ISS DATE	116 First Release Latest modification - by
					Designed By:	Date: Composite
-					SCALE NA	General linear Tolerances: ±
					SOURIA	
					FORMAT A3	SOURIAU 8D025X04
	Н	G	F	E	D	C

