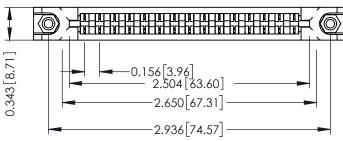
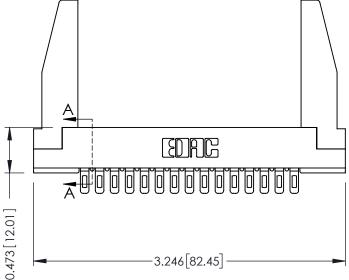
**Mounting Option** In-Line Card Guides **Contact Detail** 

Wire Hole .089x.014(2.29x0.36) - Tail LG=.213(5.41) .156 [3.96] Contact Spacing x .200 [5.08] Row Spacing



**SECTION A-A** 







J.LEE DATE: AUG. 11/09 NTS SHEET 1 OF 3 307 Assembly

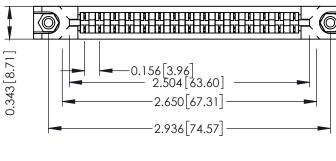
307 ENG MASTER

.175 [4.45] Point of Contact (FROM BTM OF SLOT)

Card Slot Accepts .054 [1.37] to .070 [1.78] Thick P.C. Board

307 / 357 Card Edge Connector Part Number: 357-015-501-178

YOUR CONNECTION TO QUALITY & SERVICE



**See Accompanying Pages for: Contact Bend Details** 

**Mounting Options** 



