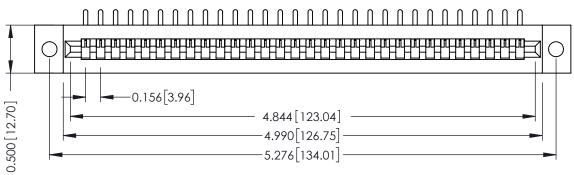
**Mounting Option** .128 (3.25) Dia. Mounting Holes **—**0.156[3.96] 0.500[12.70]

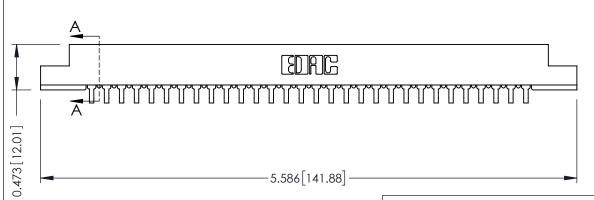
**Contact Detail** 

90 Degree Bend (Code 522 and 540 Contacts)

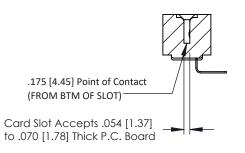
.156 [3.96] Contact Spacing x .200 [5.08] Row Spacing







## SECTION A-A



**See Accompanying Pages for:** 

- **Contact Bend Details**
- **Mounting Options**

307 / 357 Card Edge Connector Part Number: 357-030-559-102



307 ENG MASTER J.LEE DATE: AUG. 11/09 SHEET 1 OF 3 307 Assembly



