CLD-CT1374.006

Cree® PLCC4 1 in 1 SMD LED CLM2D-RCC/ACC

PRODUCT DESCRIPTION

CREE 🔶

SMD LEDs is packaged in the industry standard package. These LEDs have high reliability performance and are designed to work under a wide range of environmental conditions. This high reliability feature makes them ideally suited to be used under Architectural lighting application conditions

These LEDs are suited for channel letter,or Architectural lighting applications. Cree has been certified in accordance with ISO/ IATF16949.

FEATURES

- Size (mm):3.2 x 2.8
- Color and Typical Dominant Wavelength: Red (619 - 624nm) Amber(584 - 596nm)
- Luminous Intensity (mcd) CLM2D-RCC:(4500 - 11200) CLM2D-ACC:(2800 - 9000)
- Moisture Sensitivity Level: 5a
- Lead-Free
- RoHS Compliant
- Untinted Diffused Lens



APPLICATIONS

- Channel Letter
- Architectural Lighting

ABSOLUTE MAXIMUM RATINGS ($T_A = 25^{\circ}C$)

Items	Symbol	Absolute Max	imum Rating	Unit
		Red	Amber	
Forward Current	I _F	70		mA
Peak Forward Current Note	$I_{_{\rm FP}}$	20	00	mA
Reverse Voltage	V _R	5		V
Power Dissipation	P _D	182		mW
Operation Temperature	T _{opr}	-40 ~ +100		°C
Storage Temperature	T _{stg}	-40 ~ +100		°C
Junction Temperature	T,	110		°C
Junction/Ambient	R _{THJA}	250		°C/W
Junction/Solder Point	R _{THJS}	100		°C/W
Electrostatic Discharge Classification(MIL-STD-883E)	ESD	Class 2		Class 2

Note: Pulse width ≤ 0.1 msec, duty $\leq 1/10$.

TYPICAL ELECTRICAL & OPTICAL CHARACTERISTICS (T_A = 25^{\circ}C)

Characteristics	Color	Symbol	Condition	Unit	Minimum	Typical	Maximum
Forward Voltage	Red	V _F	I _F = 20 mA	V		2.0	2.6
	Amber	V _F	$I_F = 20 \text{ mA}$	V		2.1	2.6
Reverse Current	Red/Amber	I _R	$V_{R} = 5 V$	μΑ			10
Dominant Wavelength	Red	λ_{D}	$I_F = 20 \text{ mA}$	nm	619	621	624
	Amber	λ_{D}	$I_F = 20 \text{ mA}$	nm	584	590	596
Luminous Intensity	Red	Iv	$I_F = 20 \text{ mA}$	mcd	4500	8500	
Luminous intensity	Amber	Iv	$I_{F} = 20 \text{ mA}$	mcd	2800	5200	

Note: Continuous reverse voltage can cause LED damage.

INTENSITY BIN LIMIT (I_F = 20 mA)

Red		
Bin Code	Min. (mcd)	Max. (mcd)
Z0	4500	5600
A0	5600	7100
B0	7100	9000
C0	9000	11200

Amber				
Bin Code	Min. (mcd)	Max. (mcd)		
Ya	2800	3550		
Yb	3550	4500		
ZO	4500	5600		
A0	5600	7100		
B0	7100	9000		

Tolerance of measurement of luminous intensity is $\pm 10\%$.

COLOR BIN LIMIT $(I_F = 20 \text{ mA})$

Red		
Bin Code	Min. (nm)	Max. (nm)
RB	619	624

Amber				
Bin Code	Min. (nm)	Max. (nm)		
A2	584	587		
A3	587	590		
A4	590	593		
A5	593	596		

Tolerance of measurement of dominant wavelength is ± 1 nm.

ORDER CODE TABLE*

Color	Kit Number	Luminous Int	Luminous Intensity (mcd) Dominant Wavelength		Dominant Wavelength		Package	
Color		Min.	Max.	Color Bin Min.(nm)	Color Bin	Max.(nm)	Раскаде	
Red	CLM2D-RCC-CZ0C0BB3	4500	11200	RB	619	RB	624	Reel
Red	CLM2D-RCC-CA0C0BB3	5600	11200	RB	619	RB	624	Reel

Color	Kit Number	Luminous Int	ensity (mcd)	Dominant Wavelength			Package	
Color		Min.	Max.	Color Bin	Min.(nm)	Color Bin	Max.(nm)	Раскаде
Amber	CLM2D-ACC-CYaB0253	2800	9000	A2	584	A5	596	Reel
Amber	CLM2D-ACC-CYbB0253	3550	9000	A2	584	A5	596	Reel
Amber	CLM2D-ACC-CZ0B0343	4500	9000	A3	587	A4	593	Reel

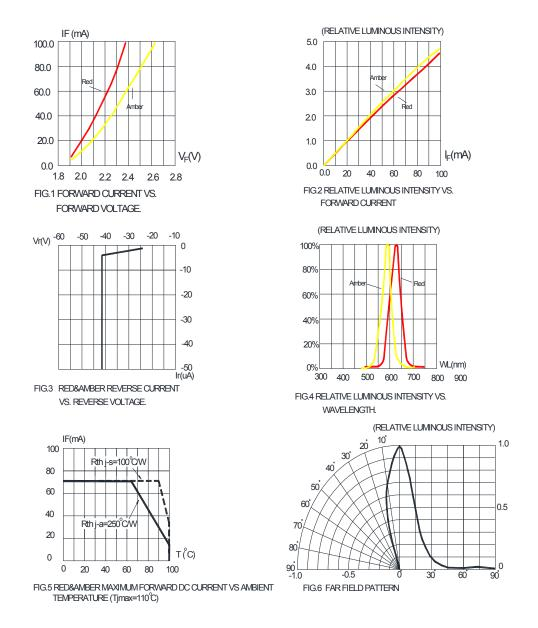
Notes:

- 1. The above kit numbers represent order codes that include multiple intensity-bin and color-bin codes. Only one intensity-bin code and one color-bin code will be shipped on each bulk. Single intensity-bin code and single color-bin codes will not be orderable.
- 2. Please refer to the "Cree LED Lamp Reliability Test Standards" document ^{#1} for reliability test conditions.
- 3. Please refer to the "Cree LED Lamp Soldering & Handling" document ^{#2} for information about how to use this LED product safely.

#1: Refer to http://www.cree.com/led-components/media/documents/LED_Lamp_Reliability_Test_Standard.pdf #2: Refer to http://www.cree.com/led-components/media/documents/sh-HB.pdf



GRAPHS

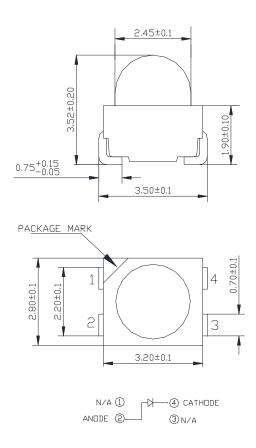


The above data are collected from statistical figures that do not necessarily correspond to the actual parameters of each single LED. Hence, these data will be changed without further notice.



MECHANICAL DIMENSIONS

All dimensions are in mm.



NOTES

RoHS Compliance

The levels of RoHS-restricted materials in this product are below the maximum concentration values (also referred to as the threshold limits) permitted for such substances, or are used in an exempted application in accordance with EU Directive 2011/65/EC (RoHS2), as implemented by EU member states on January 2, 2013 and amended on March 31, 2015 by EU Directive 2015/863/EU.

RoHS Declarations for this product can be obtained from your Cree representative or from the Product Ecology section of the Cree website.

Vision Advisory Claim

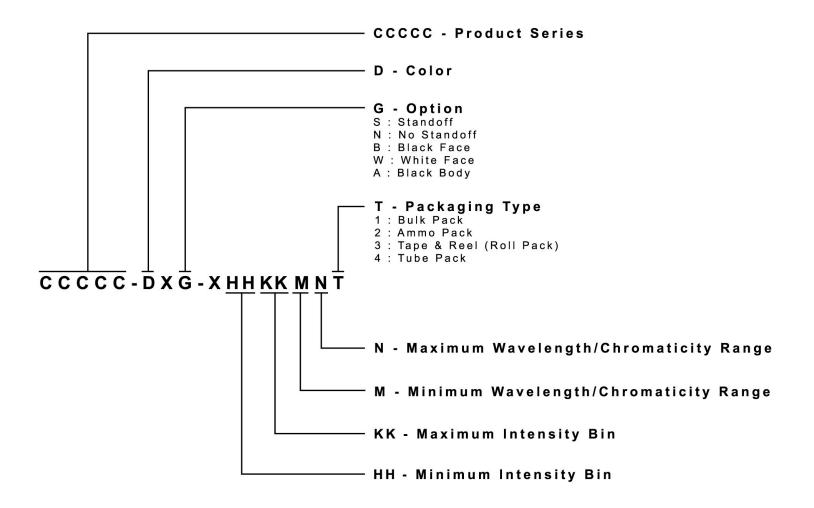
Users should be cautioned not to stare at the light of this LED product. The bright light can damage the eye.



KIT NUMBER SYSTEM

Cree LED lamps are tested and sorted into performance bins. A bin is specified by ranges of color, forward voltage, and brightness. Sorted LEDs are packaged for shipping in various convenient options. Please refer to the "Cree LED Lamp Packaging Standard" document for more information about shipping and packaging options.

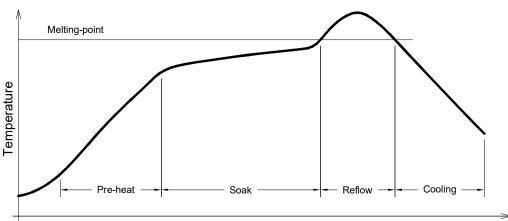
Cree LEDs are sold by order codes in combinations of bins called kits. Order codes are configured in the following manner:





REFLOW SOLDERING

- The CLM2D-RCC/ACC is rated as a MSL 5a product.
- The recommended floor life out of bag is 24hrs.
- The temperature profile is as below.





Use only with CLM2D-RCC/ACC

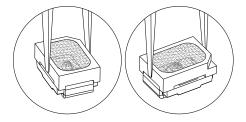
Solder
Average ramp-up rate = $4^{\circ}C/s$ max
Preheat temperature = $150^{\circ}C \sim 200^{\circ}C$
Preheat time = 120s max
Ramp-down rate = 6°C/s max
Peak temperature = 235°C max
Time within 5°C of actual Peak Temperature = 10s max
Duration above 217°C is 45s max

Refer to "http://www.cree.com/led-components/media/documents/sh-HB.pdf" for soldering & handling details.



NOTES

- The packaging sizes of these SMD products are very small and the resin is still soft after solidification. Users are required to handle with care. Never touch the resin surface of SMD products.
- To avoid damaging the product's surface and interior device, it is recommended to choose a special nozzle to pick up the SMD products during the process of SMT production. If handling is necessary, take special care when picking up these products. The following method is necessary:





PACKAGING

- The boxes are not water resistant and they must be kept away from water and moisture.
- The LEDs are packed in cardboard boxes after packaging in normal or anti-electrostatic bags.
- Cardboard boxes will be used to protect the LEDs from mechanical shocks during transportation.
- The reel pack is applied in SMD LED.
- Max 2300 pcs per reel.

