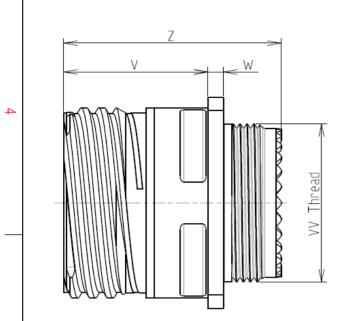

—	G	нт – – – – – – – – – – – – – – – – – – –	m	D	0







LAYOUT SHOWN AS

Keying Shown as example

CHARACTERISTICS

-Salt Spray

BASIC SERIES:

SHELL SIZE : 11

SHELL TYPE : Square Flange Receptacle

PLATING : K = Passivated

Н

CONTACT TYPE : Standard Crimp Contact

-Mass

ယ

 \sim

-Standard : Based on MIL-DTL-38999 Series III

-Shell Material : Stainless Steel -Shell Plating : Passivated -Insulator : Thermoplastic -Contacts : Copper Alloy : Silicon Elastomer -Seals & Grommet -Contact Plating : Gold over copper Alloy 0.8µm minimum -Durability : 500 Mating cycles -Delivered with Souriau contacts and Accessories : -65°C to +200°C -Temperature Range

: 500 hours

: 32.01 g ± 10%

8D 0

G

11

Κ

98

В

F

В

Connector dimension			
Dim	Nominal		
Р	3.25±0.2		
PP	4.93±0.2		
R1	20.62		
R2	18.26		
S	26.2±0.3		
V	20.83+0/-1.25		
W	2.1/2.5		
Z	31.5 Max		
VV THREAD	M15x1-6g		


ORIENTATION : B

CONTACT LAYOUT : 11-98

CONTACT TYPE : SOCKET(500 Matings)

Е

SOURIAU shall not be liable for due to a use of the Products the Specifications issued by either (professional recommend



	Φ		Þ		_
					4
AS EXA	AMPLE				3
s which er of t indation untry FR	non-conformit ch does not co he Parties or b on, technical n Jurisd	mply with by a third part			2
				MOD N°	
Stee	CUSTOMER DRAWING vel Receptacle 8D series NPRDS / PROJECT 859				
	COM This document is the property of SOURIAU it must not be reproduced or communicated without permission				
	DRG N° 8BB-C			SHEET 1/2	
	В		А		L

		۵	ات	m		0	
		Contact Layout				F	Panel Cutou
4	-×($ \begin{array}{c} & & & \\ & & & & \\ & & & \\ & & & & \\ & & & & \\ & & & & \\ & & & & \\ & & & & \\ & & & & \\ & & & & \\ & & & & \\ & & & & \\ & & & & \\ & & & & \\ & & & & \\ & & & & \\ & & & & \\ & & & & \\ & & & & \\ & & & & \\ & $			Ą	SQUARE FLANGE RECEPTACLE (TYPE 0) REAR MOUNTING	
	Cont positi ID A B C D E F Shell Arrangement Numb size no. conta	+.000 (0.00) +.130 (3.30) +.130 (3.30) +.000 (0.00) : +.065 (1.65) 065 (1.65) 113 (2.87) 065 (1.65) 113 (2.87) : 130 (3.30) +.000 (0.00) +.000 (0.00) +.000 (0.00) +.000 (0.00)	1		کر ۔ ا		ØT_
w	11 -98 6					Dim ØA ØAA R1 ØT	
						SOURIAU shall not be lia due to a use of the P the Specifications issued b	roducts whi
N						(professional reco	Country FR
					A 07-10-20 ISS DATE Designed By:	116 First Release	3D011K
					TITLE	Stain 	nless Ste eral linear lerances:
<u> </u>					SOURIA	U WWW.SOU	
				_	FORMAT A3		URIAU D011K9
l	Н	G	F	E	D	С	

