
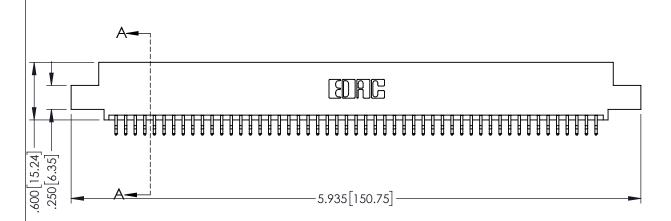
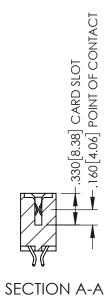
**Contact Dimensions:** 556-Extender Board Bend (Code 520 Contacts)
See Sheet 2 for Contact Code 555, 556, 558, 559, 560 Dimensions

1







345/395 SERIES CARD EDGE CONNECTOR PART NUMBER: 345-102-556-508

YOUR CONNECTION TO QUALITY & SERVICE

|   | DIVININ. K.SIX.INIOINICX | 1C/1 D/1123W/11.10/201/ |       |
|---|--------------------------|-------------------------|-------|
|   | CHECKED:                 | DATE:                   |       |
|   | SCALE: 1:1               | SHEET 1                 | OF 2  |
| D | DRAWING NUMBER           |                         | ISSUE |
|   | 345-ENG-MASTER           |                         | 1     |
|   |                          |                         |       |

ACAD REFERENCE NO. 345-ENG-MASTER

DRAWN: R STA MONICA DATE:MAY 16/2017

INSULATOR MATERIAL: THERMOPLASTIC PBT BLACK, UL 94V-0

CONTACT MATERIAL; COPPER TIN ALLOY

CONTACT PLATING: GOLD ON THE MATING AREA, TIN PLATING ON THE CONTACT TAILS, NICKEL UNDERPLATE









**Contact Code 558** 

Contact Code 559

Contact Code 560

INSULATOR MATERIAL: THERMOPLASTIC POLYESTER, UL 94V-0

DAP MATERIAL AVAILABLE UPON REQUEST

CONTACT MATERIAL; COPPER ALLOY CONTACT PLATING: GOLD ON THE MATING AREA, TIN PLATING ON THE CONTACT TAILS, NICKEL UNDERPLATE

345/395 SERIES CARD EDGE CONNECTOR CONTACT CODE 555,556,558,559,560 DIMENSIONS

YOUR CONNECTION TO QUALITY & SERVICE

ACAD REFERENCE NO. 345-ENG-MASTER DATE:MAY.16/2017 DRAWN: R.STA.MONICA 1:1 SHEET 2 OF 2 345-ENG-MASTER