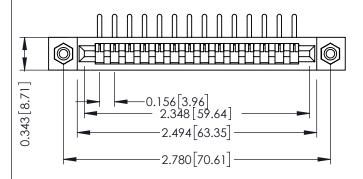
Mounting Option
#4-40 Unified Threaded Inserts

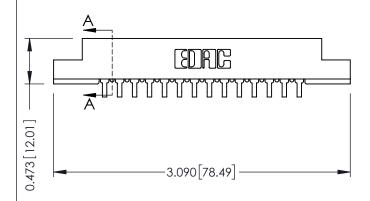
Contact Detail

90 Degree Bend (Code 522 and 540 Contacts) .156 [3.96] Contact Spacing x .200 [5.08] Row Spacing THIS IS A C.A.D. GENERATED DRAWING DO NOT MAKE MANUAL REVISIONS TO MAS

A D

ORIGINAL





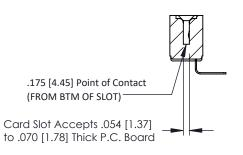
See Accompanying Pages for:

- Contact Bend Details
- Mounting Options

SECTION A-A

307 ENG MASTER
DATE: AUG. 11/09

SHEET 1 OF 3



J.LEE

307 Assembly

NTS

307 / 357 Card Edge Connector Part Number: 357-014-559-108		
	EDAC INC TORONTO, ONTARIO CANADA	THESE DRAWINGS AND SPECIFICA ARE THE PROPERTY OF EDAC IN SHALL NOT BE REPRODUCED,OR OR USED AS THE BASIS FOR TH

YOUR CONNECTION TO QUALITY & SERVICE WITHOUT WRITTEN PERMISSION.



