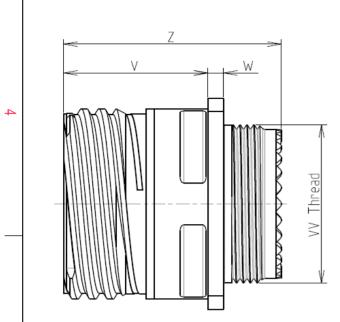
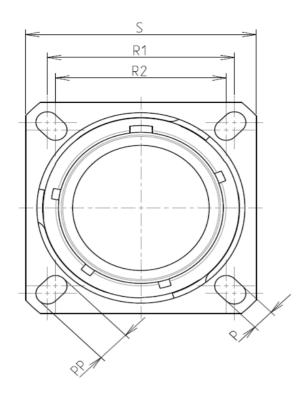

—	۵	П	m	D	0







LAYOUT SHOWN AS

Keying Shown as example

ΙL

Е

CHARACTERISTICS

-Mass

BASIC SERIES:

SHELL SIZE : 13

SHELL TYPE : Square Flange Receptacle

PLATING : K = Passivated

Н

CONTACT TYPE : Standard Crimp Contact

ယ

-Standard : Based on MIL-DTL-38999 Series III

\backslash	-Shell Material	: Stainless Steel			
	-Shell Plating	: Passivated			
	-Insulator	: Thermoplastic			
	-Contacts	: Copper Alloy			
	-Seals & Grommet	: Silicon Elastomer			
\sim	-Contact Plating	: Gold over copper Alloy 0.8μm minimum			
	-Durability	: 500 Mating cycles			
	-Delivered without Souriau contacts				
	-Temperature Range	65°C to +200°C			
	-Salt Spray	: 500 hours			

: 38.39 g ± 10%

8D 0

G

13

К

35

S

F

Connector dimension			
Dim	Nominal		
Р	3.25±0.2		
PP	4.93±0.2		
R1	23.01		
R2	20.62		
S	28.6±0.3		
V	20.83+0/-1.25		
W	2.1/2.5		
Z	31.5 Max		
VV THREAD	M18x1-6g		

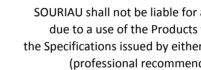
Delivered W/O Contacts


CONTACT LAYOUT : 13-35

CONTACT TYPE : SOCKET(500 Matings)

Е

ORIENTATION : E





	ω		А			
					4	
AS EXA	AMPLE				3	
s which er of t indation untry FR	non-conformit ch does not co che Parties or t on, technical n Jurisc	mply with by a third part			2	
	1			MOD N°		
Stee	CUSTOMER DRAWING eel Receptacle 8D series NPRDS / PROJECT 859					
				perty of	1	
	.COM This document is the property of SOURIAU it must not be reproduced or communicated without permission					
	DRG N°			SHEET		
K3;	5SEL-C			1/2	J	
	В		А			

