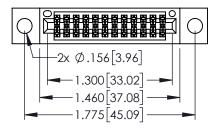
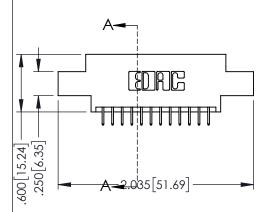
<u>Contact Dimensions:</u>
525-P.C. Tail .018 Sq.(0.46 Sq.) - Tail LG=.150(3.81)
.100 (2.54) Contact Spacing x .200 (5.08) Row Spacing



-.330[8.38] CARD SLOT .160[4.06] POINT OF CONTACT

1





INSULATOR MATERIAL: THERMOPLASTIC PBT BLACK, UL 94V-0

CONTACT MATERIAL; COPPER TIN ALLOY CONTACT PLATING: GOLD ON THE MATING AREA, TIN PLATING ON THE CONTACT TAILS, NICKEL UNDERPLATE

345/395 SERIES CARD EDGE CONNECTOR
PART NUMBER: 395-024-525-804



YOUR CONNECTION TO QUALITY & SERVICE WITHOUT WRITTEN PERMISSION.

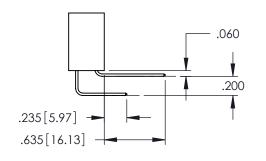
	CHECKED.	D/TIL.		
	SCALE: 1:1	SHEET 1	OF 2	
)	DRAWING NUMBER	ISSUE		
	345-ENG-MASTER	1		

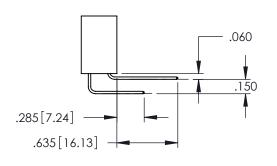
**SECTION A-A** 

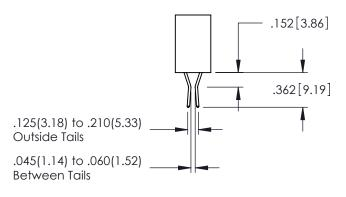
/395 SERIES CARD EDGE CONNECTOR T NUMBER: 395-024-525-804			ACAD REFERENCE NO. 345-ENG-MASTER			
			DRAWN:	R.STA.MONICA	DATE: <b>MA</b>	Y.16/2017
1 NOMBER: 373-024-323-004		CHECKE	ED:	DATE:		
	EDAC INC	THESE DRAWINGS AND SPECIFICATIONS	SCALE:	1:1	SHEET 1	1 OF 2
	TORONTO, ONTARIO SHALL NOT BE REPRODUCE OR USED AS THE BASIS FO	ARE THE PROPERTY OF EDAC INC.,AND SHALL NOT BE REPRODUCED,OR COPIED	DRAWING	NUMBER		ISSUE
		MANUFACTURE OR SALE OF APPARATUS	] 3	345-ENG-MASTER		1



.107 [2.72] .082 [2.08] .157 [4] .232 [5.89] .125(3.18) to .210(5.33) .125(3.18) to .210(5.33) Outside Tails Outside Tails .045(1.14) to .060(1.52) .045(1.14) to .060(1.52) Between Tails Between Tails **Contact Code 555 Contact Code 556** 







**Contact Code 558** 

**Contact Code 559** 

Contact Code 560

INSULATOR MATERIAL: THERMOPLASTIC POLYESTER, UL 94V-0 DAP MATERIAL AVAILABLE UPON REQUEST

CONTACT MATERIAL; COPPER ALLOY CONTACT PLATING: GOLD ON THE MATING AREA, TIN PLATING ON THE CONTACT TAILS, NICKEL UNDERPLATE

345/395 SERIES CARD EDGE CONNECTOR CONTACT CODE 555,556,558,559,560 DIMENSIONS

YOUR CONNECTION TO QUALITY & SERVICE

	ACAD REFERENCE NO. 345-ENG-MASTER					
2	DRAWN: R.STA.MONICA	DATE:MAY.16/2017				
)	CHECKED:	DATE:				
	SCALE: 1:1	SHEET 2 OF 2				
ED	DRAWING NUMBER	ISSUE				
5	345-ENG-MASTER	1				