

### LAURA-SS

~11° smooth spot beam optimized for CREE XP-E. Assembly with black holder installation tape.

### **SPECIFICATION:**

**Dimensions** 21.6 x 21.6 mm Height 13.1 mm Fastening tape **ROHS** compliant yes 🕕



### **MATERIALS:**

Component	Туре	Material	Colour	Finish
LAURA-SS	Single lens	PMMA		
LAURA-HLD-XP-BLK	Holder	PC	black	
ROSE-TAPE	Tape	Acrylic foam	black	

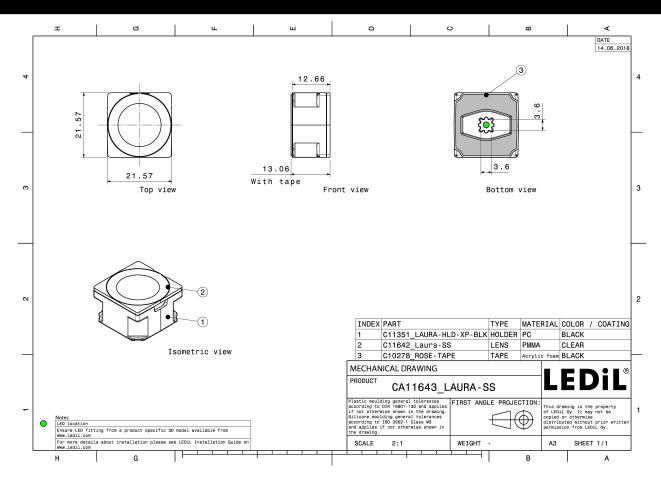
### **ORDERING INFORMATION:**

Component		Qty in box	MOQ	MPQ	Box weight (kg)
CA11643_LAURA-SS	Single lens	1440		180	7.3
» Box size:					

1/5



## PRODUCT DATASHEET CA11643\_LAURA-SS



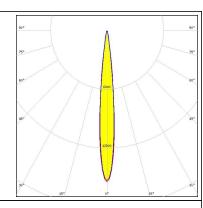
See also our general installation guide: www.ledil.com/installation\_guide



### **OPTICAL RESULTS (MEASURED):**

### CREE . LED

LED  $\mathsf{FWHM}\,/\,\mathsf{FWTM}$ 11.0° / 18.0° Efficiency 93 % Peak intensity 16.5 cd/lm LEDs/each optic Light colour White Required components:



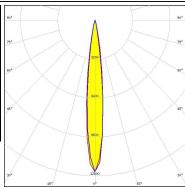
### CREE - LED

LED XP-E-HEW FWHM / FWTM 12.0° / 24.0° Efficiency 92 % Peak intensity 11.7 cd/lm LEDs/each optic 1 White Light colour Required components:

### CREE - LED

LED XP-G  $\mathsf{FWHM}\,/\,\mathsf{FWTM}$ 12.0° / 24.0° Efficiency 93 % Peak intensity 12.5 cd/lm LEDs/each optic Light colour White Required components:



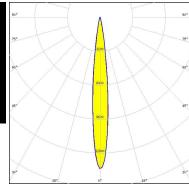


### CREE - LED

Required components:

XP-G2 FWHM / FWTM 12.0° / 22.0° Efficiency 92 % Peak intensity 14.3 cd/lm LEDs/each optic White Light colour





Published: 11/07/2019



### OPTICAL RESULTS (SIMULATED):

SEOUL SEMICONDUCTOR	
LED	Z5
FWHM / FWTM	10.0°
Efficiency	%
LEDs/each optic	1
Light colour	White
Required components	



## PRODUCT DATASHEET CA11643\_LAURA-SS

### **GENERAL INFORMATION:**

NOTE: The typical beam angle will be changed by different color, chip size and chip position tolerance. The typical total beam angle is the full angle measured where the luminous intensity is half of the peak value.

### **MATERIALS:**

As part of our continuous research and improvement processes, and to ensure the best possible quality and availability of our products, LEDiL reserves the right to change material grades without notice.

### PRODUCT DATA USER AGREEMENT AND DISCLAIMER:

The measured data in the provided downloadable LEDiL Product Datasheets and Mechanical 2D-Drawings is rounded and provided as reference for planning. LEDiL Oy's optical specifications have been verified by conducting performance testing of the products in accordance with the company's quality system. The reported data are averaged results of multiple measurements with typical variation. LEDiL Oy reserves the right to without prior notification make changes and improvements to its products.

LEDiL Oy assumes neither warranty, nor guarantee nor any other liability of any kind for the contents and correctness of the provided data. The provided data has been generated with highest diligence but the provided data may in reality not represent the complete possible variation range of all intrinsic parameters. Therefore, in certain cases a deviation from the provided data could occur.

LEDiL Oy reserves the right to undertake technical changes of its products without further notification which could lead to changes in the provided data. LEDiL Oy assumes no liability of any kind for the possible deviation from any provided data or any other damage resulting from the usage of the provided data.

The user agrees to this disclaimer and user agreement with the download or usage of the provided files.

### **LEDIL Oy**

Joensuunkatu 13 FI-24240 SALO Finland

#### LEDiL Inc.

228 West Page Street Suite D Sycamore IL 60178 USA

# Ledil Optics Technology (Shenzhen) Co., Ltd.

# 405 , Block B Casic Motor Building Shenzhen 518057 P.R.CHINA

# Local sales and technical support

www.ledil.com/ where\_to\_buy

#### **Shipping locations**

Salo, Finland Hong Kong, China

#### **Distribution Partners**

www.ledil.com/ where\_to\_buy

Published: 11/07/2019