
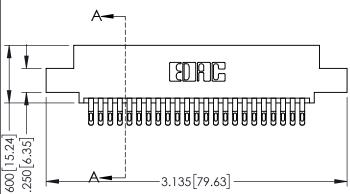
555-Extender Board Bend (Code 500 Contacts)
See Sheet 2 for Contact Code 555, 556, 558, 559, 560 Dimensions



.330[8.38] CARD SLOT 160[4.06] POINT OF CONTACT

1





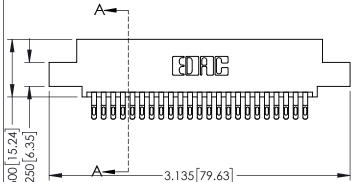
345/395 SERIES CARD EDGE CONNECTOR PART NUMBER: 345-046-555-507

YOUR CONNECTION TO QUALITY & SERVICE

|       | DRAWN: R.STA.MONICA | DATE:MAY.16/2017 |       |
|-------|---------------------|------------------|-------|
|       | CHECKED:            | DATE:            |       |
| J ''' | SCALE: 1:1          | SHEET 1          | OF 2  |
| ED    | DRAWING NUMBER      |                  | ISSUE |
| S     | 345-ENG-MASTER      |                  | 1     |

ACAD REFERENCE NO. 345-ENG-MASTER

**SECTION A-A** 



INSULATOR MATERIAL: THERMOPLASTIC PBT BLACK, UL 94V-0 CONTACT MATERIAL; COPPER TIN ALLOY

CONTACT PLATING: GOLD ON THE MATING AREA, TIN PLATING ON THE CONTACT TAILS, NICKEL UNDERPLATE











**Contact Code 558** 

Contact Code 559

Contact Code 560

INSULATOR MATERIAL: THERMOPLASTIC POLYESTER, UL 94V-0

DAP MATERIAL AVAILABLE UPON REQUEST

CONTACT MATERIAL; COPPER ALLOY CONTACT PLATING: GOLD ON THE MATING AREA, TIN PLATING ON THE CONTACT TAILS, NICKEL UNDERPLATE

345/395 SERIES CARD EDGE CONNECTOR CONTACT CODE 555,556,558,559,560 DIMENSIONS

YOUR CONNECTION TO QUALITY & SERVICE

ACAD REFERENCE NO. 345-ENG-MASTER DATE:MAY.16/2017 DRAWN: R.STA.MONICA 1:1 SHEET 2 OF 2

345-ENG-MASTER