

M. Sigmon

07/26/2012

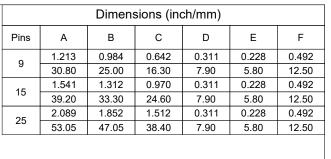
DATE:

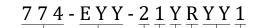
THE PROPERTY OF NorComp AND SHALL NOT BE REPRODUCED, COPIED OR USED AS THE

BASIS FOR THE MANUFACTURE OR SALE OF

APPARATUS WITHOUT WRITTEN PERMISSION.

Description: 0.370" Right Angle / Machined





Position				
E09		_		
E15				
E25				
Gender				
2 = Female				
<b>Termination</b>				
1 = PCB Mou	inting			
Shell Plating				
3 = Nickel				
RoHS Complia	int			
Hardware Opt	ions			_
00 = No Hard	dware			
14 = Standar	d Bracket with 4-40	Screwlock		
24 = Standar	d Bracket with 4-40	Captive Scr	ew	
46 = Boardlo	ock Bracket with 4-40	) Insert		
Plating Option	ıs			
1 = Gold Flas	sh			
$2 = 30\mu'' \text{ Gol}$	d			
•				

UNITS = inch [mm]

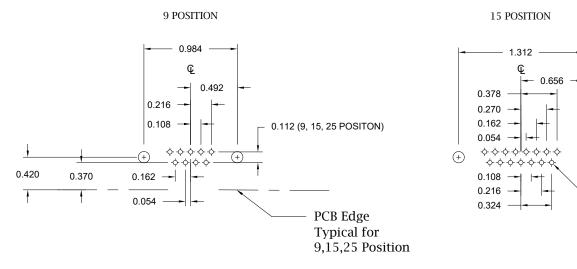
DO NOT SCALE FROM DRAWING

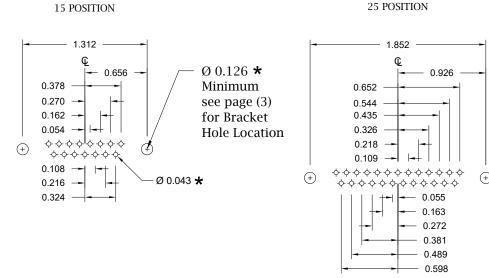


Series

 $3 = 50 \mu'' \text{ Gold}$ 

SCALE:	SHEET	OF		RE
NTS	·	1	4	9
DWG NO.	774-E`	YY-2	1YRYY1	





★ Typical Suggested Size
May Not Be Suitable For All Applications

ROHS COMPLIANT

例

THESE DRAWINGS AND SPECIFICATIONS ARE THE PROPERTY OF NorComp AND SHALL NOT BE REPRODUCED, COPIED OR USED AS THE BASIS FOR THE MANUFACTURE OR SALE OF APPARATUS WITHOUT WRITTEN PERMISSION.

DRAWN:

M. Sigmon

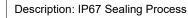
DATE:
07/26/2012

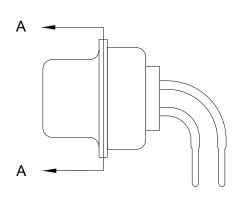
UNITS = inch

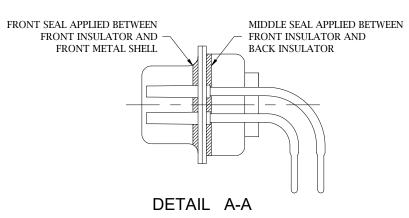
DO NOT SCALE FROM DRAWING

NorComp

)	SCALE: NTS	SHEET 2	OF	4	REV
	DWG NO.	774-FY	Y-2	1YRYY1	







ROHS COMPLIANT

M.

THESE DRAWINGS AND SPECIFICATIONS ARE THE PROPERTY OF NOrComp AND SHALL NOT BE REPRODUCED, COPIED OR USED AS THE BASIS FOR THE MANUFACTURE OR SALE OF APPARATUS WITHOUT WRITTEN PERMISSION.

DRAWN:

M. Sigmon

DATE: 07/26/2012

## DO NOT SCALE FROM DRAWING

NorComp

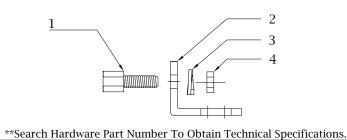
 SCALE:
 SHEET
 OF
 REV

 NTS
 3
 4
 9

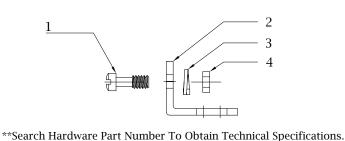
 DWG NO.
 774-EYY-21YRYY1



14 Hardware Option			
	Description	NorComp Part Number	
1	4-40 Screwlock	SFSO4401NR	
2	Bracket	K501CZ	
3	Lock Washer	LW1T	
4	4-40 Nut	N4401N	

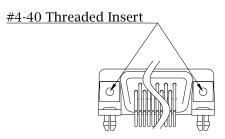


24 Hardware Option			
	Description	NorComp Part Number	
1	4-40 Captive Screw	SSH4401T	
2	Bracket	K501CZ	
3	Lock Washer	LW1T	
4	4-40 Nut	N4401N	

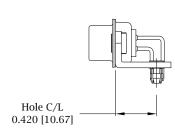


46 Hardware Option

Boardlock Bracket and 4-40 Insert



9-25 Position Connector Boardlock Bracket



Boardlock Brackets Come Assembled On Connector

Recommend max torque for all options  $\Rightarrow$  40 in-oz

ROHS COMPLIANT



DRAWN: M. Sigmon

DATE:

07/26/2012

UNITS = inch [mm]

NTS

DO NOT SCALE FROM DRAWING

SCALE: NorComp DWG NO. SHEET

REV

774-EYY-21YRYY1