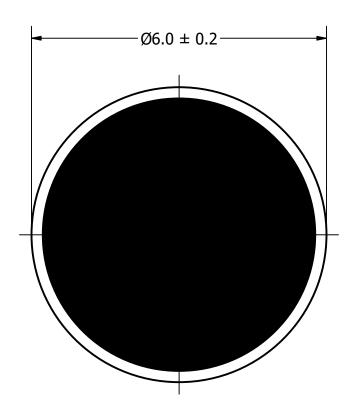


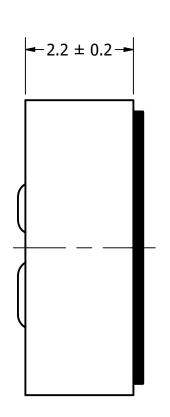
			1		
	Part Number:		DRAWN	8/17/2020	
	MOOG	4002-2	CJ	0/17/2020	
	IYIOU6		CHECKED	8/17/2020	
			P.D.		
	Description:	nser Microphone	APPROVED	8/17/2020	
	Electret Conder		J.S.		

This document contains data proprietary to DB Unlimited. Any use or reproduction, in any form, without prior written permission of DB Unlimited is prohibited. All terms and conditions can be found at www.dbunlimitedco.com

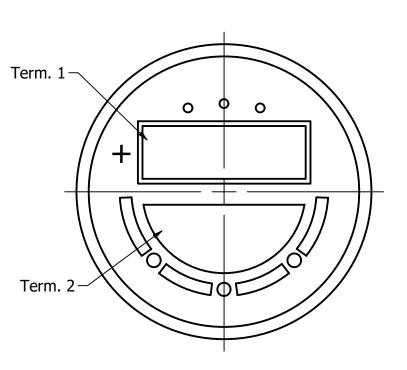
Top View



Side View



Bottom View



Items	Specifications	Conditions					
Directivity	Omnidirectional						
Sensitivity	-40	dB					
Frequency Range	50 ~ 16,000	Hz					
Rated Voltage	2	V	REVISION HISTORY				
Voltage Range	2 ~ 10	V	REV	DESCRIPTION	DATE	APPROVED	
Output Impedance	2,200	Ω		Released from Engineering	10/21/2013	J.S.	
Max. Rated Current	0.5	mA	1	Updated drawing template	8/17/2020	J.S.	
Storage Temperature	-25 ~ +70	°C	NOTES				
Operating Temperature	-20 ~ +60	°C	1) All dimensions are in mm unless otherwise noted				
Signal to Noise Ratio	>60	dB	2) All tolerances are ± 0.5 mm unless otherwise noted				
Mount Type	Flush Mount		3) All parts meet RoHS				
Connection Method	Solder Pads		4) Subject to change or redrawn without notice				

4 <u>A</u> 2