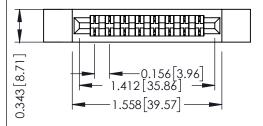
Mounting Option Contact Detail

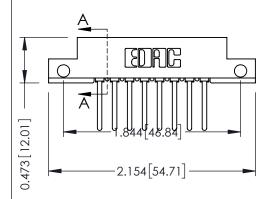
.128 (3.25) Dia. Side Mounting Holes Wire Wrap .046x.014(1.17x0.36) - Tail LG=.495(12.57) .156 [3.96] Contact Spacing x .200 [5.08] Row Spacing

THIS IS A C.A.D. GENERATED DRAWING DO NOT MAKE MANUAL REVISIONS TO MASTER.



ORIGINAL (





See Accompanying Pages for:

- Contact Bend Details
- Mounting Options

SECTION A-A

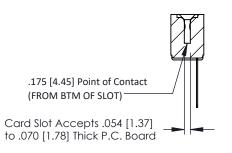
307 ENG MASTER

DATE: AUG. 11/09

SHEET 1 OF 3

ISSUE

DATE:



| 307 / 357 Card Edge Connector Part Number: 357-008-441-112 | | ACAD REFERENCE NO. | |
|---|---|--------------------|-------------|
| | | DRAWN: | J.LEE |
| | | CHECKED | : |
| EDAC INC TORONTO, ONTARIO CANADA YOUR CONNECTION TO QUALITY & SERVICE | THESE DRAWINGS AND SPECIFICATIONS ARE THE PROPERTY OF EDAC INC.,AND SHALL NOT BE REPRODUCED,OR COPIED OR USED AS THE BASIS FOR THE MANUFACTURE OR SALE OF APPARATUS WITHOUT WRITTEN PERMISSION. | SCALE: | NTS |
| | | DRAWING NUMBER | |
| | | 3 | 07 Assembly |



