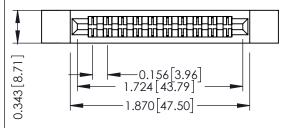
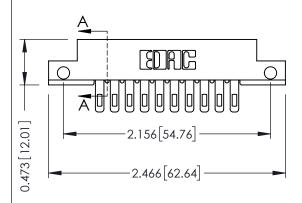
Mounting Option

Contact Detail .128 (3.25) Dia. Side Mounting Holes Wire Hole .087x.013(2.21x0.33) - Tail LG .282(7.16) .156 [3.96] Contact Spacing x .200 [5.08] Row Spacing







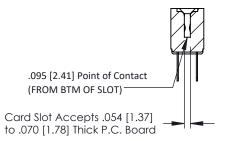
See Accompanying Pages for:

- **Contact Bend Details**
- **Mounting Options**

SECTION A-A

307 ENG MASTER DATE: AUG. 11/09

SHEET 1 OF 3



307 / 357 Card Edge Connector Part Number: 307-020-400-212		ACAD REFERENCE NO.	
		DRAWN:	J.LEE
		CHECKED:	
	THESE DRAWINGS AND SPECIFICATIONS ARE THE PROPERTY OF EDAC INC.,AND SHALL NOT BE REPRODUCED,OR COPIED OR USED AS THE BASIS FOR THE	SCALE:	NTS
		DRAWING	NUMBER
YOUR CONNECTION TO QUALITY & SERVICE	MANUFACTURE OR SALE OF APPARATUS	30	07 Assembly



