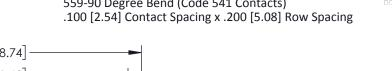
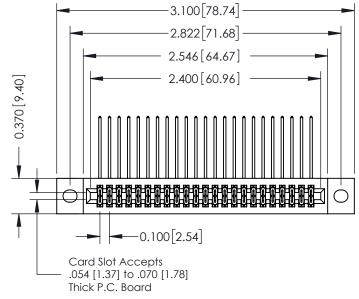
Mounting Option

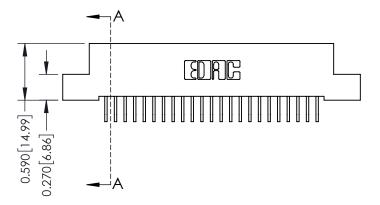
02-.128 (3.25) Wide Mounting Slots

Contact Detail

559-90 Degree Bend (Code 541 Contacts)







Point of Confact 0.240[6.10] 0.410[10.41] SECTION A-A

See Accompanying Pages for:

- **Contact Bend Details**
- **Mounting Options**

| 342 / 392 Card Edge Connector |
|-------------------------------|
| Part Number: 342-046-559-202 |

YOUR CONNECTION TO QUALITY & SERVICE

342 ENG MASTER DATE: OCT. 06/09 J.LEE NTS SHEET 1 OF 3

342 Assembly

THIS IS A C.A.D. GENERATED DRAWING DO NOT MAKE MANUAL REVISIONS TO MASTER. ISSUE NUMBER

ORIGINAL

1



| 342 / 392 Series Card Edge Connector Contact Bend Detail | | ACAD REFERENCE NO. 342 ENG MASTER | | | |
|---|---|-----------------------------------|-------------|----------|----------|
| | | DRAWN: | J.LEE | DATE: OC | T. 06/09 |
| | | CHECKED: | | DATE: | |
| EDAC INC | ARE THE PROPERTY OF EDAC INC.,AND — SHALL NOT BE REPRODUCED,OR COPIED OR USED AS THE BASIS FOR THE MANUFACTURE OR SALE OF APPARATUS | SCALE: | NTS | SHEET : | 2 OF 3 |
| TORONTO, ONTARIO | | DRAWING | NUMBER | | ISSUE |
| YOUR CONNECTION TO QUALITY & SERVICE | | 3 | 42 Assembly | | 1 |

THIS IS A C.A.D. GENERATED DRAWING DO NOT MAKE MANUAL REVISIONS TO MASTER



ISSUE NUMBER

ORIGINAL

1



| 342 / 392 Card Edge Connector Mounting Options | | ACAD REFERENCE NO. 342 ENG MASTER | | | | |
|---|---|-----------------------------------|-------------------------|--------|--|--|
| | | DRAWN: J.LEE | DATE: OCT. 06/09 | | | |
| | | CHECKED: | DATE: | | | |
| EDAC INC | ARE THE PROPERTY OF EDAC INC., AND SHALL NOT BE REPRODUCED, OR COPIED OR USED AS THE BASIS FOR THE MANUFACTURE OR SALE OF APPARATUS | SCALE: NTS | SHEET : | 3 OF 3 | | |
| TORONTO, ONTARIO | | DRAWING NUMBER | • | ISSUE | | |
| YOUR CONNECTION TO QUALITY & SERVICE | | 342 Assembly | | 1 | | |