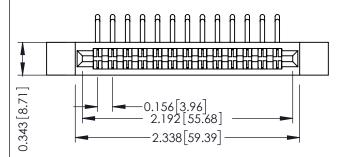
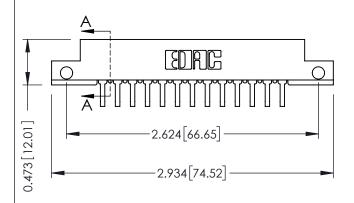
Mounting Option Contact Detail

.128 (3.25) Dia. Side Mounting Holes 90 Degree Bend (Code 422 and 440 Contacts)
.156 [3.96] Contact Spacing x .200 [5.08] Row Spacing

THIS IS A C.A.D. GENERATED DRAWING DO NOT MAKE MANUAL REVISIONS TO MAKE

ORIGINAL

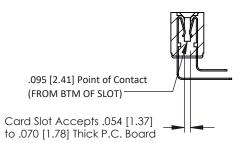




See Accompanying Pages for:

- Contact Bend Details
- Mounting Options

SECTION A-A



307 / 357 Card Edge Connector Part Number: 357-026-459-212		
EDAC INC TORONTO, ONTARIO CANADA YOUR CONNECTION TO QUALITY & SERVICE	THESE DRAWINGS AND SPECIFICATIONS ARE THE PROPERTY OF EDAC INCAND SHALL NOT BE REPRODUCED.OR COPIED OR USED AS THE BASIS FOR THE MANUFACTURE OR SALE OF APPARATUS WITHOUT WRITTEN PERMISSION.	

	ACAD REFERENCE NO	. 307 ENG MASTER
	DRAWN: J.LEE	DATE: AUG. 11/09
	CHECKED:	DATE:
ND ND	SCALE: NTS	SHEET 1 OF 3
PIED	DRAWING NUMBER	ISSUE
US	307 Assembly	1



