

XLamp® CMB1306 LED



PRODUCT DESCRIPTION

The XLamp® CMB family delivers industry-leading lumen density and efficacy in Cree LED's package and LES sizes. Leveraging the latest COB technology platform, the CMB family provides a no-compromise performance upgrade to existing CXA, CXB and CMA product families while retaining mechanical and optical compatibility with them.

XLamp CMB LEDs are optimized for premium indoor lighting applications, including track, spot and downlight, as well as outdoor lighting.

FEATURES

- 6-mm optical source
- Mechanical and optical design consistent with CXA13 and CXB13 LEDs
- EasyWhite® 2-, 3- and 5-step binning
- · Premium Color 2- and 3-step binning
- Standard & Premium Color LEDs available in 70, 80, 90, and 95
 CRI minimum options
- Forward voltage options: 18-V class & 36-V class
- · 85 °C binning and characterization
- Maximum drive current: 1200 mA (18 V), 600 mA (36 V)
- · 115° viewing angle, uniform chromaticity profile
- · Top-side solder connections
- · RoHS and REACH compliant
- UL® recognized component (E349212)



Cree LED / 4001 E. Hwy. 54, Suite 2000 / Durham, NC 27709 USA / +1.919.313.5330 / www.cree-led.com



TABLE OF CONTENTS

Characteristics	3
Operating Limits	4
Flux Characteristics, Order Codes & Bins - Standard LEDs - 18 V	ō
Flux Characteristics, Order Codes & Bins - Standard LEDs, Premium Color - 18 V	
Flux Characteristics, Order Codes & Bins - Standard LEDs - 36 V	7
Flux Characteristics, Order Codes & Bins - Standard LEDs, Premium Color - 36 V	3
Relative Spectral Power Distribution - Standard LEDs	9
Relative Spectral Power Distribution - Standard LEDs, Premium Color	
Electrical Characteristics	2
Relative Luminous Flux	
Typical Spatial Distribution	
EasyWhite® Performance Groups - Chromaticity	
Premium Color Performance Groups - Chromaticity	ó
EasyWhite® Bins Plotted on the 1931 CIE Color Space	7
Premium Color Bins Plotted on the 1931 CIE Color Space	
Bin and Order Code Formats 20	J
Mechanical Dimensions	1
Thermal Design	2
Notes 24 Packaging 25	
Packaging	5



CHARACTERISTICS

Characteristics	Unit	Minimum	Typical	Maximum
Viewing angle (FWHM)	degrees		115	
ESD withstand voltage (JEDEC JS-001-2012)	V		Class 3A	
DC forward current (18 V)	mA			1200*
DC forward current (36 V)	mA			600*
Reverse current	mA			0.1
Forward voltage (18V, 400 mA, 85 °C)	V		16.7	19.5
Forward voltage (36 V, 200 mA, 85 °C)	V		33.3	39

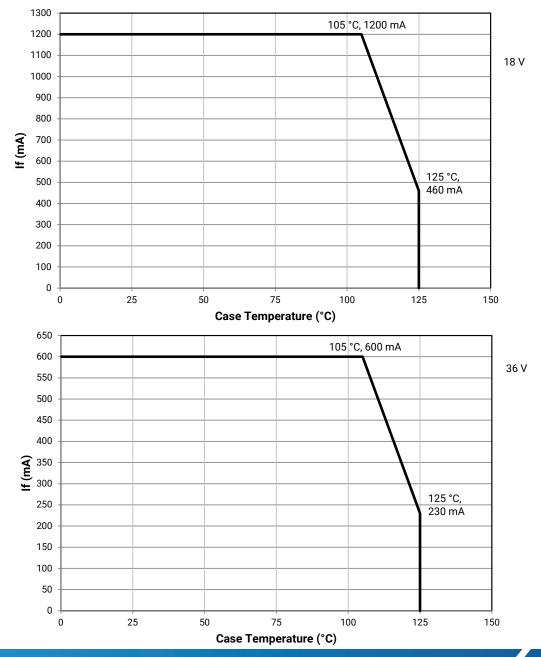
^{*} Refer to the Operating Limits section.



OPERATING LIMITS

The maximum current rating of the CMB1306 LED depends on the case temperature (Tc) when the LED has reached thermal equilibrium under steady-state operation. The graphs shown below assume that the system design employs good thermal management (thermal interface material and heat sink) and may vary when poor thermal management is employed. Either solder pad shown in the Mechanical Dimensions section on page 21 can be used as the Tc measurement point.

Another important factor in good thermal management is the temperature of the Light Emitting Surface (LES). Cree LED recommends a maximum LES temperature of 140 °C to ensure optimal LED lifetime. Please refer to the Thermal Design section on page 22 for more information on LES temperature measurement.





FLUX CHARACTERISTICS, ORDER CODES & BINS - STANDARD LEDS - 18 V ($I_F = 400 \text{ mA}$, $T_J = 85 ^{\circ}\text{C}$)

The following tables provide order codes for XLamp CMB1306 LEDs. For a complete description of the order code nomenclature, please see the Bin and Order Code Formats section (page 20).

Nominal	C	RI	Minimum	Typical Luminous		2-Step		3-Step		5-Step
ССТ	Min.	Тур	Luminous Flux (lm)	Flux (Im)	Group	Order Code	Group	Order Code	Group	Order Code
6500 K	70	73	1073	1130					65E	CMB1306-0000- 000F0B0A65E
0500 K	80	82	975	1027					65E	CMB1306-0000- 000F0H0A65E
	70	73	1070	1127					57E	CMB1306-0000- 000F0B0A57E
5700 K	80	82	974	1025					57E	CMB1306-0000- 000F0H0A57E
	90	92	877	924			57G	CMB1306-0000- 000F0U0A57G		
	70	73	1065	1122					50E	CMB1306-0000- 000F0B0A50E
5000 K	80	82	969	1020			50G	CMB1306-0000- 000F0H0A50G		
	90	92	872	919			50G	CMB1306-0000- 000F0U0A50G		
	70	73	1050	1106					40E	CMB1306-0000- 000F0B0A40E
4000 K	80	82	954	1005	40H	CMB1306-0000- 000F0H0A40H	40G	CMB1306-0000- 000F0H0A40G		
	90	92	825	868	40H	CMB1306-0000- 000F0U0A40H	40G	CMB1306-0000- 000F0U0A40G		
3500 K	80	82	950	1000	35H	CMB1306-0000- 000F0H0A35H	35G	CMB1306-0000- 000F0H0A35G		
3300 K	90	92	822	865	35H	CMB1306-0000- 000F0U0A35H	35G	CMB1306-0000- 000F0U0A35G		
	70	73	1027	1082					30E	CMB1306-0000- 000F0B0A30E
3000 K	80	82	931	980	30H	CMB1306-0000- 000F0H0A30H	30G	CMB1306-0000- 000F0H0A30G		
	90	92	809	852	30H	CMB1306-0000- 000F0U0A30H	30G	CMB1306-0000- 000F0U0A30G		
2700 K	80	82	891	939	27H	CMB1306-0000- 000F0H0A27H	27G	CMB1306-0000- 000F0H0A27G		
2700 K	90	92	781	822	27H	CMB1306-0000- 000F0U0A27H	27G	CMB1306-0000- 000F0U0A27G		
2200 K	80	82	790	832			22G	CMB1306-0000- 000F0H0A22G		

- Cree maintains a tolerance of ±7% on flux and power measurements, ±0.005 on chromaticity (CCx, CCy) measurements and a tolerance of ±2 on CRI measurements. See the Measurements section (page 24).
- For 80 CRI minimum LEDs, CRI R9 minimum is 0 with a ±2 tolerance. For 90 CRI minimum LEDs, CRI R9 typical is 60.



FLUX CHARACTERISTICS, ORDER CODES & BINS - STANDARD LEDS, PREMIUM COLOR - 18 V (I_F = 400 mA, T_J = 85 °C)

Fidelity

Nominal	CF	RI*	Minimum	Typical		2-Step		
CCT	Min.	Тур	Flux (lm)		Group	Order Code		
4000 K	95	98	741	780	40H	CMB1306-0000-000F0Z0A40H		
3500 K	95	98	737	777	35H	CMB1306-0000-000F0Z0A35H		
3000 K	95	98	716	754	30H	CMB1306-0000-000F0Z0A30H		
2700 K	95	98	682	718	27H	CMB1306-0000-000F0Z0A27H		

Specialty

Nominal			Minimum					Typical		2-Step		3-8	tep	
CCT	Min.	Тур	Luminous Flux (lm)	Luminous Flux (lm)	Group	Order Code	Group	Order Code	Group	Order Code				
3100 K	90	92	773	814			31Q	CMB1306-0000- 000F0U0A31Q						
	90	92	761	801					30U	CMB1306-0000- 000F0U0A30U				
3000 K	90	92	793	835			30Q	CMB1306-0000- 000F0U0A30Q						
	95	98	675	711	L7C	CMB1306-0000- 000F0Z0AL7C								

- Cree maintains a tolerance of ±7% on flux and power measurements, ±0.005 on chromaticity (CCx, CCy) measurements and a tolerance of ±2 on CRI measurements. See the Measurements section (page 24).
- For 80 CRI minimum LEDs, CRI R9 minimum is 0 with a ±2 tolerance. For 90 CRI minimum LEDs, CRI R9 typical is 60.



FLUX CHARACTERISTICS, ORDER CODES & BINS - STANDARD LEDS - 36 V ($I_F = 200 \text{ mA}$, $T_J = 85 ^{\circ}\text{C}$)

The following tables provide order codes for XLamp CMB1306 LEDs. For a complete description of the order code nomenclature, please see the Bin and Order Code Formats section (page 20).

Nominal	С	RI	Minimum	Typical		2-Step		3-Step		5-Step
сст	Min.	Тур	Luminous Flux (lm)	Luminous Flux (lm)	Group	Order Code	Group	Order Code	Group	Order Code
6500 K	70	73	1073	1130					65E	CMB1306-0000- 000N0B0A65E
0300 K	80	82	975	1027					65E	CMB1306-0000- 000N0H0A65E
	70	73	1070	1127					57E	CMB1306-0000- 000N0B0A57E
5700 K	80	82	974	1025					57E	CMB1306-0000- 000N0H0A57E
	90	92	877	924			57G	CMB1306-0000- 000N0U0A57G		
	70	73	1065	1122					50E	CMB1306-0000- 000N0B0A50E
5000 K	80	82	969	1020			50G	CMB1306-0000- 000N0H0A50G		
	90	92	872	919			50G	CMB1306-0000- 000N0U0A50G		
	70	73	1050	1106					40E	CMB1306-0000- 000N0B0A40E
4000 K	80	82	954	1005	40H	CMB1306-0000- 000N0H0A40H	40G	CMB1306-0000- 000N0H0A40G		
	90	92	825	868	40H	CMB1306-0000- 000N0U0A40H	40G	CMB1306-0000- 000N0U0A40G		
3500 K	80	82	950	1000	35H	CMB1306-0000- 000N0H0A35H	35G	CMB1306-0000- 000N0H0A35G		
3300 K	90	92	822	865	35H	CMB1306-0000- 000N0U0A35H	35G	CMB1306-0000- 000N0U0A35G		
	70	73	1027	1082					30E	CMB1306-0000- 000N0B0A30E
3000 K	80	82	931	980	30H	CMB1306-0000- 000N0H0A30H	30G	CMB1306-0000- 000N0H0A30G		
	90	92	809	852	30H	CMB1306-0000- 000N0U0A30H	30G	CMB1306-0000- 000N0U0A30G		
2700 K	80	82	891	939	27H	CMB1306-0000- 000N0H0A27H	27G	CMB1306-0000- 000N0H0A27G		
2700 K	90	92	781	822	27H	CMB1306-0000- 000N0U0A27H	27G	CMB1306-0000- 000N0U0A27G		
2200 K	80	82	790	832			22G	CMB1306-0000- 000N0H0A22G		

- Cree maintains a tolerance of ±7% on flux and power measurements, ±0.005 on chromaticity (CCx, CCy) measurements and a tolerance of ±2 on CRI measurements. See the Measurements section (page 24).
- For 80 CRI minimum LEDs, CRI R9 minimum is 0 with a ±2 tolerance. For 90 CRI minimum LEDs, CRI R9 typical is 60.



FLUX CHARACTERISTICS, ORDER CODES & BINS - STANDARD LEDS, PREMIUM COLOR - 36 V (I_F = 200 mA, T_J = 85 °C)

Fidelity

Nominal	CF	RI*	Minimum	Typical		2-Step		
CCT	Min.	Тур	Luminous Flux (lm)		Group	Order Code		
4000 K	95	98	741	780	40H	CMB1306-0000-000N0Z0A40H		
3500 K	95	98	737	777	35H	CMB1306-0000-000N0Z0A35H		
3000 K	95	98	716	754	30H	CMB1306-0000-000N0Z0A30H		
2700 K	95	98	682	718	27H	CMB1306-0000-000N0Z0A27H		

Specialty

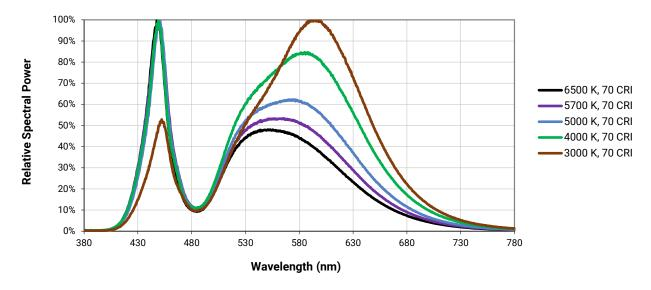
Nominal			Minimum	Minimum Luminous Flux (lm)		Typical		2-Step		3-8	tep	
CCT	Min.	Тур	Luminous Flux (lm)		Group	Order Code	Group	Order Code	Group	Order Code		
3100 K	90	92	773	814			31Q	CMB1306-0000- 000N0U0A31Q				
	90	92	761	801					30U	CMB1306-0000- 000N0U0A30U		
3000 K	90	92	793	835			30Q	CMB1306-0000- 000N0U0A30Q				
	95	98	675	711	L7C	CMB1306-0000- 000N0Z0AL7C						

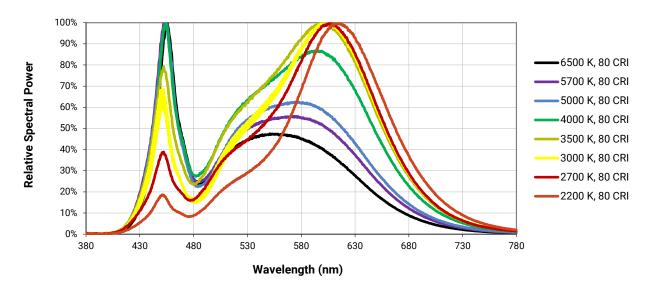
- Cree maintains a tolerance of ±7% on flux and power measurements, ±0.005 on chromaticity (CCx, CCy) measurements and a tolerance of ±2 on CRI measurements. See the Measurements section (page 24).
- For 80 CRI minimum LEDs, CRI R9 minimum is 0 with a ±2 tolerance. For 90 CRI minimum LEDs, CRI R9 typical is 60.



RELATIVE SPECTRAL POWER DISTRIBUTION - STANDARD LEDS

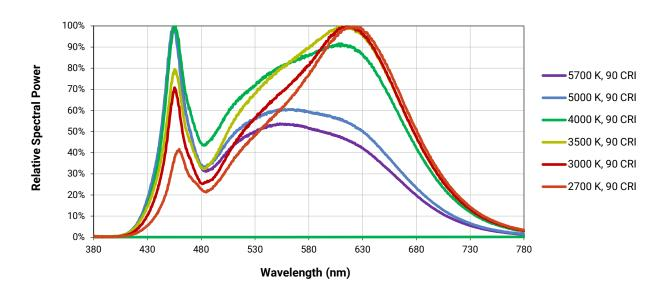
The following graphs are the result of a series of pulsed measurements at 400 mA for the 18-V CMB1306 LED and 200 mA for the 36-V CMB1306 LED and $T_1 = 85 \, ^{\circ}\text{C}$.







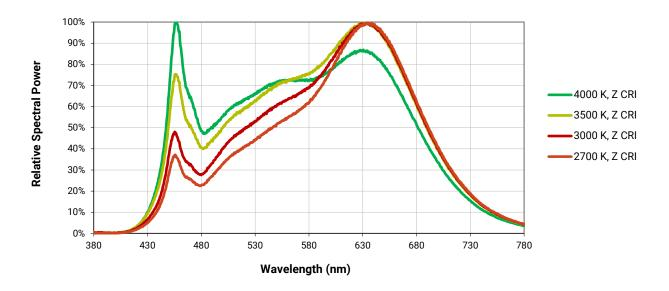
RELATIVE SPECTRAL POWER DISTRIBUTION - STANDARD LEDS (CONTINUED)



RELATIVE SPECTRAL POWER DISTRIBUTION - STANDARD LEDS, PREMIUM COLOR

The following graphs are the result of a series of pulsed measurements at 400 mA for the 18-V CMB1306 LED and 200 mA for the 36-V CMB1306 LED and $T_1 = 85$ °C.

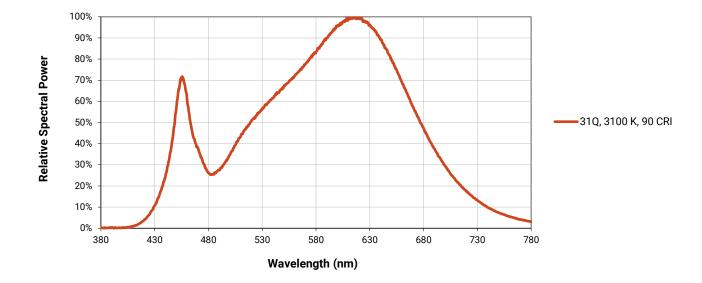
Fidelity

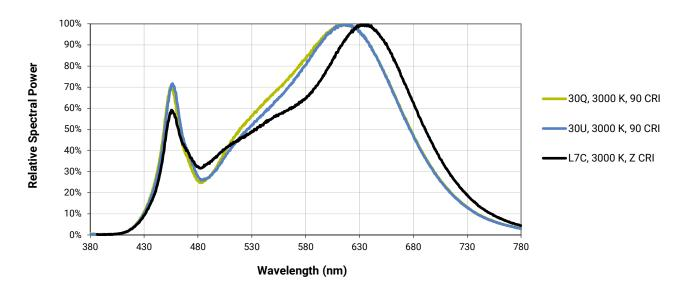




RELATIVE SPECTRAL POWER DISTRIBUTION - STANDARD LEDS, PREMIUM COLOR (CONTINUED)

Specialty

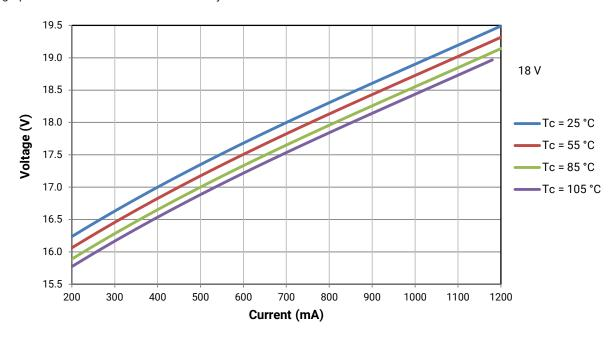


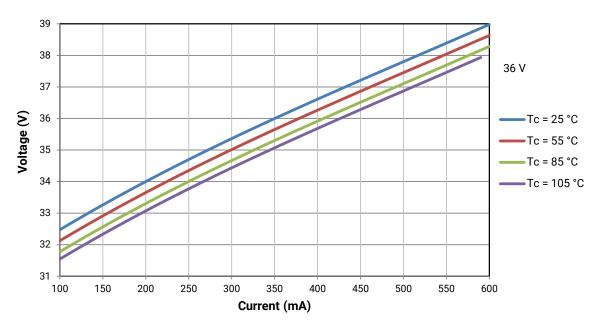




ELECTRICAL CHARACTERISTICS

The following graphs are the result of a series of steady-state measurements.





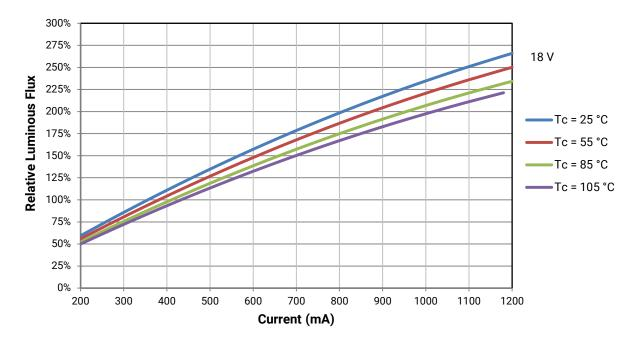


RELATIVE LUMINOUS FLUX

The relative luminous flux values provided below are the ratio of:

- · Measurements of CMB1306 at steady-state operation at the given conditions, divided by
- Flux measured during binning, which is a pulsed measurement at 400 mA at T₁ = 85 °C for the 18-V CMB1306 LED.

Using the 18-V CMB1306 LED as an example, at steady-state operation of Tc = 25 °C, I_F = 800 mA, the relative luminous flux ratio is 200% in the chart below. An 18-V CMB1306 LED that measures 1000 lm during binning will deliver 2000 lm (1000 * 2) at steady-state operation of Tc = 25 °C, I_F = 800 mA.



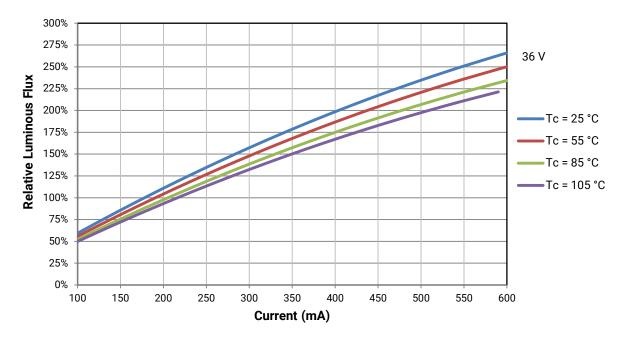


RELATIVE LUMINOUS FLUX - CONTINUED

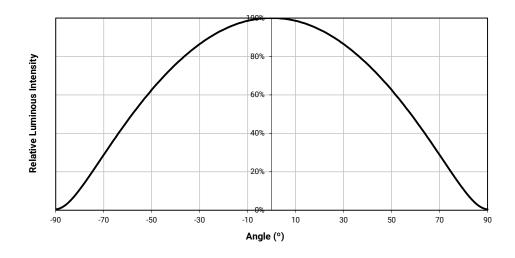
The relative luminous flux values provided below are the ratio of:

- Measurements of CMB1306 at steady-state operation at the given conditions, divided by
- Flux measured during binning, which is a pulsed measurement at 200 mA at T₁ = 85 °C for the 36-V CMB1306 LED.

Using the 36-V CMB1306 LED as an example, at steady-state operation of Tc = 25 °C, I_F = 400 mA, the relative luminous flux ratio is 200% in the chart below. A 36-V CMB1306 LED that measures 1000 lm during binning will deliver 2000 lm (1000*2) at steady-state operation of Tc = 25 °C, I_F = 400 mA.



TYPICAL SPATIAL DISTRIBUTION





EASYWHITE® PERFORMANCE GROUPS - CHROMATICITY (T_J = 85 °C)

XLamp CMB1306 LEDs are tested for chromaticity and placed into one of the regions defined by the following bounding coordinates.

EasyW	/hite Color Ter	nperatures – :	2-Step		
Code	сст	х	у		
		0.3764	0.3711		
40H	4000 K	0.3784	0.3787		
4UH	4000 K	0.3847	0.3826		
		0.3825	0.3748		
		0.4022	0.3858		
35H	3500 K	0.4053	0.3942		
3311	3500 K	0.4125	0.3977		
		0.4091	0.3891		
		0.4287	0.3975		
30H	3000 K	0.4328	0.4064		
3011	3000 K	0.4390	0.4086		
		0.4347	0.3996		
		0.4524	0.4048		
27H	2700 K	0.4574	0.4140		
Z/H	2700 K	0.4633	0.4154		
		0.4581	0.4062		

	EasyWhite Color Temperatures - 3-Step Ellipse										
Bin Code C	Code CCT	Cente	r Point	Major Axis	Minor Axis	Rotation Angle					
Bill Code		х	у	а	b	(°)					
57G	5700 K	0.3287	0.3417	0.00738	0.00360	72.0					
50G	5000 K	0.3447	0.3553	0.00840	0.00312	65.0					
40G	4000 K	0.3818	0.3797	0.00939	0.00402	53.7					
35G	3500 K	0.4073	0.3917	0.00927	0.00414	54.0					
30G	3000 K	0.4338	0.4030	0.00834	0.00408	53.2					
27G	2700 K	0.4577	0.4099	0.00834	0.00420	48.5					
22G	2200 K	0.5066	0.4158	0.00980	0.00480	45.5					

	EasyWhite Color Temperatures - 5-Step Ellipse										
Bin Code	сст	Cente	Center Point		Minor Axis	Rotation Angle					
Bill Code	Bin Code CC1	x	у	а	b	(°)					
65E	6500 K	0.3123	0.3282	0.01110	0.00550	61.0					
57E	5700 K	0.3287	0.3417	0.01230	0.00600	72.0					
50E	5000 K	0.3447	0.3553	0.01400	0.00520	65.0					
40E	4000 K	0.3818	0.3797	0.01565	0.00670	53.7					
30E	3000 K	0.4338	0.4030	0.01390	0.00680	53.2					



PREMIUM COLOR PERFORMANCE GROUPS - CHROMATICITY (T $_{\rm J}$ = 85 °C)

XLamp CMB1306 LEDs are tested for chromaticity and placed into one of the regions defined by the following bounding coordinates.

Fidelity

EasyW	/hite Color Ter	nperatures – 2	2-Step
Code	ССТ	х	у
		0.3764	0.3711
40H	4000 K	0.3784	0.3787
40H	4000 K	0.3847	0.3826
		0.3825	0.3748
0511		0.4022	0.3858
	3500 K	0.4053	0.3942
35H	3500 K	0.4125	0.3977
		0.4091	0.3891
		0.4287	0.3975
2011	2000 1/	0.4328	0.4064
30H	3000 K	0.4390	0.4086
		0.4347	0.3996
		0.4524	0.4048
0711	0700 16	0.4574	0.4140
27H	2700 K	0.4633	0.4154
		0.4581	0.4062

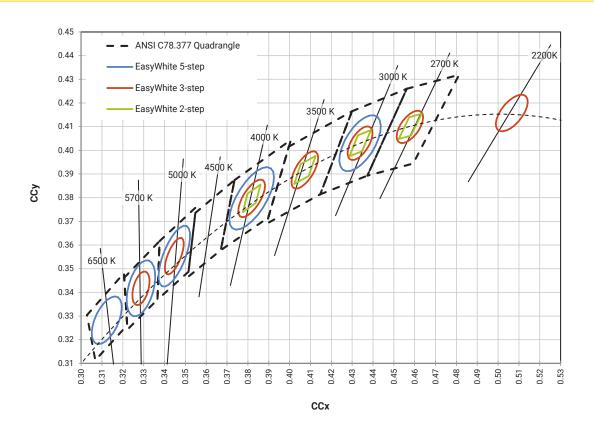
Specialty

EasyWhite Color Temperatures – 2-Step						
Code	ССТ	х	у			
L7C	3000 K	0.4192	0.3754			
		0.4224	0.3823			
		0.4291	0.3847			
		0.4257	0.3777			

EasyWhite Color Temperatures – 3-Step Ellipse								
Bin Code CCT	Center Point		Major Axis	Minor Axis	Rotation Angle			
	CCI	х	у	а	b	(°)		
31Q	3100 K	0.4236	0.3888	0.00848	0.00455	50.3		
30Q	3000 K	0.4305	0.3935	0.00834	0.00408	53.2		
30U	3000 K	0.4274	0.3837	0.00834	0.00408	53.2		



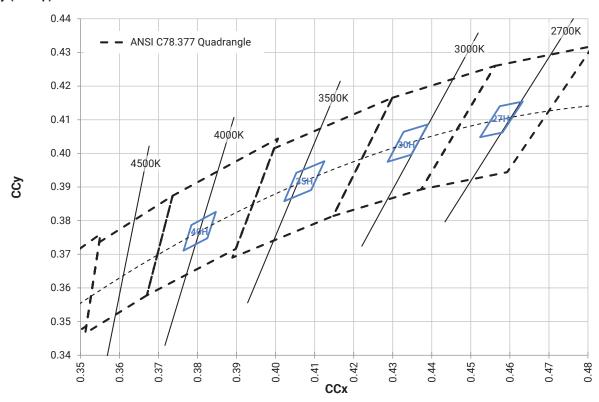
EASYWHITE® BINS PLOTTED ON THE 1931 CIE COLOR SPACE (T_J = 85 °C)





PREMIUM COLOR BINS PLOTTED ON THE 1931 CIE COLOR SPACE (T₁ = 85 °C)

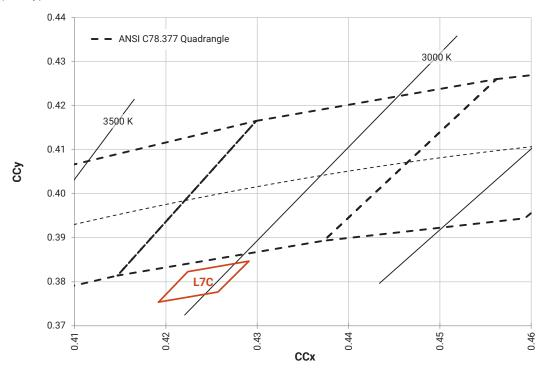
Fidelity (2-step)



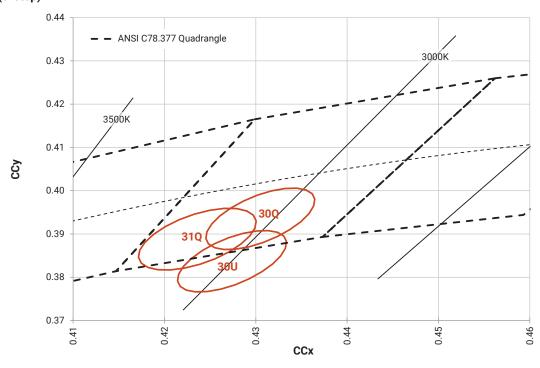


PREMIUM COLOR BINS PLOTTED ON THE 1931 CIE COLOR SPACE (T_J = 85 °C) - CONTINUED

Speciality (2-step)



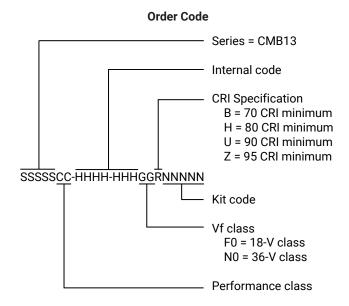
Speciality (3-step)

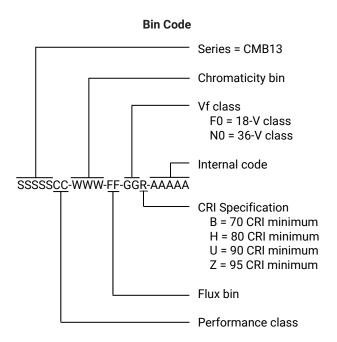




BIN AND ORDER CODE FORMATS

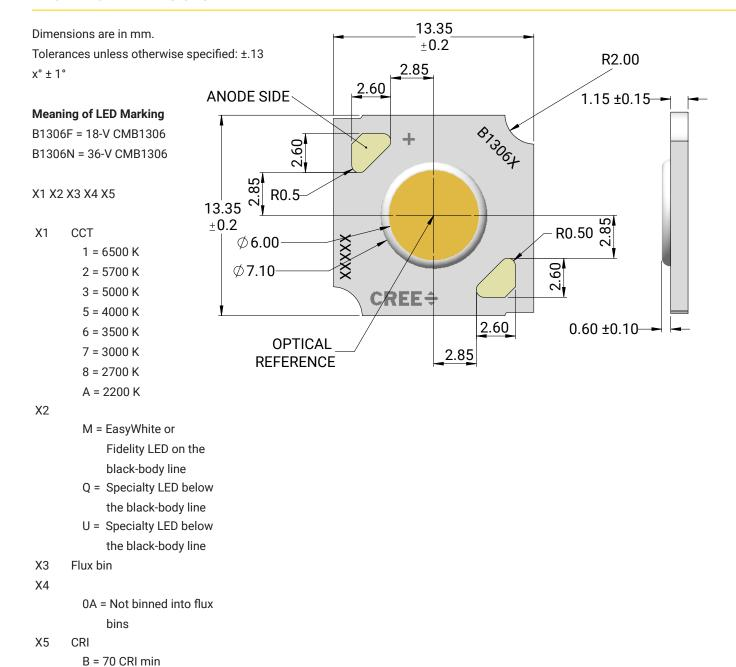
Bin codes and order codes are configured as follows:







MECHANICAL DIMENSIONS



Tc measurement point: either the anode or cathode solder pad

H = 80 CRI min U = 90 CRI minZ = 95 CRI min



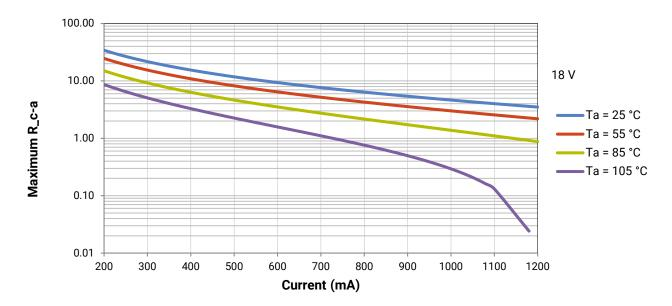
THERMAL DESIGN

The CMB family of LED arrays can include over a hundred different LED die inside one package, and thus over a hundred different junction temperatures (T_j) . Cree LED has intentionally removed junction-temperature-based operating limits and replaced the commonplace maximum T_j calculations with maximum ratings based on forward current (I_F) and case temperature (Tc). No additional calculations are required to ensure that the CMB LED is being operated within its designed limits. LES temperature measurement provides additional verification of good thermal design. Please refer to page 4 for the Operating Limit specifications.

There is no need to calculate for T_J inside the package, as the thermal management design process, specifically from solder point (T_{sp}) to ambient (T_a) , remains identical to any other LED component. For more information on thermal management of XLamp LEDs, please refer to the Thermal Management application note. For CMB soldering recommendations and more information on thermal interface materials (TIM), LES temperature measurement, and connection methods, please refer to the XLamp CM Family LEDs soldering and handling document.

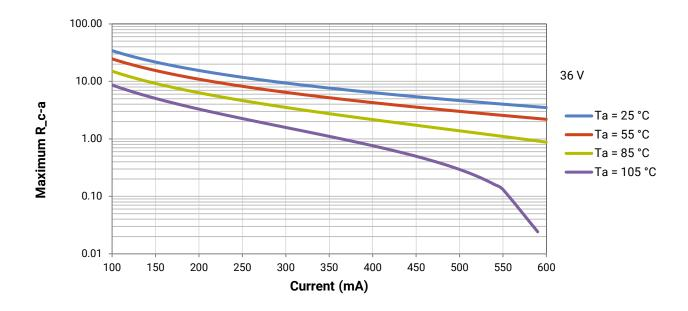
To keep the CMB1306 LED at or below the maximum rated Tc, the case to ambient temperature thermal resistance (R_c-a) must be at or below the maximum R_c-a value shown on the following graphs, depending on the operating environment. The y-axis in each graph is a base 10 logarithmic scale.

As the figure at right shows, the R_c -a value is the sum of the thermal resistance of the TIM (R_t im) plus the thermal resistance of the heat sink (R_t).





THERMAL DESIGN - CONTINUED





NOTES

Measurements

The luminous flux, radiant power, chromaticity, forward voltage and CRI measurements in this document are binning specifications only and solely represent product measurements as of the date of shipment. These measurements will change over time based on a number of factors that are not within Cree LED's control and are not intended or provided as operational specifications for the products. Calculated values are provided for informational purposes only and are not intended or provided as specifications.

Pre-Release Qualification Testing

Please read the LED Reliability Overview for details of the qualification process Cree LED applies to ensure long-term reliability for XLamp LEDs and details of Cree LED's pre-release qualification testing for XLamp LEDs. Cree LED did not perform Room Temperature Operating Life (RTOL) testing on the CMB1306 LED.

Lumen Maintenance

Cree LED now uses standardized IES LM-80-08 and TM-21-11 methods for collecting long-term data and extrapolating LED lumen maintenance. For information on the specific LM-80 data sets available for this LED, refer to the public LM-80 results document.

Please read the Long-Term Lumen Maintenance application note for more details on Cree LED's lumen maintenance testing and forecasting. Please read the Thermal Management application note for details on how thermal design, ambient temperature, and drive current affect the LED junction temperature.

RoHS Compliance

The levels of RoHS restricted materials in this product are below the maximum concentration values (also referred to as the threshold limits) permitted for such substances, or are used in an exempted application, in accordance with EU Directive 2011/65/EC (RoHS2), as implemented January 2, 2013. RoHS Declarations for this product can be obtained from your Cree LED representative or from the Product Ecology section of the Cree LED website.

REACH Compliance

REACH substances of very high concern (SVHCs) information is available for this product. Since the European Chemical Agency (ECHA) has published notice of their intent to frequently revise the SVHC listing for the foreseeable future, please contact a Cree LED representative to insure you get the most up-to-date REACH SVHC Declaration. REACH banned substance information (REACH Article 67) is also available upon request.

UL® Recognized Component

This product meets the requirements to be considered a UL Recognized Component with Level 4 enclosure consideration. The LED package or a portion thereof has been investigated as a fire and electrical enclosure per ANSI/UL 8750.

Vision Advisory

WARNING: Do not look at an exposed lamp in operation. Eye injury can result. For more information about LEDs and eye safety, please refer to the LED Eye Safety application note.

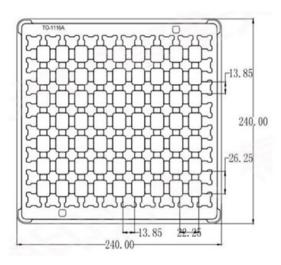


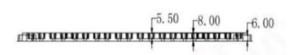
PACKAGING

CMB1306 LEDs are packaged in trays of 80. Five trays are sealed in an anti-static bag and placed inside an inner box, for a total of 400 LEDs per box. Each box contains LEDs from the same performance bin. Eight boxes are packaged in a carton, for a total of 3200 LEDs per carton.

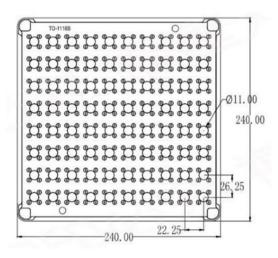
Dimensions are in mm. Tolerance: ± 0.5 mm.

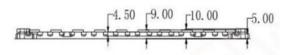
Load Tray





Upper Tray







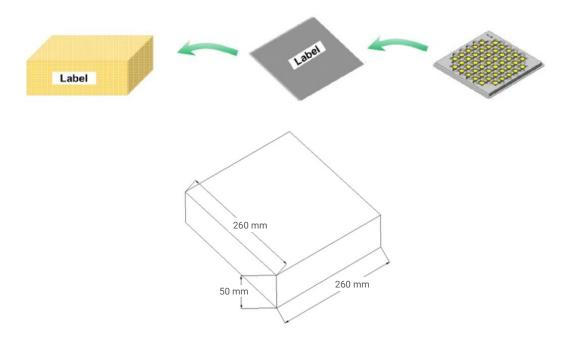
PACKAGING - CONTINUED

CMB1306 LEDs are packaged in trays of 80. Five trays are sealed in an anti-static bag and placed inside an inner box, for a total of 400 LEDs per box. Each box contains LEDs from the same performance bin. Eight boxes are placed inside a carton, for a total of 3,200 LEDs per carton.

Dimensions are in mm.

Tolerance: ± 3 mm

Inner Box



Outer Carton

