

# POWER TRANSFORMER **PC Mount: Dual Primary**

# **F-369XP**

### **Electrical Specifications (@25C)**

1. Maximum Power: 10.0 VA							
2. Primary:	Series:230V@50/60 Hz						
-	Parallel: 115V@50/60Hz						
3. Secondary:	Series: 230.0V CT @ 0.044 Amps						
	Parallel: 115.0V CT @ 0.088 Amps						

#### **Description:**

The F-369XP is part of a wide selection of plug-in types that meet the needs of PC boards and solid state power supply design. This transformer can satisfy power as well as control and instrumentation applications.

#### **Construction:**

Wound on a single channel nylon bobbin. Materials are UL recognized, Class B (130° C) rated.

#### Safety:

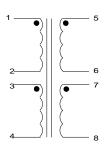
These products are 100% hipot tested with an insulation of 1500V between primary and secondary windings.

# **Dimensions:**

Dimensions:						Units: In inches	
A	В	С	D	Е	F	G	
1.625	2.812	1.437	1.875	.250	1.312	2.375	

Mounting holes: 0.187 in. Pin length: 0.187 in. Pin size: 0.20 x .041 in. Weight: 11.0 oz

## Schematic:



Primary: Series - 1 to 4, Jumper 2 to 3 Parallel - 1 to 4, Jumper 1 to 3 and 2 to 4 Series - 5 to 8, Jumper 6 to 7 Secondary: Parallel - 5 to 8, Jumper 5 to 7 and 6 to 8

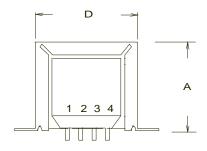
RoHS Compliance: As of manufacturing date February 2016, all standard products meet the requirements of 2015/863/EU, known as the RoHS 3 initiative.

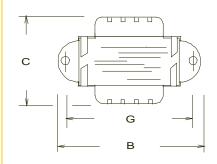
\*Upon printing, this document is considered "uncontrolled". Please contact Triad Magnetics website for the most current version. For soldering and washing information please see http://www.triadmagnetics.com/faq.html

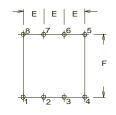
Web: www.TriadMagnetics.com Phone 951-277-0757 Fax 951-277-2757

460 Harley Knox Blvd. Perris, California 92571









Publish Date: May 29, 2019