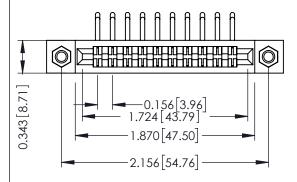
Mounting Option
M3-0.5 Metric Threaded Inserts

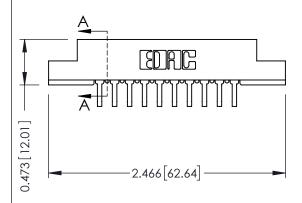
**Contact Detail** 

90 Degree Bend (Code 522 and 540 Contacts) .156 [3.96] Contact Spacing x .200 [5.08] Row Spacing THIS IS A C.A.D. GENERATED DRAWING DO NOT MAKE MANUAL REVISIONS TO MAS

1220F NOWBER

ORIGINAL





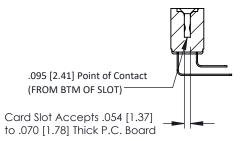
## **See Accompanying Pages for:**

- Contact Bend Details
- Mounting Options

## SECTION A-A

307 ENG MASTER
DATE: AUG. 11/09

SHEET 1 OF 3



307 / 357 Card Edge Connector			ACAD REFERENCE NO.	
Part Number: 357-020-559-207		DRAWN: J.LEE		
		CHECKED:		
		THESE DRAWINGS AND SPECIFICATIONS ARE THE PROPERTY OF EDAC INCAND	SCALE: NTS	
	TORONTO, ONTARIO	SHALL NOT BE REPRODUCED, OR COPIED OR USED AS THE BASIS FOR THE	DRAWING NUMBER	
COUR CONNECTION TO	CANADA Oliality & Service	MANUFACTURE OR SALE OF APPARATUS	307 Assemb	ly



