
PRODUCT OVERVIEW



The X-401[™] is an exciting component in our most advanced series of products.

It is a robust, full-featured, web-enabled, mini Ethernet I/O module with two 3-Amp relays and two optically-isolated digital inputs plus all of the advanced features from our 400-series products.

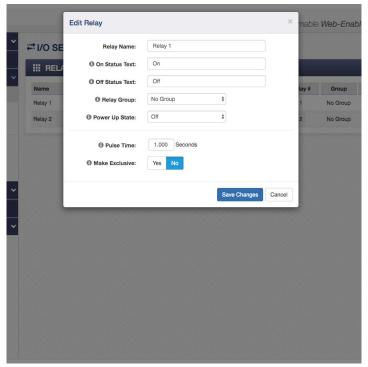
It has non-volatile memory for logging, a real-time clock with support for NTP (time server) synchronization and an advanced scheduler which can be used to turn on/off relays at preset times.

Its web-based user interface means it can be used right out of the box with no programming required.

The X-401[™] has many advanced features including a simple firewall, the ability to initiate a connection to remote servers, BASIC programming, SNMP, email alerts,

peer-to-peer communications, internal monitoring, and more.

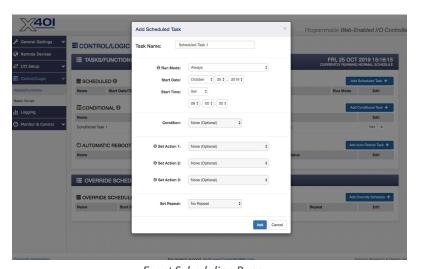
The X-401[™] is ideal for many applications, including security, remote control, street sign controllers, shift bell controllers, and much more.



Relay Options Page

Features:

- · 2 Electro-mechanical relays
- Two optically-isolated digital inputs
- Peer-to-peer communications between 4xx Series modules which provides seamless I/O sharing
- · User Permissions: Admin, Manager, User
- Programmable tasks for scheduled events or conditional logic
- Send email alerts based on user-defined conditions (supports encrypted email servers, such as Gmail)
- Real-Time Clock with NTP server synchronization
- · Automatic daylight savings and leap year adjustment
- Customizable web-based Control Page
- BASIC script support for advanced flexibility
- Configurable logging
- Graphing (logged data)
- HTTPS/TLS encrypted
- Static or DHCP IP address configuration
- Modbus, SNMP, Remote Service, IP Filtering
- No software required
- Removable 14-Terminal connector for easy installation
- Rugged DIN-Rail/wall-mountable enclosure



Event Scheduling Page




Phone: 1-435-750-5999

Dual Relay and Input Module

Two Optically-Isolated Inputs, Two Relays, Programmable tasks for scheduled events

APPLICATIONS & SPECS

Shift Bell Controller



Additional Applications

- √ Traffic Warning Light Controller
- ✓ Electric Door Lock Control
- Timed Control of Electrical Outlets
- √ Vacant Home/Building Monitor
- ✓ Event Counter
- ✓ Extend I/O From a PLC to Another Building
- More...

Mod∈ls:

X-401-I, X-401-E

Power Requirements

- Voltage:
- ° X-401-I: 9-28VDC
- o X-401-E: POE and/or 9-28 VDC
- Current: 233mA Max

Relays

- Number of Relays: 2
- Max Voltage: 28VAC, 24VDC
- Max Current: 3A
- Contact Type: SPDT (Form C)
- Load Type: General Purpose
- Contact Resistance: < 50 milliohms initial
- Contact Material: AgSnO2
- Electrical Life: 100K cycles (Typical)
- Mechanical Life: 10M cycles (Typical)
- Environmental Rating: Over voltage Category II, Pollution Degree 2
- Relay Modes: ON/OFF or Pulsed
- Pulse Timer Duration: 0.1 to 86,400 Seconds (1-day)

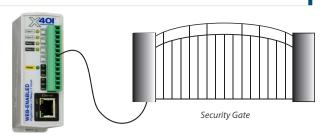
Digital Inputs

- Number of Inputs: 2
- · Type: Optically-Isolated
- Voltage Range: 4-26VDC X-401-I: 4-26VDC
- Current: 950uA @ 4V, 8.5mA @ 26V
- Minimum Hold Time: 20ms
- Input Functions: Monitor State, Control Relays, Control Remote Relays, Scalable Counter, On Timer, Total On Timer, Frequency
- Maximum Count: 24-bit
- Max Count Rate: 200 Hz (Dependent on Configuration)
- Edge Trigger: Rising, Falling or Both

Real-Time Clock

- Manual or NTP(Network Time Protocol) setup
- NTP Sync Period: Once, Daily, Weekly, On Power-up
- · Auto Daylight Savings Adjustment
- Battery (capacitor) Power Backup





Capacitor Power Backup

- Backup Functions: Retain Real-Time Clock, 1 Register, 2 Counters, 2 Relay States
- Backup Duration: 24 hours

Network

Remote Security Gate Control

- Type: 10/100 Base-T Ethernet Port
- Setup: Static or DHCP IP address configuration

Connectors

- Power/Relays/Inputs: 14-Position, 3.81mm, Removable
- Network: 8-pin RJ-45

LED Indicators

- Number of LEDs: 7
- o Power on
- ° Relay coil energized 1-2
- o Digital inputs 1-2
- o Network linked
- Network activity

Physical

- **Operating Temperature:** -40°F to 150°F (-40°C to 65.5°C)
- Size:
- º 1.41in (35.7mm) wide
- º 3.88in (98.5mm) tall
- ° 3.1in (78mm) deep (not including connector)
- Weight: 5 oz (142 grams)
- Enclosure Material: Lexan 940 Polycarbonate Plastic
- Enclosure Flame Rating: UL94 V0

Protocols

 HTTP, HTTPS, SSL, XML, Modbus TCP/IP, SNMP, SMTP, Remote Services

Logging

- Log File Size: 3,072-Kbyte (up to 50,688 logs)
- Storage: Nonvolatile Flash
- Buffer Architecture: Circular Buffer
- Log data can be periodically stored on a computer via FTP or email

Advanced Features

- · Task Builder
- · BASIC interpreter
- · Remote services

Password Settings

• Password Length: 6-18 Characters

Electromagnetic Compliance

- IEC CISPR 22, CISPR 24
- EU EN55024, EN55022
- X-401-I: FCC 47CFR15 (Class B)
- X-401-E: FCC 47CFR15 (Class A)

Product Safety Compliance

IEC 61010-1





