Mounting Option

103-.116 (2.95) I.D. Floating Eyelets

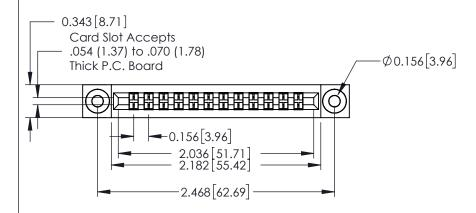
Contact Detail

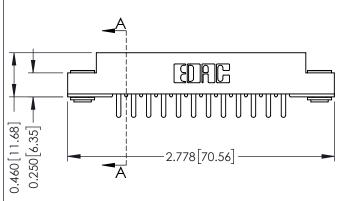
520-P.C. Tail .046x.015(1.17x0.38) - Tail LG.=.213(5.41) .156 [3.96] Contact Spacing with Single Centreline Row

THIS IS A C.A.D. GENERATED DRAWING

1330L NOWDEN

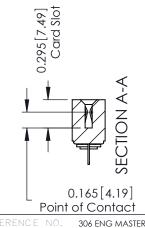
ORIGINAL





See Accompanying Pages for:

- Mounting Options
- Features and Specifications



J.LEE

306 Assembly

NTS

DATE: SEPT. 14/09

SHEET 1 OF 2

306 / 316 / 356 Card Edge Connector Part Number: 306-012-520-103			AC A
			DRA
			СН
	EDAC INC	THESE DRAWINGS AND SPECIFICATIONS ARE THE PROPERTY OF EDAC INCAND	SCA
	ORONTO, ONTARIO CANADA	SHALL NOT BE REPRODUCED, OR COPIED OR USED AS THE BASIS FOR THE	DRA
YOUR CONNECTION TO QU	0711771071	MANUFACTURE OR SALE OF APPARATUS WITHOUT WRITTEN PERMISSION.	

